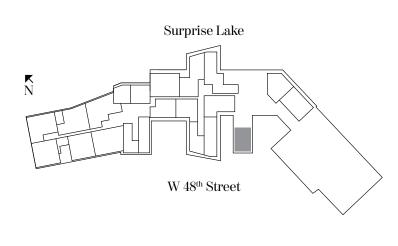


RESIDENCE TYPE A1

1 Bedrooms | 1.5 Bathrooms

Residence 408 Ceiling height (Maste Ceiling height (All O	,	10'-3" 9'-3"	(3.12m) (2.81m)
Living Area:	1,351 sq. ft	(126 sq.)	m)
Terrace:	522 sq. ft	(48 sq.)	
Total Area:	1,873 sq. ft	(174 sq.)	

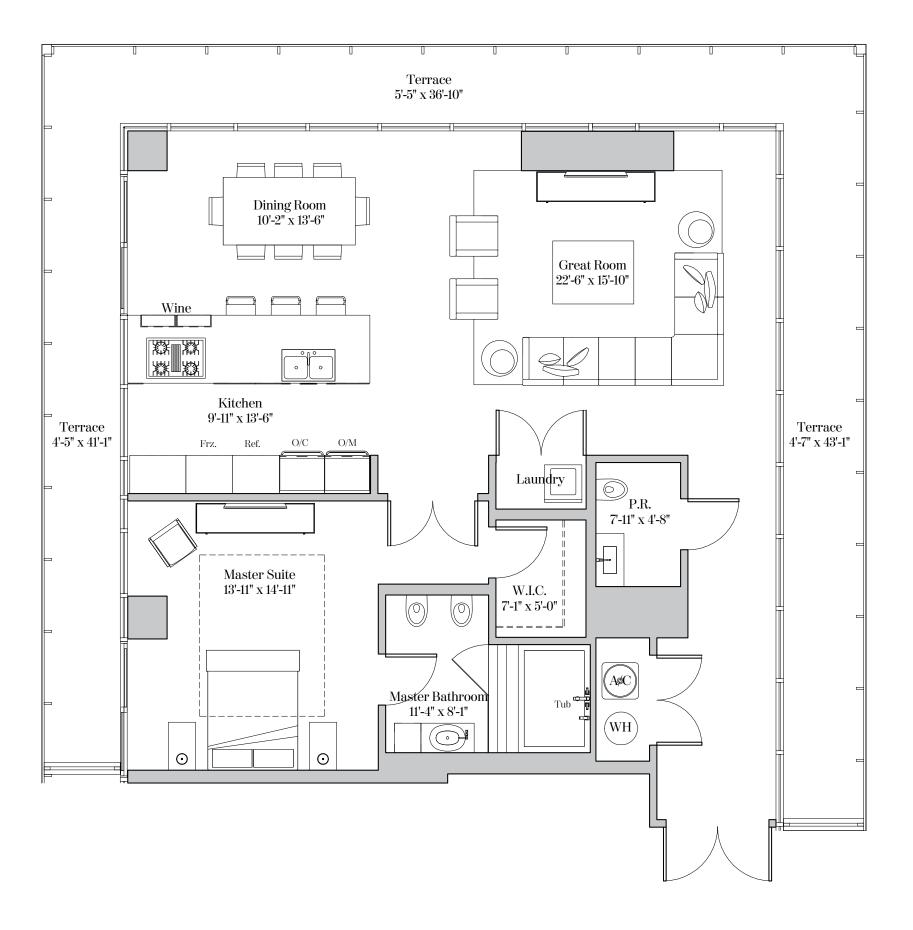


10'

3/16" = 1'-0"

15'

20'

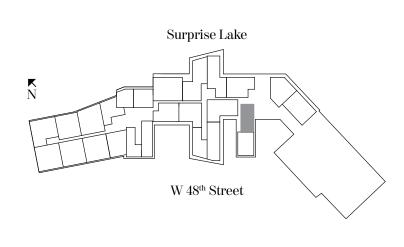


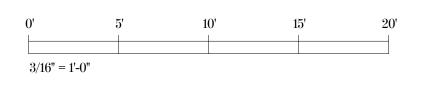


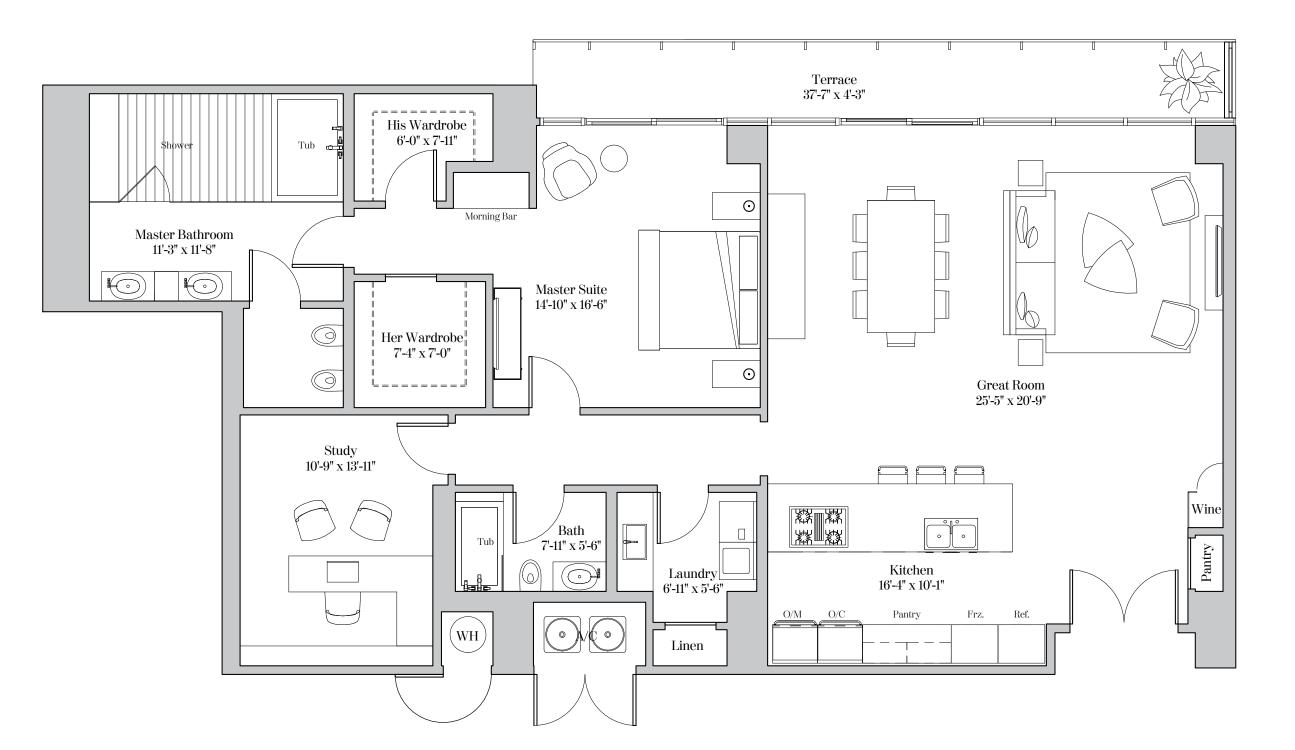
RESIDENCE TYPE A2

1 Bedrooms | 2 Bathrooms | Study

Residence 209	Ceiling height.	12'-2" (3.71m)
Residence 200	coming neight.	
Living Area:	1,749 sq. ft	(162 sq. m)
 	109	
Terrace:	163 sq. ft	(15 sq.m)
Total Area:	1,912 sq. ft	(178 sq.m)
Iotal Alea.	1,912 Sq. It	(170 sq. iii)









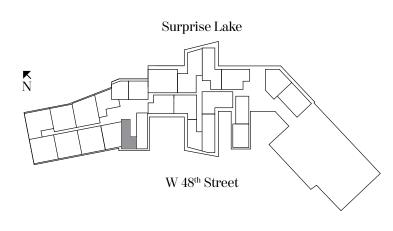
RESIDENCE TYPE A3

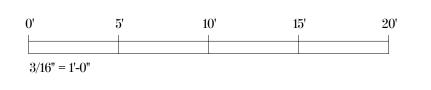
1 Bedrooms | 1.5 Bathrooms

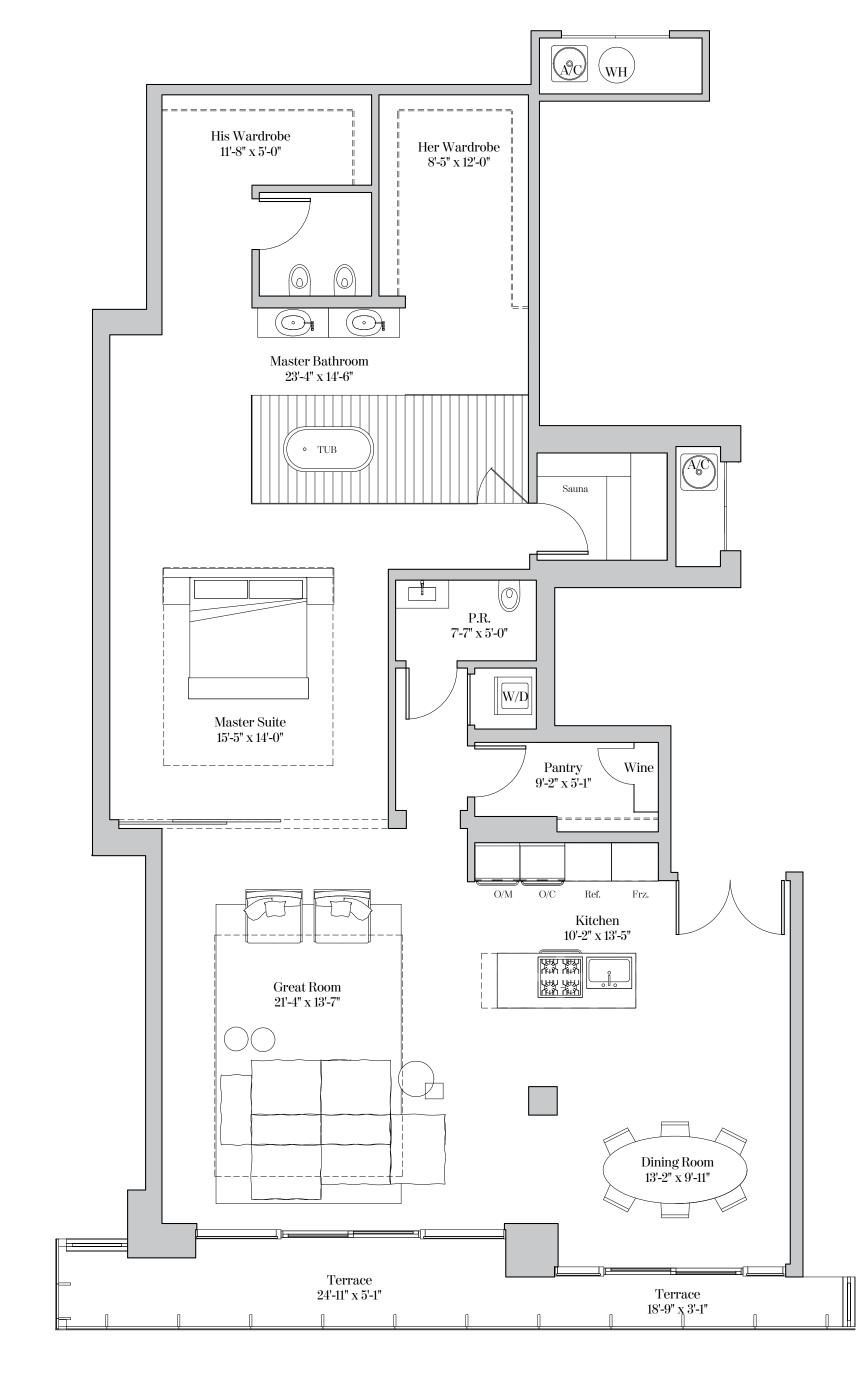
Residence 216 & 316

Ceiling height (Master & Great Rm):	10'-2"	(3.10m)
Ceiling height (All Other Areas):	9'-2"	(2.79m)

Living Area:	1,969 sq. ft	(183 sq.m)
Terrace:	151 sq. ft	(14 sq.m)
Total Area:	2,120 sq. ft	(197 sq.m)





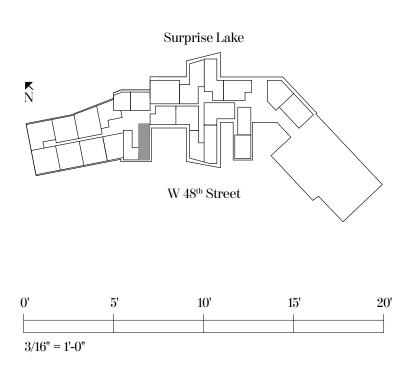


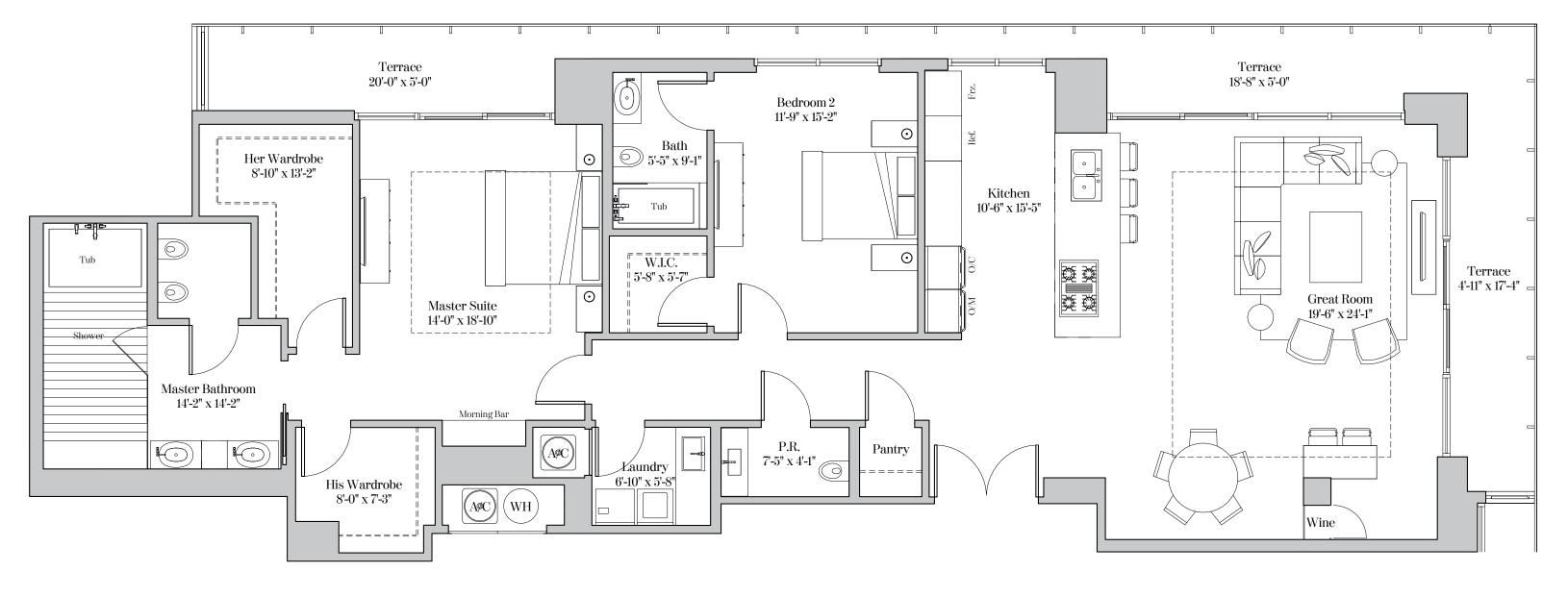


RESIDENCE TYPE B1 2 Bedrooms | 2.5 Bathrooms

Residence 215 & 315

Ceiling height (Master Ceiling height (All Ot		10'-2" 9'-2"	(3.10m) (2.79m)
Residence 415 & LPF Ceiling height (Master Ceiling height (All Ot	r & Great Rm):	9'-6" 8'-8"	(2.90m) (2.64m)
Living Area: Terrace: Total Area:	1,934 sq. ft 375 sq. ft 2,309 sq. ft	(180 sq. 1 (35 sq. 1 (214 sq. 1	m) m)





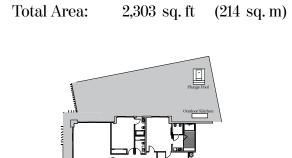


RESIDENCE TYPE B2 2 Bedrooms | 2.5 Bathrooms

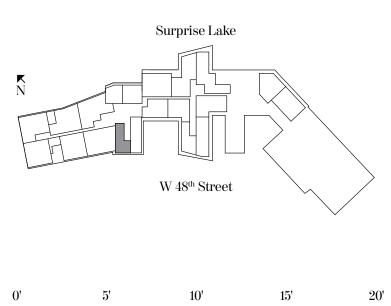
Residence 416 & LPH16		
Ceiling height (Master & Great Rm):	9'-6"	(2.90m)
Ceiling height (All Other Areas):	8'-8"	(2.64m)

Residence 416

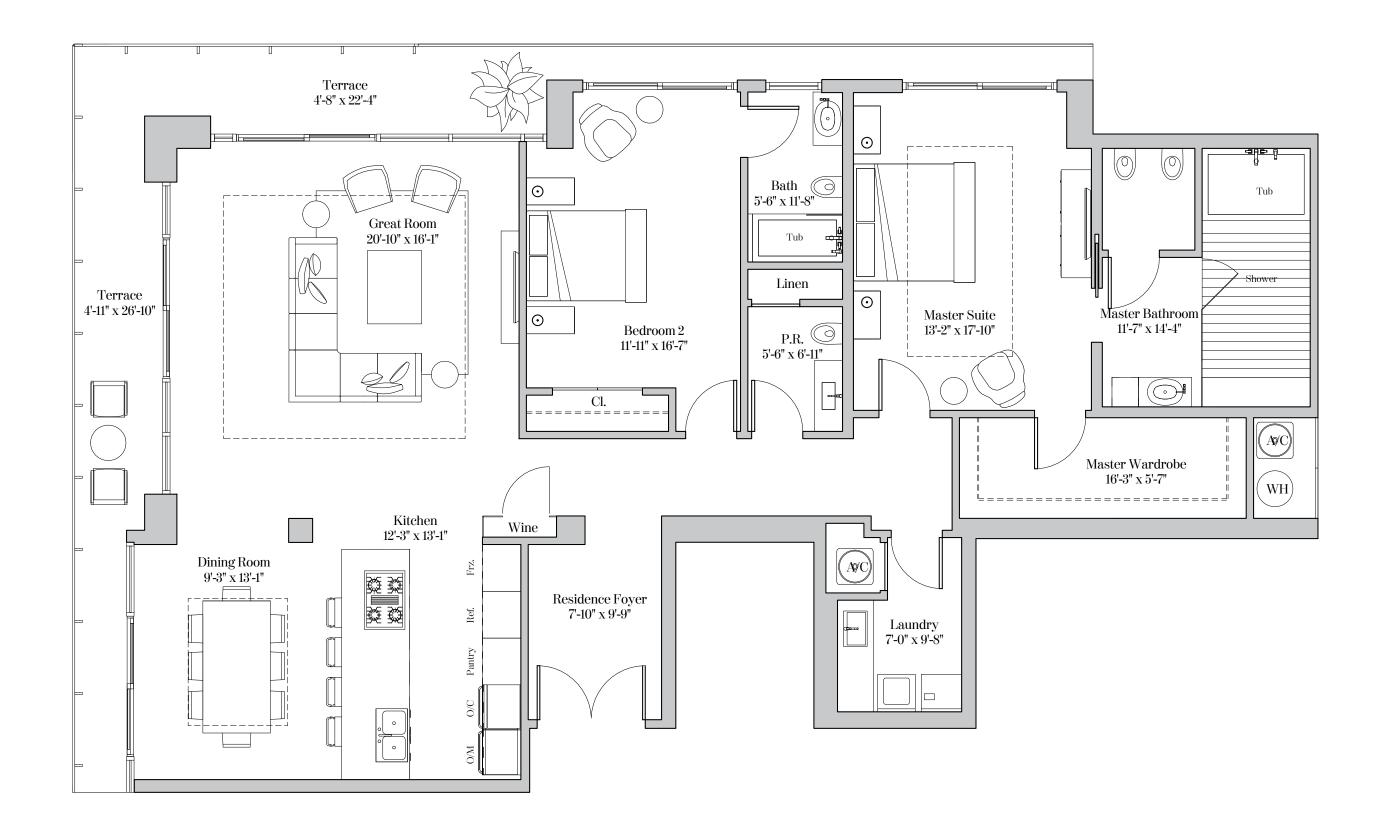
Living Area:	2,020 sq. ft	(187 sq.m)
Terrace:	1,670 sq. ft	(155 sq.m)
Total Area:	3,690 sq. ft	(343 sq.m)
Residence LP	H16	
Living Area:	2,020 sq. ft	(187 sq.m)
Terrace:	283 sq. ft	(26 sq.m)













RESIDENCE TYPE B3

2 Bedrooms | 2.5 Bathrooms

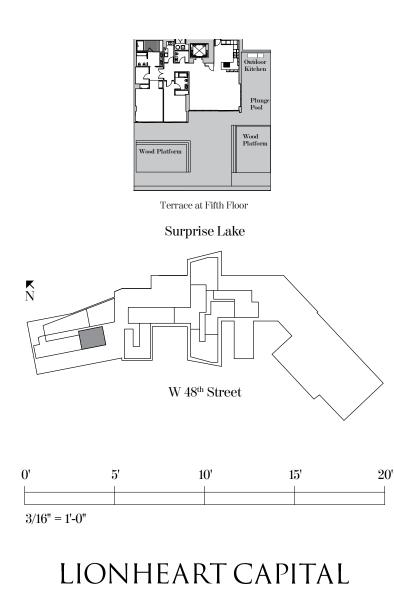
Residence 517 & LPH17

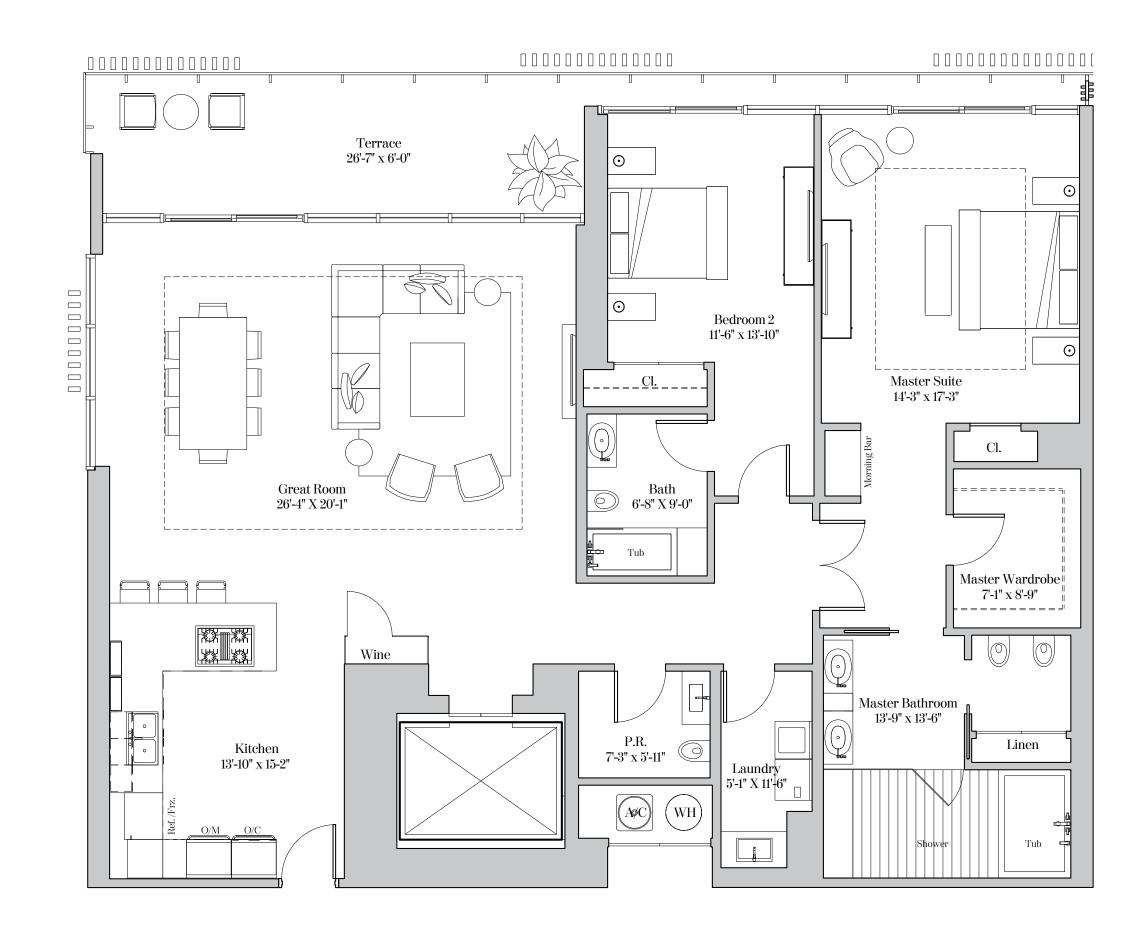
Ceiling height (Master & Great Rm):	10'-5"	(3.18m)
Ceiling height (All Other Areas):	9'-2"	(2.79m)
Residence 617 & 717		
Ceiling height (Master & Great Rm):	10'-4"	(3.15m)
Ceiling height (All Other Areas):	9'-2"	(2.79m)

Residence 517

Living Area:	2,040 sq. ft	(190 sq.m)
Terrace:	2,352 sq. ft	(219 sq.m)
Total Area:	4,392 sq. ft	(408 sq.m)
Residence 617,	717 & LPH17	
Living Area:	2,040 sq. ft	(190 sq.m)
Terrace:	212 sq. ft	(20 sq.m)

Living Area:	2,040 sq. ft	(190 sq.m)
Terrace:	212 sq. ft	(20 sq.m)
Total Area:	2,252 sq. ft	(209 sq.m)







2 Bedrooms | 2.5 Bathrooms

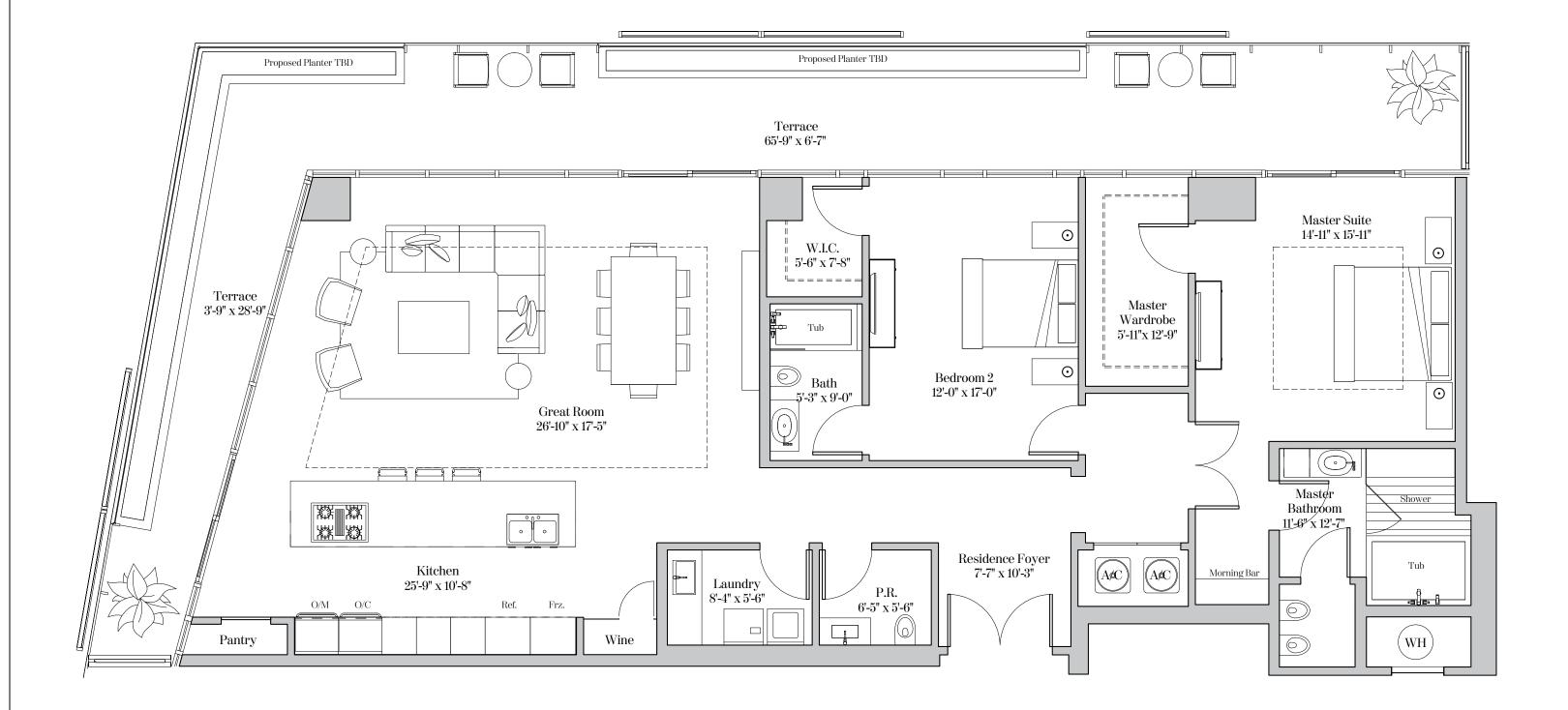
Residence 212	Ceiling height:	12'-2"	(3.70m)
Residence 312	Ceiling height:	12'-2"	(3.70m)

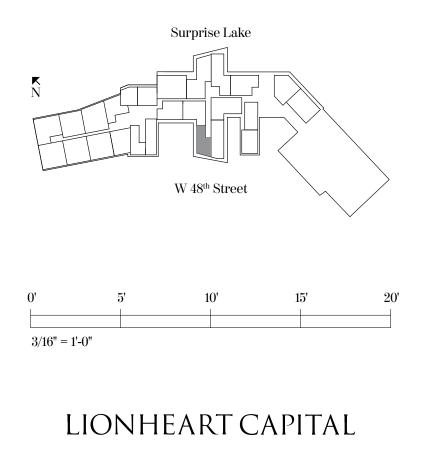
Residence 412

Ceiling height (Master & Great Rm):	10'-0"	(3.05m)
Ceiling height (All Other Areas):	9'-0"	(2.74m)
Dotted lines depict the increased ceiling height on 4th floo	or only.	

Residence 212, 312 & 412

Living Area:	2,085 sq. ft	(194 sq.m)
Terrace:	427 sq. ft	(40 sq.m)
Total Area:	2,512 sq. ft	(234 sq.m)



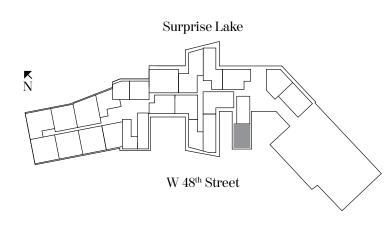


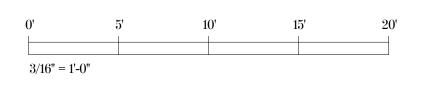


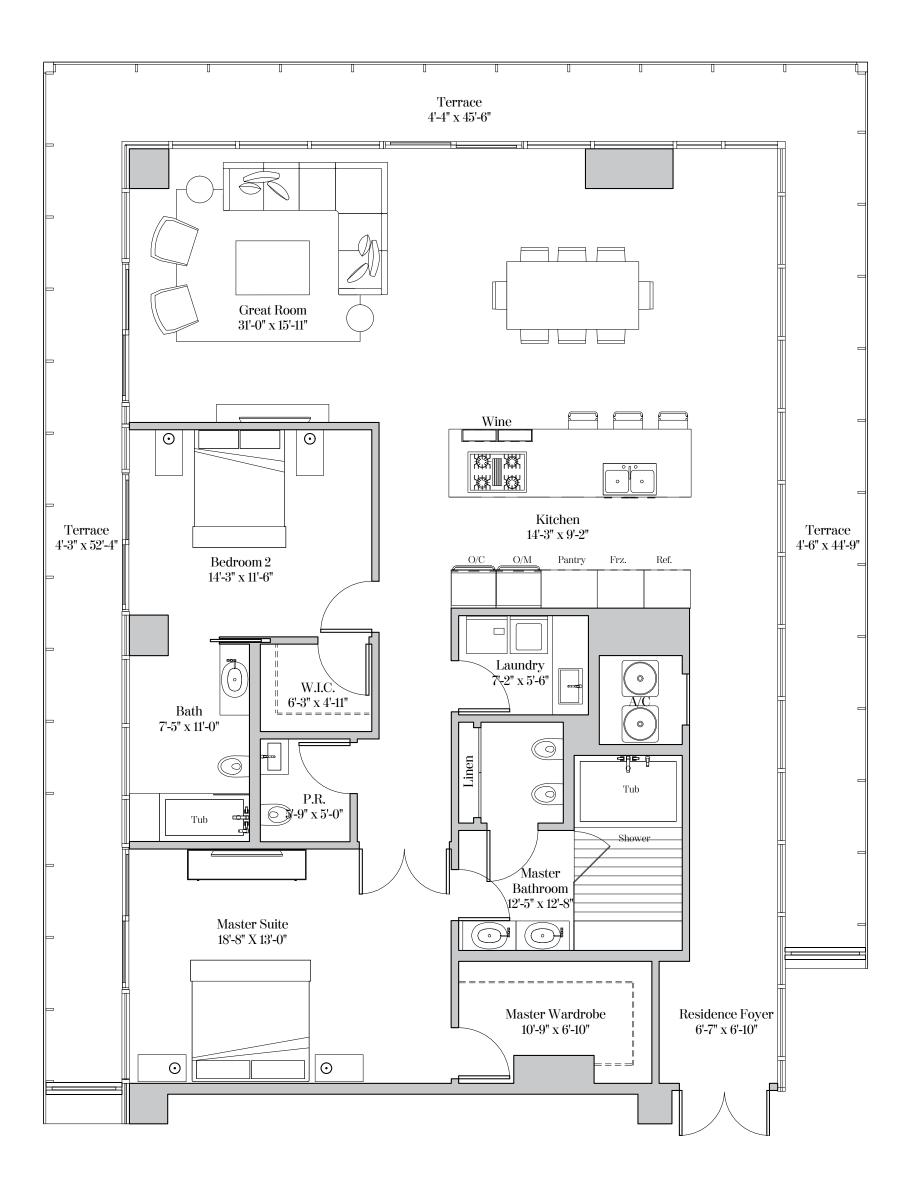
RESIDENCE TYPE B5

2 Bedrooms | 2.5 Bathrooms

Residence 208	Ceiling height:		(3.68m)
Residence 308	Ceiling height:		(3.71m)
Living Area: Terrace: Total Area:	1,879 sq. ft 640 sq. ft 2,519 sq. ft	(59 sq. 1	n)







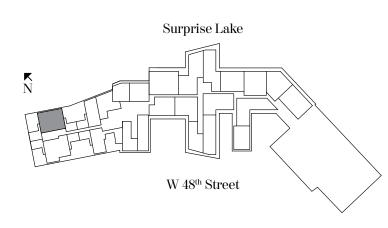


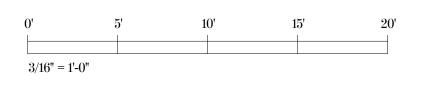
2 Bedrooms | 2.5 Bathrooms

Residence 322

Ceiling height (Great Room):	16'-0"	(4.88m)
Ceiling height (All Other Areas):	8'-0"	(2.44m)
Ceiling/Soffit height ([]):	7'-6"	(2.29m)

Living Area:	2,284 sq. ft	(212 sq.m)
Terrace:	323 sq. ft	(30 sq.m)
Total Area:	2,607 sq. ft	(242 sq.m)









RESIDENCE TYPE B7

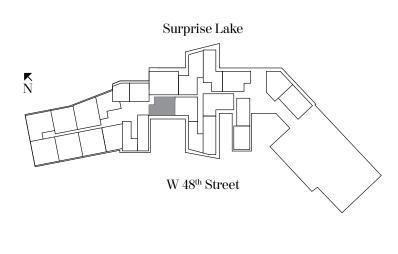
2 Bedrooms | 2.5 Bathrooms

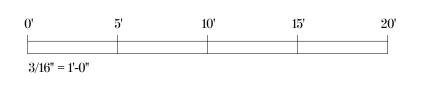
Residence 214	Ceiling height:	12'-2"	(3.71m)
Residence 314	Ceiling height:	12'-2"	(3.71m)

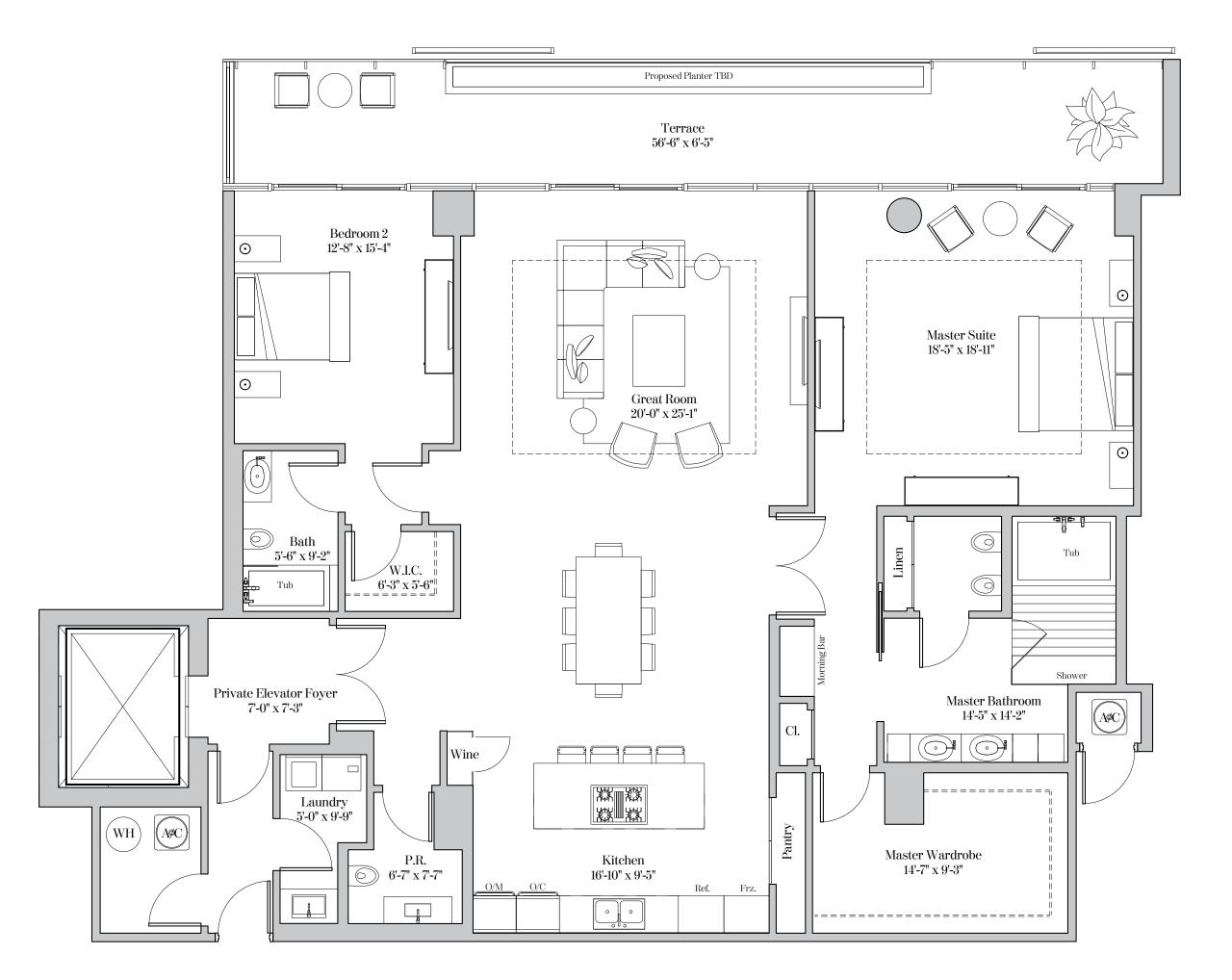
Residence 414

Ceiling height (Master & Great Rm):10'-0"(3.05m)Ceiling height (All Other Areas):9'-0"(2.74m)Dotted lines depict the increased ceiling height on 4th floor only.9'-0"(3.05m)

Living Area:	2,351 sq. ft	(218 sq.m)
Terrace:	259 sq. ft	(24 sq.m)
Total Area:	2,610 sq. ft	(242 sq.m)









RESIDENCE TYPE C1

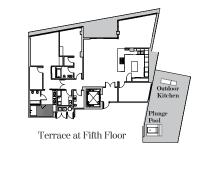
2 Bedrooms | 2.5 Bathrooms | Study

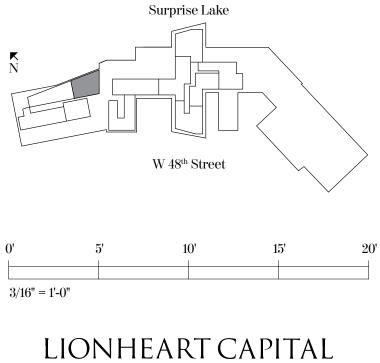
Residence 524, 624 & 724		
Ceiling height (Master, Great Rm & Dining Rm):	10'-0"	(3.05m)
Ceiling height (All Other Areas):	9'-1"	(2.77m)
Residence LPH24		

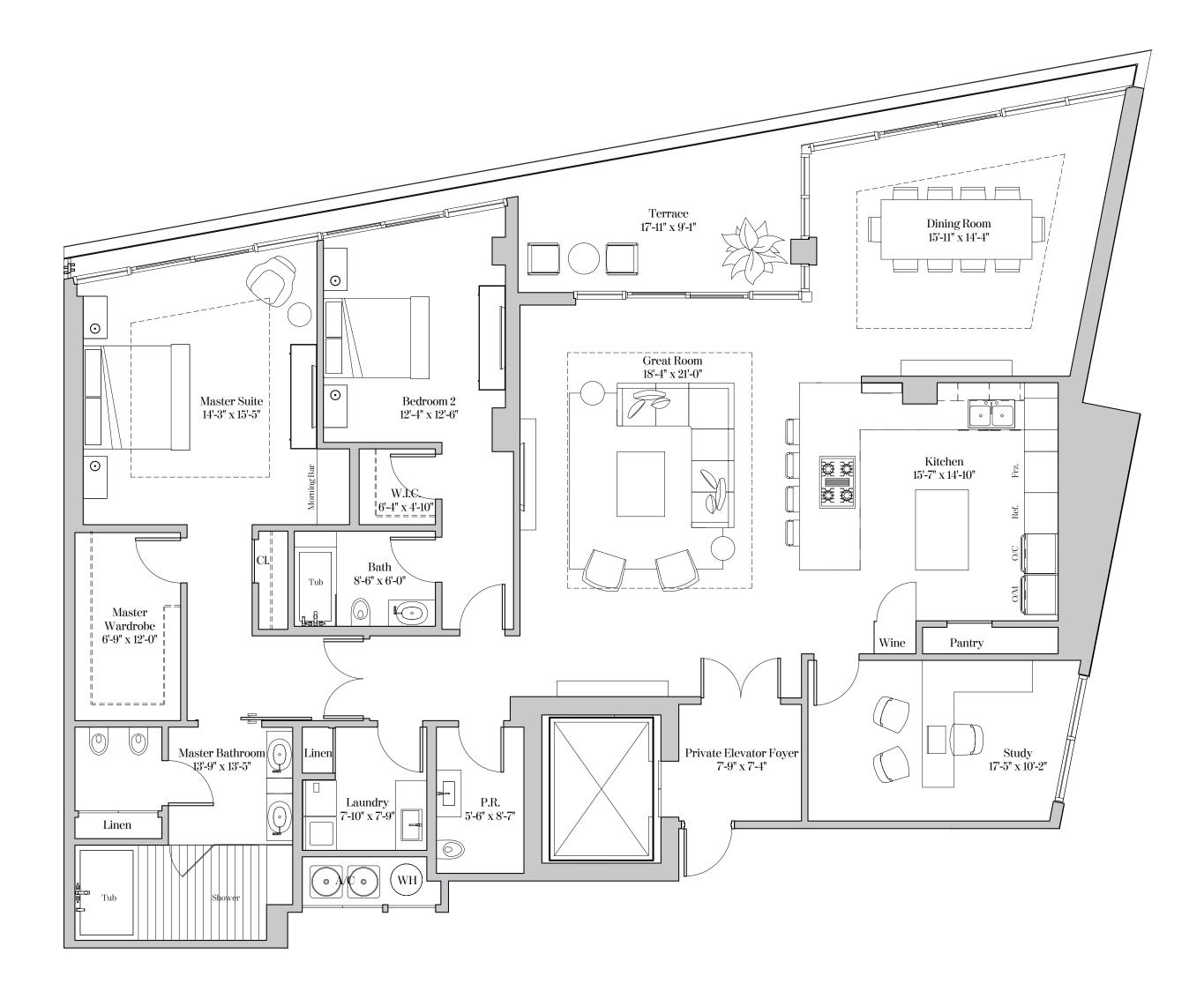
Residence Li 1124		
Ceiling height (Master, Great Rm & Dining Rm):	10'-0"	(3.05m)
Ceiling height (All Other Areas):	9'-0"	(2.74m)

Residence 524

Living Area:	2,537 sq. ft	(236 sq.m)
Terrace:	716 sq. ft	(67 sq.m)
Total Area:	3,253 sq. ft	(302 sq.m)
Residence 624	, 7 24 & LPH24	
Living Area:	2,537 sq. ft	(236 sq.m)
Terrace:	270 sq. ft	(25 sq.m)
Total Area:	2,807 sq. ft	(261 sq.m)









RESIDENCE TYPE C2

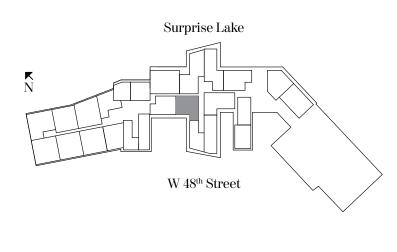
2 Bedrooms 2	2.5 Bathrooms	Media Room
----------------	---------------	------------

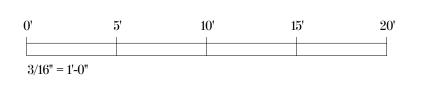
Residence 213	Ceiling height:	12'-0"	(3.66m)
Residence 313	Ceiling height:	12'-0"	(3.66m)

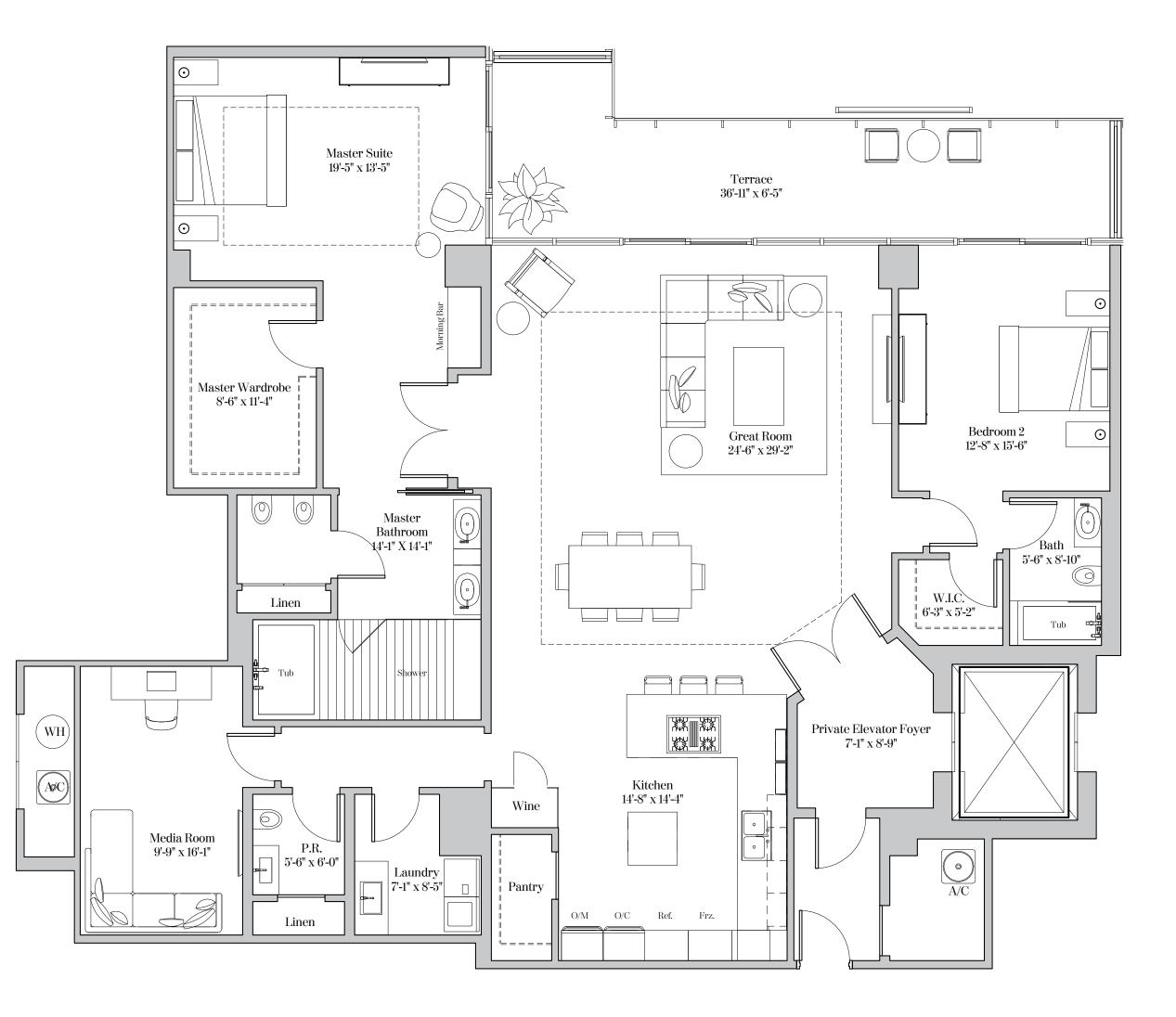
Residence 413

Ceiling height (Master & Great Rm):10'-0"(3.05m)Ceiling height (All Other Areas):9'-0"(2.74m)Dotted lines depict the increased ceiling height on 4th floor only.9'-0"(3.05m)

Living Area:	2,627 sq. ft	(244 sq.m)
Terrace:	234 sq. ft	(22 sq.m)
Total Area:	2,861 sq. ft	(265 sq.m)





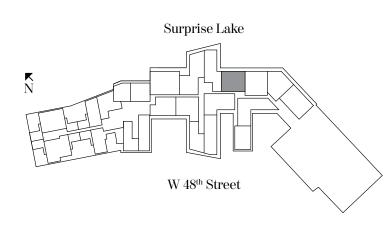


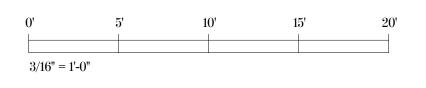


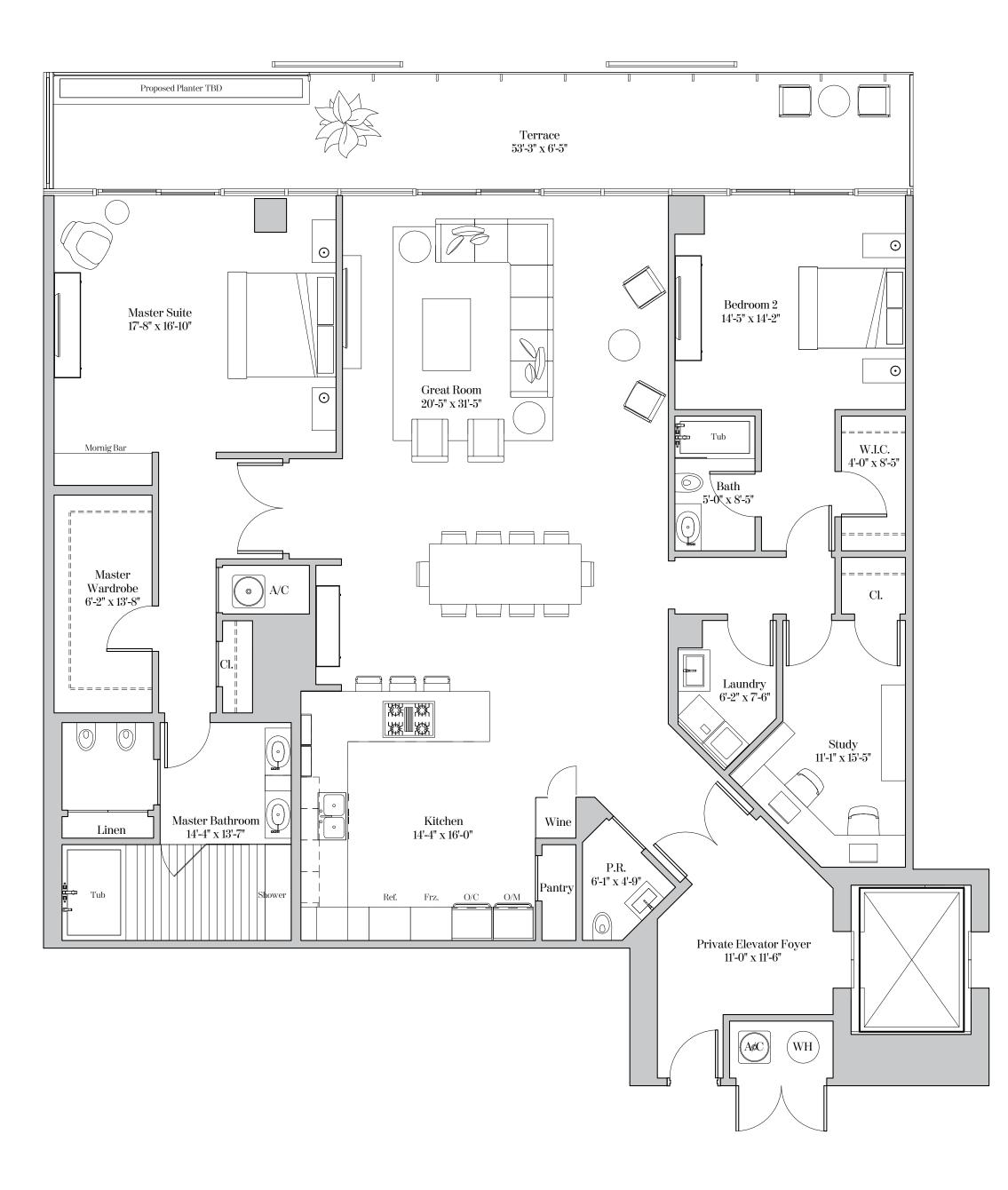
RESIDENCE TYPE C3

2 Bedrooms | 2.5 Bathrooms | Study

Residence 303	Ceiling height:	12'-2" (3.71m)
Living Area:	2,647 sq. ft	246 sq.m)
Terrace:	285 sq. ft	(26 sq.m)
Total Area:	2,932 sq. ft	(272 sq.m)







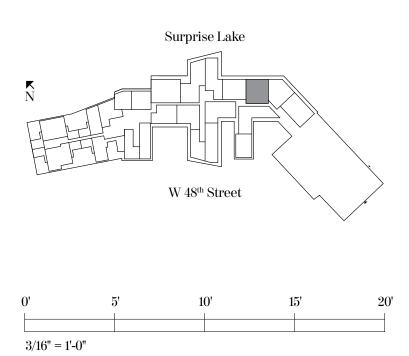


RESIDENCE TYPE C4 2 Bedrooms | 2.5 Bathrooms | Study

Residence 304

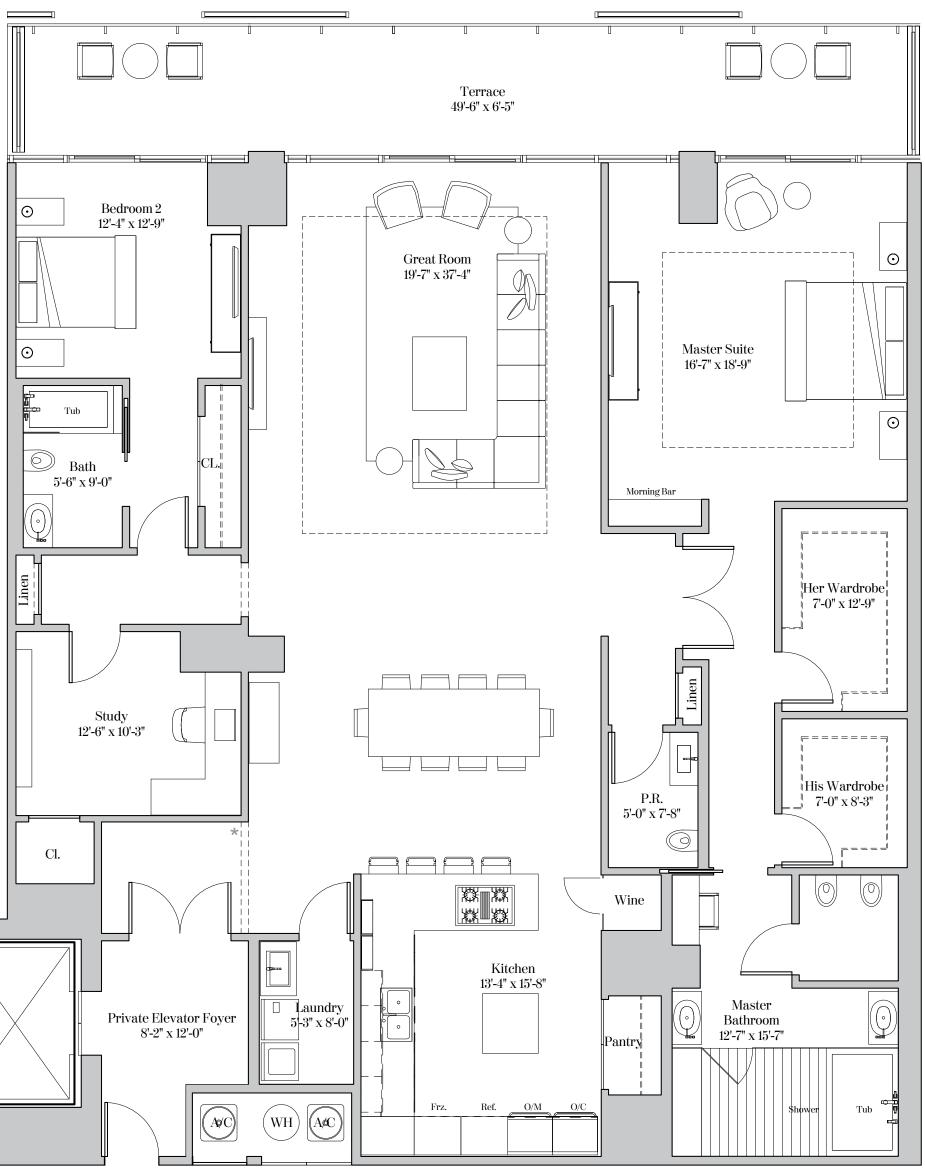
Ceiling height (Master & Great Rm):	11'-10"	(3.61m)
Ceiling height (All Other Areas):	10'-10"	(3.30m)

Living Area:	2,766 sq. ft	(257 sq.m)
Terrace:	298 sq. ft	(28 sq.m)
Total Area:	3,064 sq. ft	(284 sq.m)





LIONHEART CAPITAL



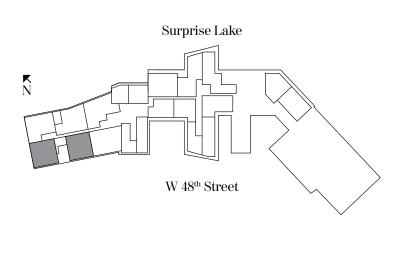
*Floor Transition Inset Detail

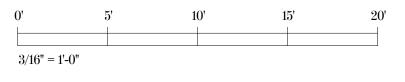


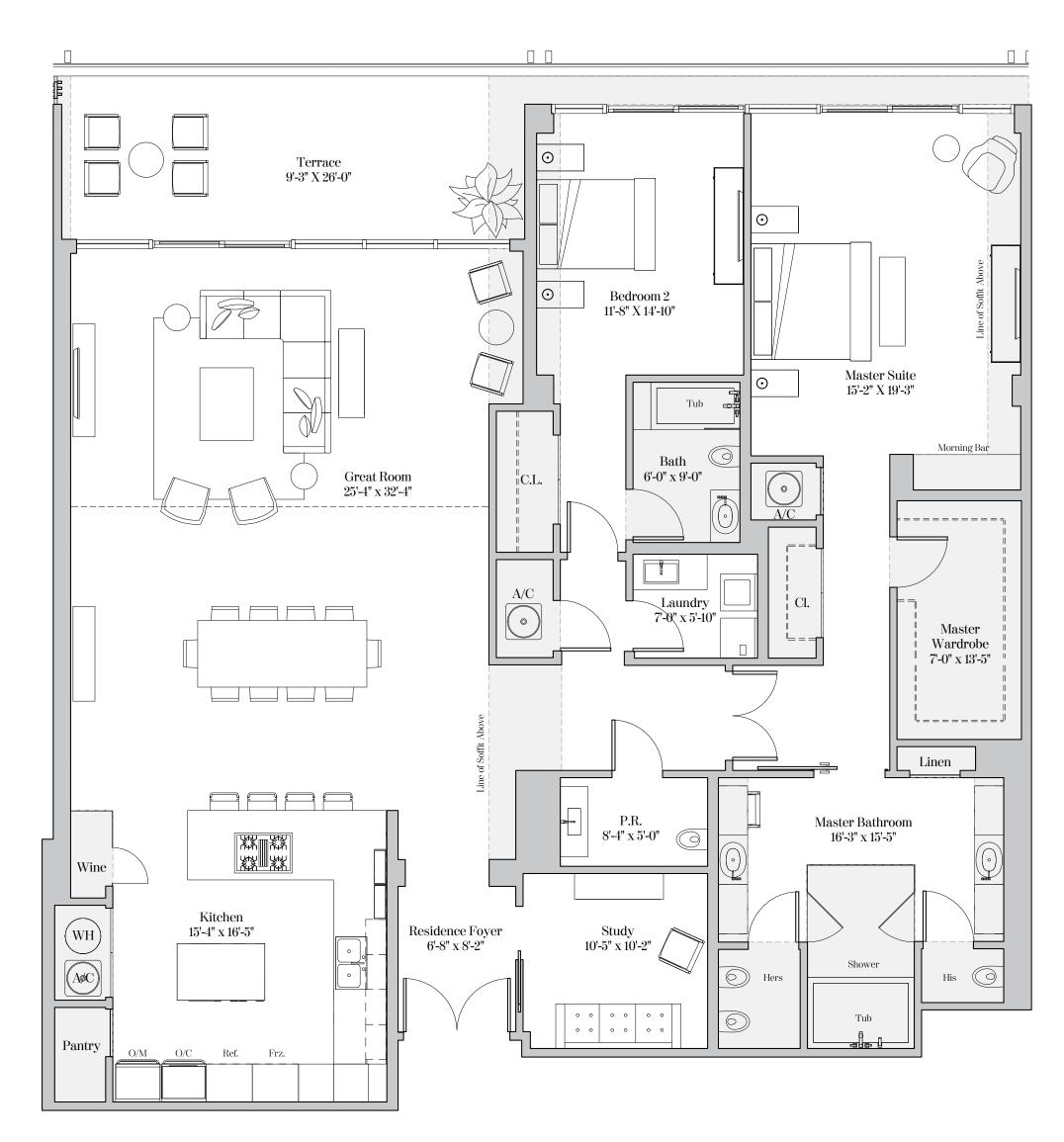
Residence 418 & 420		
Ceiling height (Great Room):	11'-0"	(3.35m)
Ceiling height (All Other Areas):	8'-0"	(2.44m)
Ceiling/Soffit height ([]):	7'-6"	(2.29m)

Residence 418 Living Area: 2751 sq. ft (256 sq. m)

Living Area:	2,751 sq. ft	(256 sq.m)
Terrace:	292 sq. ft	(27 sq. m)
Total Area:	3,043 sq. ft	(283 sq.m)
Residence 420		
Living Area:	2,844 sq. ft	(264 sq.m)
Terrace:	292 sq. ft	(27 sq.m)
Total Area:	3,136 sq. ft	(291 sq.m)







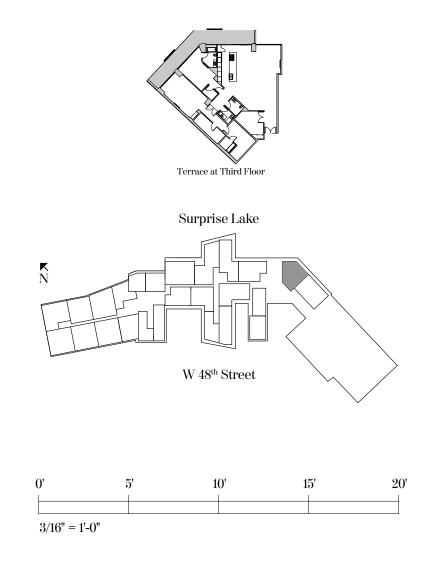


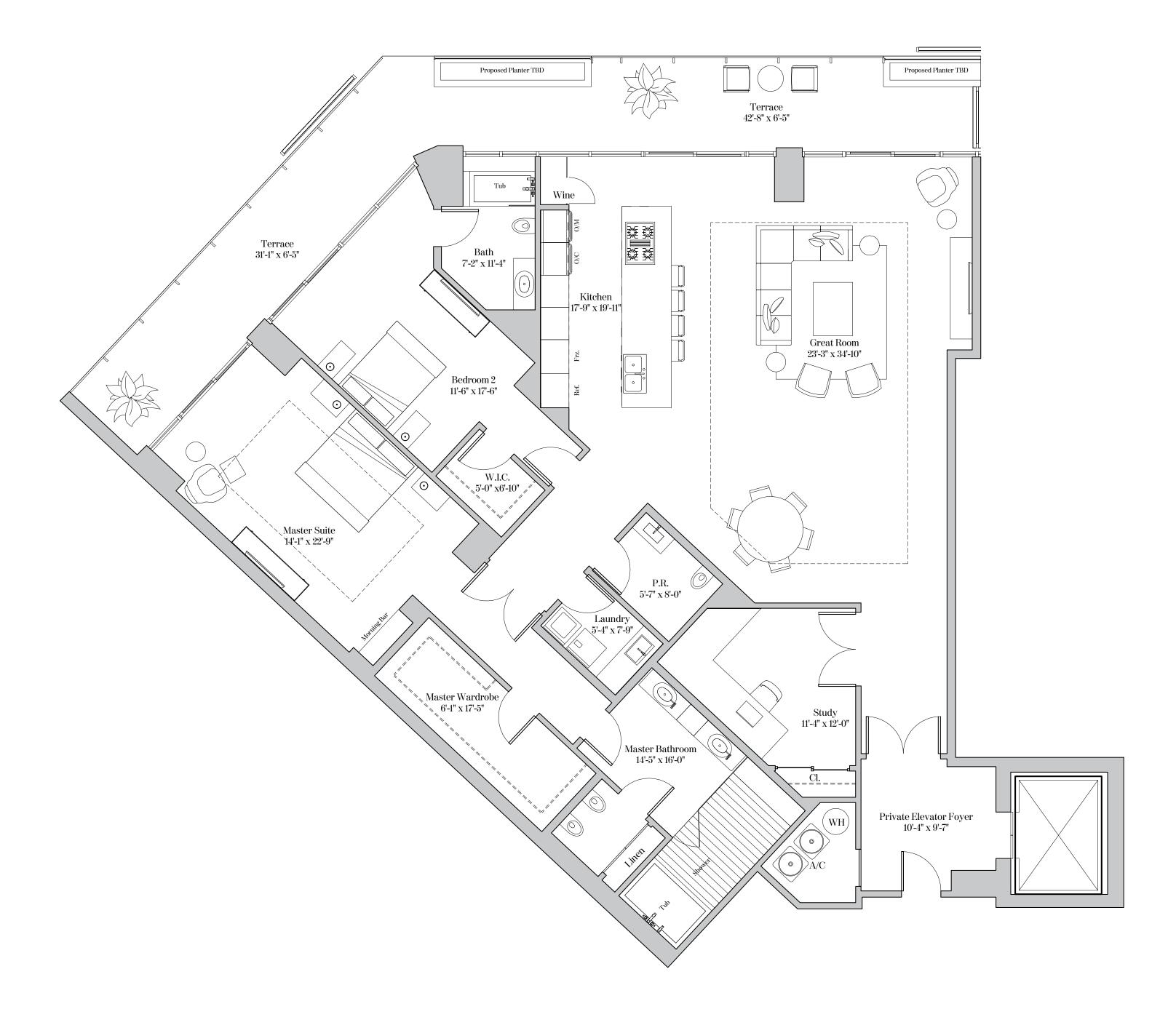
RESIDENCE TYPE C6 2 Bedrooms | 2.5 Bathrooms | Study

Residence 205 & 305

Ceiling height (Master & Great Rm):	10'-9"	(3.28m)
Ceiling height (All Other Areas):	9'-9"	(2.97m)

Living Area: Terrace: Total Area:	2,861 sq. ft 426 sq. ft 3,287 sq. ft	(265 sq. m) (40 sq. m) (305 sq. m)
Residence 305		
Living Area:	2,844 sq. ft	(264 sq.m)
Terrace:	357 sq. ft	(33 sq.m)
Total Area:	3,201 sq. ft	(297 sq. m)





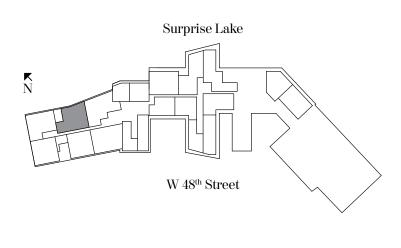


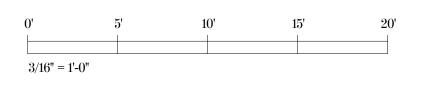
RESIDENCE TYPE C7

2 Bedrooms | 2.5 Bathrooms | Study

Residence 423 Ceiling beight:

Ceiling height:		8'-0" (2.44m)
Ceiling/Soffit height ([]):		7'-6" (2.29m)
Living Area:	2,992 sq. ft	(278 sq.m)
Terrace:	382 sq. ft	(35 sq.m)
Total Area:	3,374 sq. ft	(313 sq.m)









RESIDENCE TYPE C8 2 Bedrooms | 3.5 Bathrooms | Media Room

Residence 102	Ceiling height:	12'-2"	(3.71m)
Residence 202	Ceiling height:	12'-2"	(3.71m)
Residence 302	Ceiling height:	12'-2"	(3.71m)
Residence 10	2		
Living Area:	3,040 sq. ft	(282 sq.	m)
Terrace:	822 sq. ft	(73 sq.	m)
Total Area:	3,862 sq. ft	(355 sq.	m)
Residence 102 does not include a private elevator lobby.			

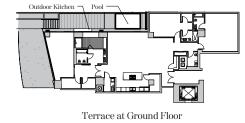
Residence 202 & 302

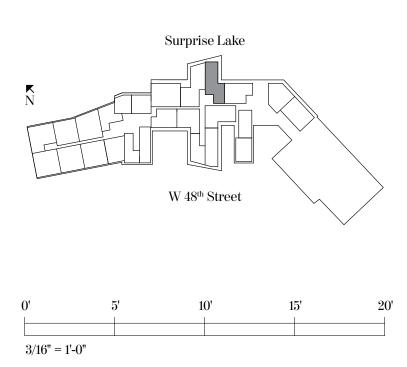
L

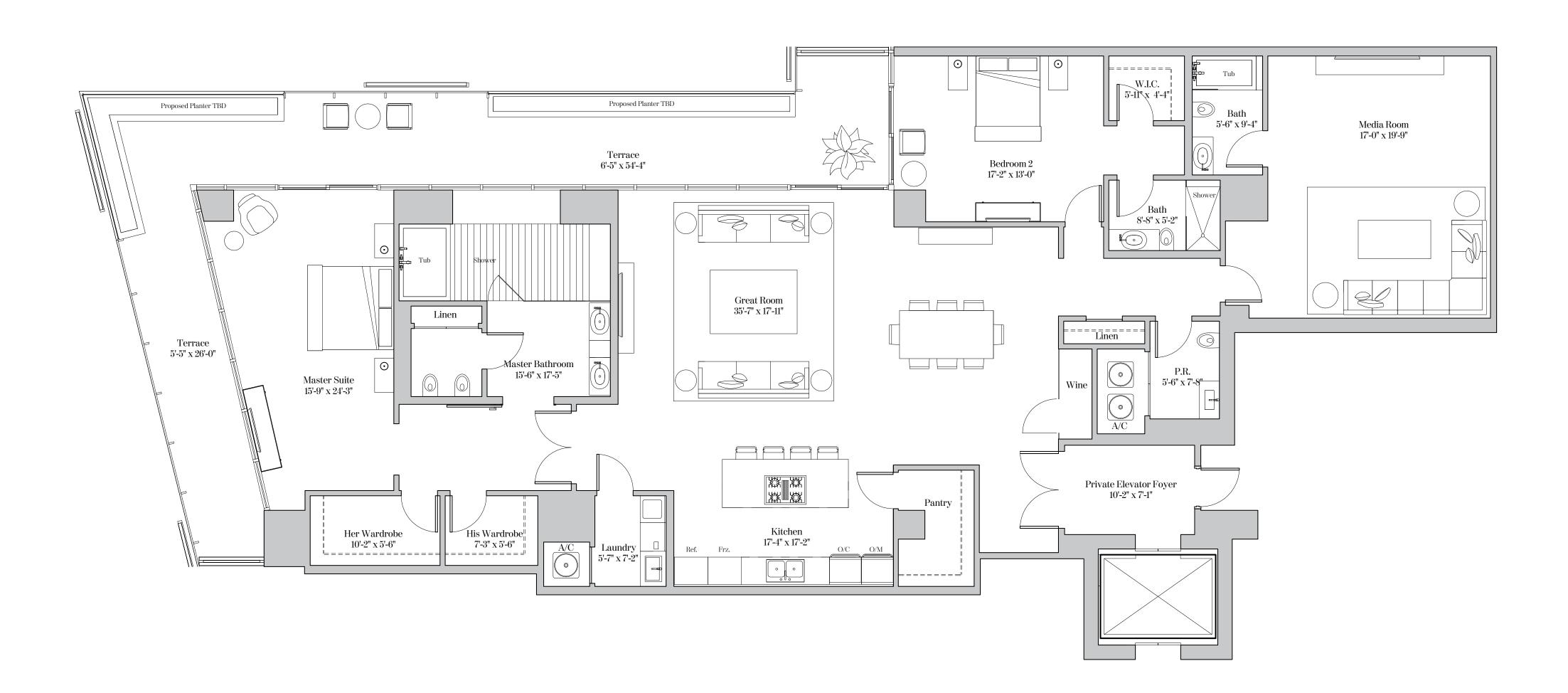
Т

Т

Jiving Area:	3,121 sq. ft	(290 sq.m)
Terrace:	453 sq. ft	(42 sq.m)
Total Area:	3,574 sq. ft	(332 sq.m)



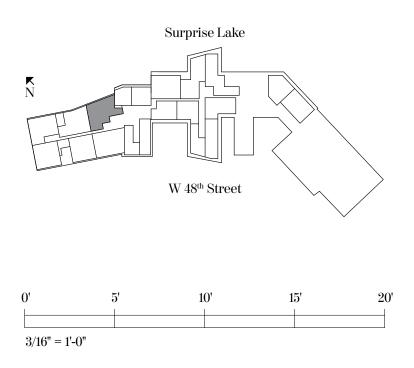






RESIDENCE TYPE C9 2 Bedrooms | 3.5 Bathrooms | Study

Residence 424			
Ceiling height:		8'-0"	(2.44m)
Ceiling/Soffit height ([]):		7'-6"	(2.29m)
Living Area:	3,207 sq. ft	(298 sq	. m)
Terrace:	233 sq. ft	(22 sq	. m)
Total Area:	3,440 sq. ft	(319 sq	. m)







RESIDENCE TYPE D1

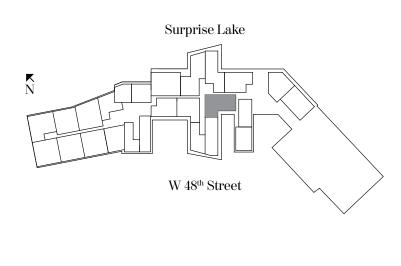
3 Bedrooms | 3.5 Bathrooms

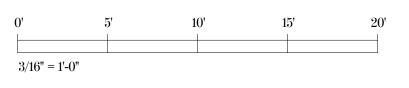
Residence 210	Ceiling height:	12'-2"	(3.71m)
Residence 310	Ceiling height:	12'-2"	(3.71m)

Residence 410

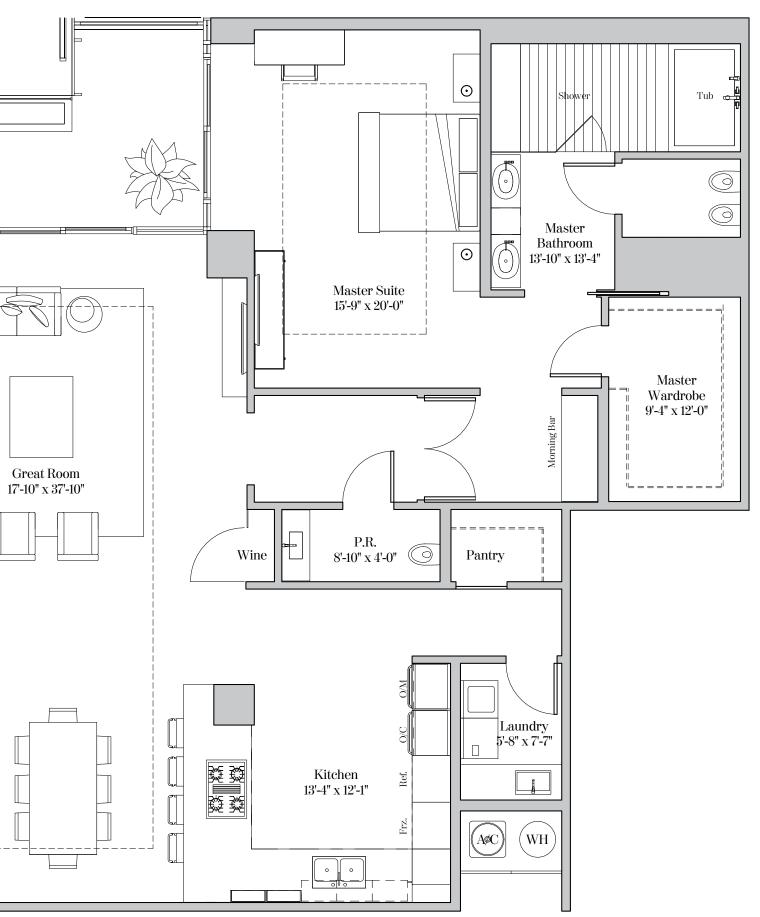
Ceiling height (Master & Great Rm):	10'-0"	(3.05m)
Ceiling height (All Other Areas):	9'-0"	(2.74m)
Dotted lines depict the increased ceiling height on 4th flo	or only.	

Living Area:	2,634 sq. ft	(245 sq. m)
Terrace:	244 sq. ft	(23 sq. m)
Total Area:	2,878 sq. ft	(267 sq.m)





Proposed Planter TBD Terrace 40'-11" x 6'-5 0 0 0 0 Bedroom 2 12'-0" x 17'-8" 0 0 0 0 \odot 0 0 0 0 Bedroom 3 12'-4" x 14'-1" _Cl. JQ \odot Bath 8'-7" x 5'-5" Tub (\bigcirc) Bath 6'-0" x 9'-6" W.I.C. 5'-5" x 9'-2" (AøC) (AøC) Tub Private Elevator Foyer 8'-3" x 8'-3"



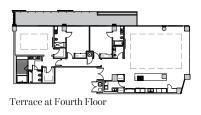


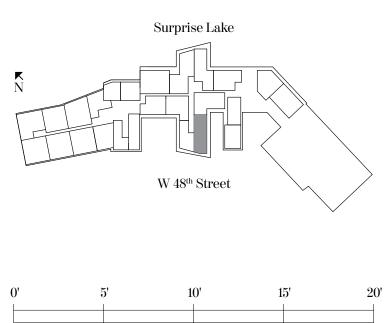
RESIDENCE TYPE D2 3 Bedrooms | 3.5 Bathrooms

Residence 211 Residence 311	Ceiling height: Ceiling height:	12'-2" 12'-2"	(3.71m) (3.71m)
Residence 411			
Ceiling height (Mast	er & Great Rm):	10'-0"	(3.05m)
Ceiling height (All Other Areas):		9'-0"	(2.74m)
Dotted lines depict the increased ceiling height on 4th f		oor only.	
Residence 211 & 311			
Living Area:	2,949 sq. ft.	(274	sq. m.)
Terrace:	601 sq. ft.	(56	sq. m.)
Total Area:	3,550 sq. ft.	(329	sq. m.)

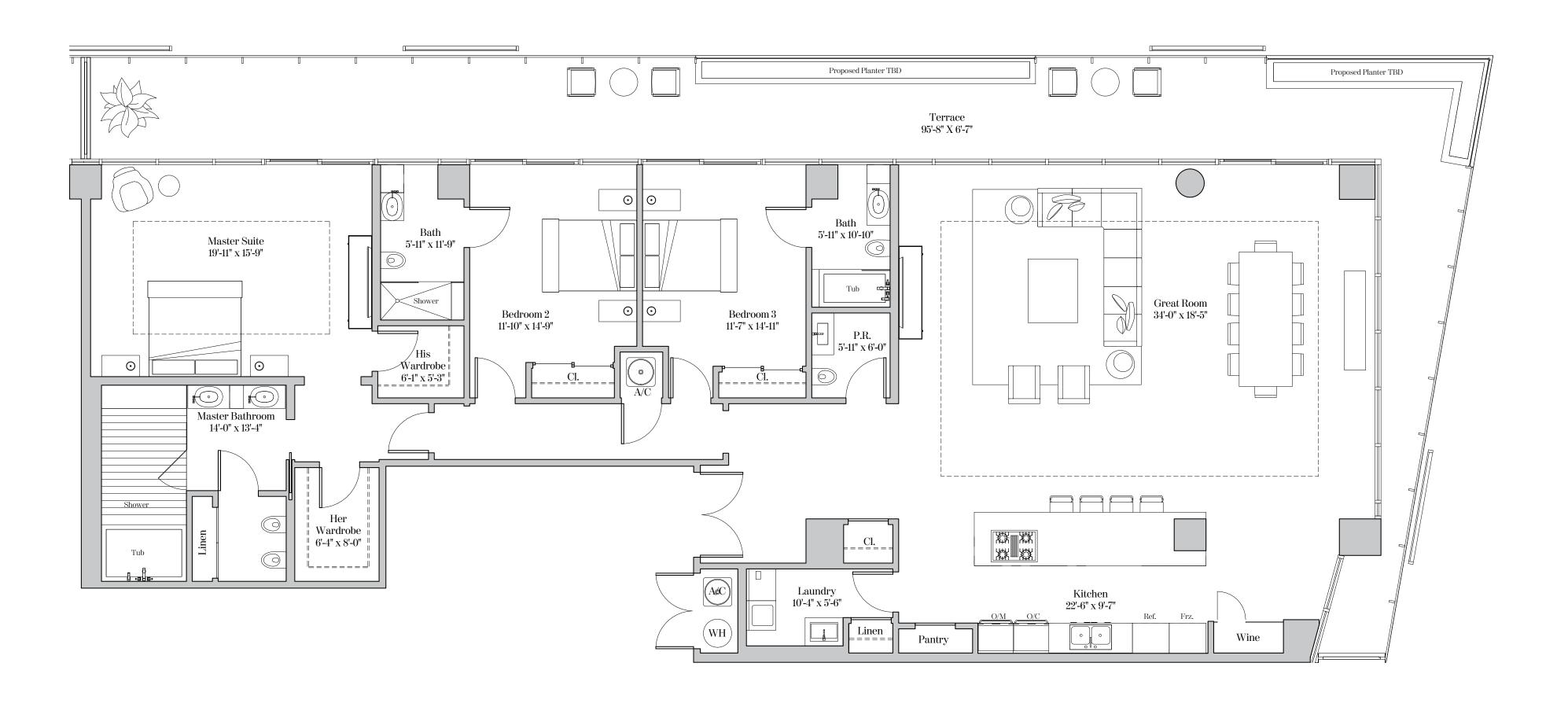
Residence 411

Living Area:	2,949 sq. ft.	(274 sq. m.)
Terrace:	373 sq. ft.	(35 sq. m.)
Total Area:	3,322 sq. ft.	(309 sq. m.)





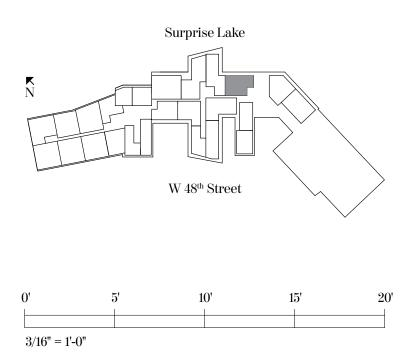






RESIDENCE TYPE D3 3 Bedrooms | 3.5 Bathrooms | Study

Residence 103	Ceiling height:	12'-2"	(3.71m)
Living Area: Terrace: Total Area:	2,848 sq. ft 3,173 sq. ft 6,021 sq. ft	(295 sq.	m)





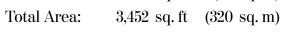
*Floor Transition Inset Detail

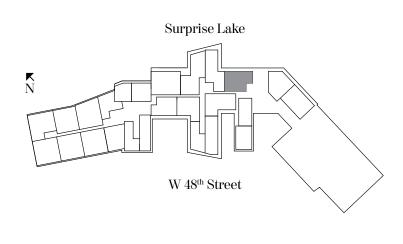


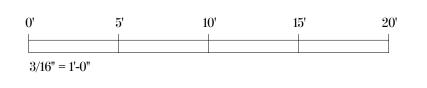
RESIDENCE TYPE D4

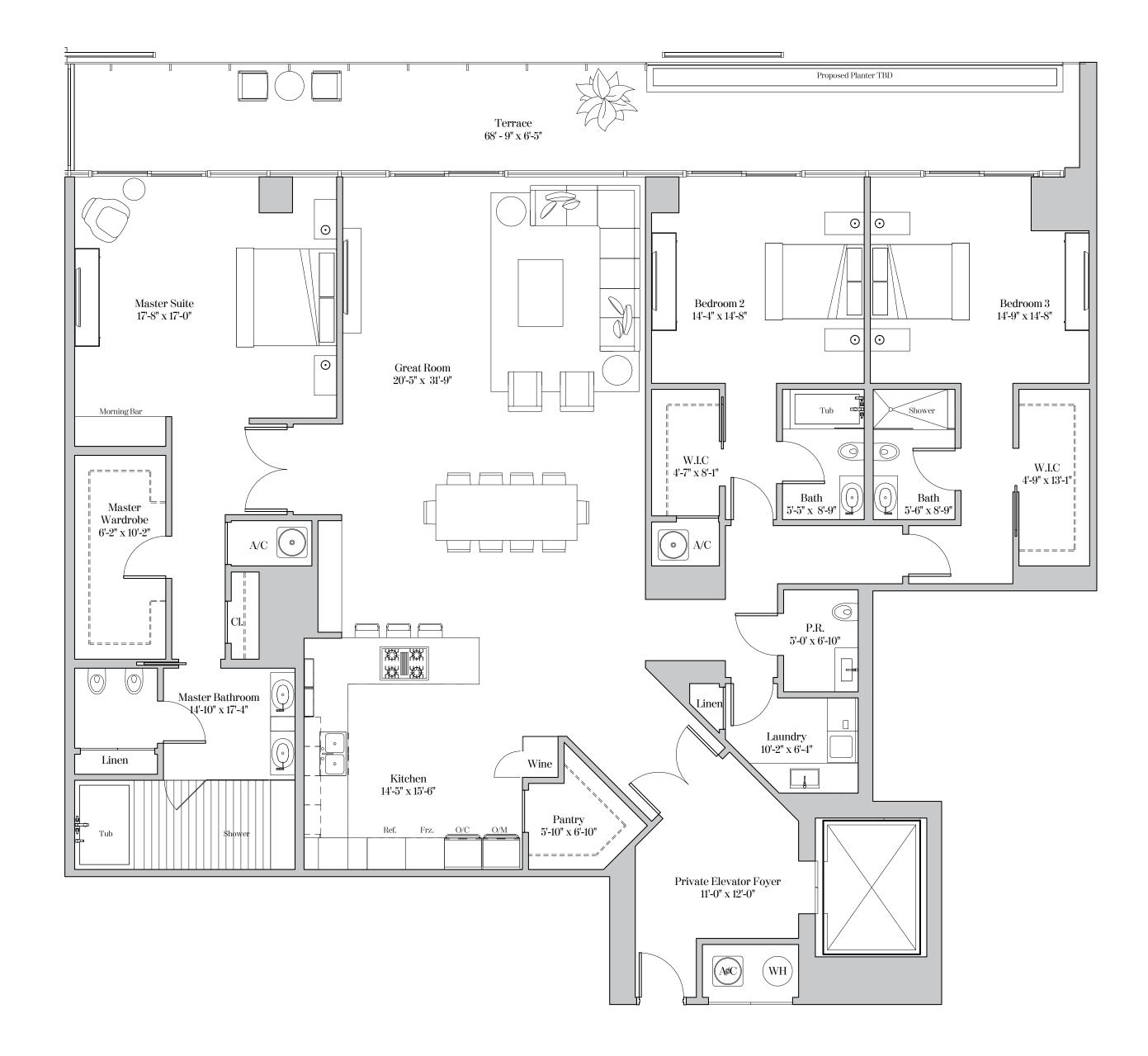
3 Bedrooms | 3.5 Bathrooms

Residence 203	Ceiling height:	11'-10" (3.61m)	
Living Area:	3,098 sq. ft	(288 sq. m)	
Terrace:	354 sq. ft	(33 sq.m)	









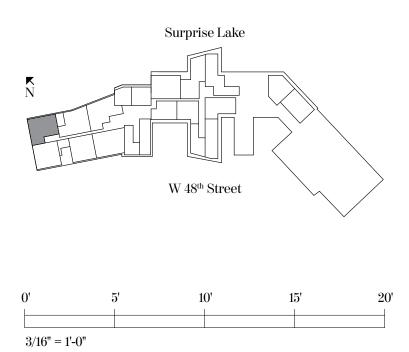


RESIDENCE TYPE D5 3 Bedrooms | 3.5 Bathrooms

Residence 421

Ceiling height (Great Room):	11'-0"	(3.35m)
Ceiling height (All Other Areas):	8'-0"	(2.44m)
Ceiling/Soffit height ([]):	7'-6"	(2.26m)
Living Area: 3,140 sq. ft	(292 sq. 1	m)

Living in eas	9,110 sq. 10	(======;	
Terrace:	303 sq. ft	(28 sq.m)	
Total Area:	3,443 sq. ft	(319 sq.m)	

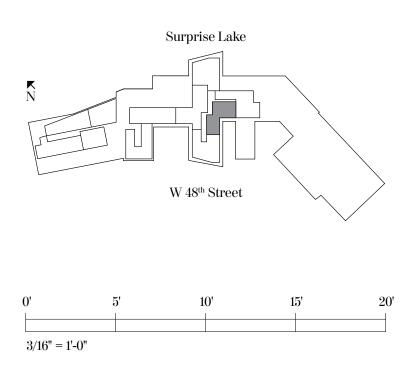


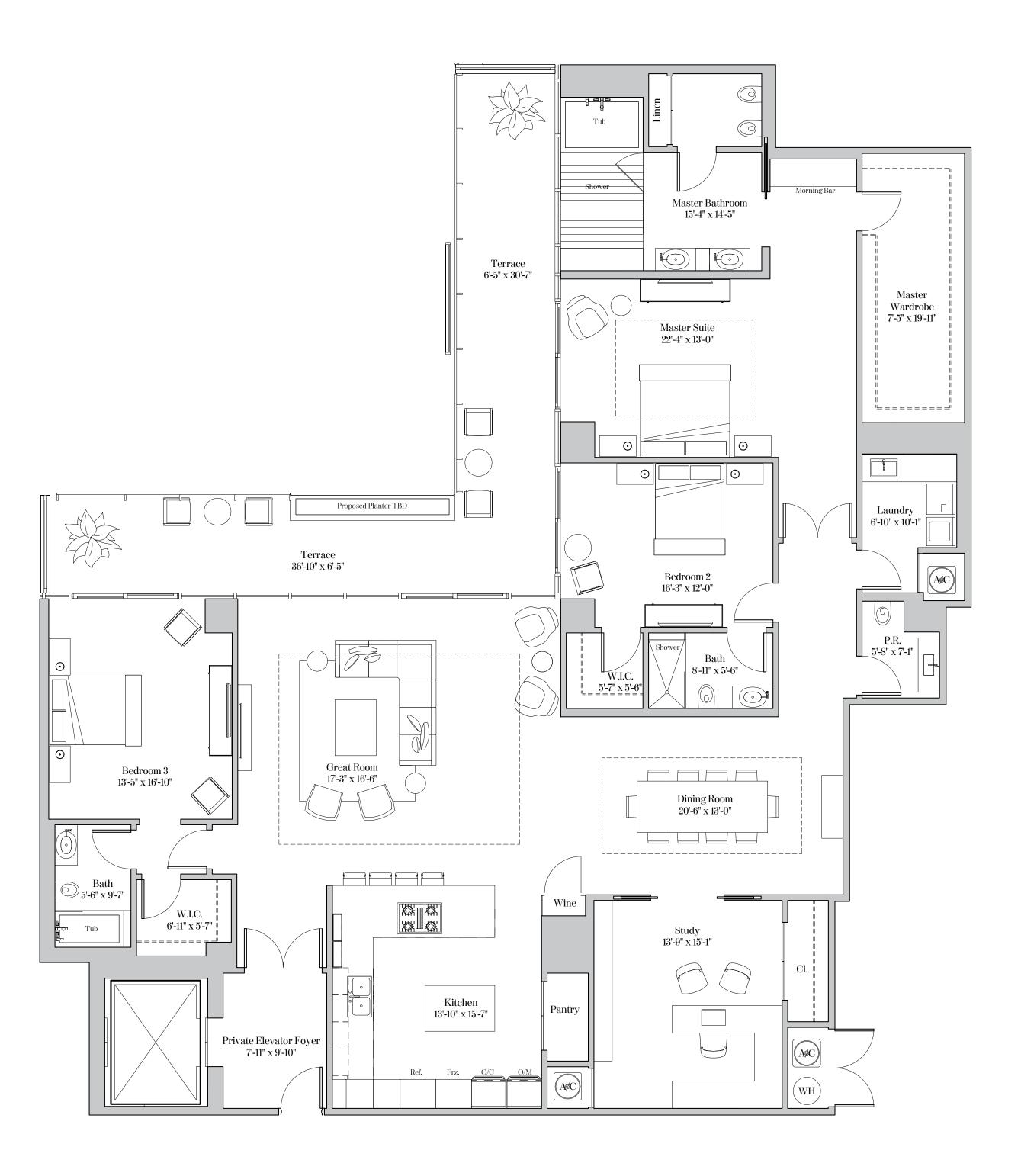




RESIDENCE TYPE E1 3 Bedrooms | 3.5 Bathrooms | Study

Residence 510 & 610			
Ceiling height (Master, Great Rm & I	Dining Rm):	10'-0"	(3.05m)
Ceiling height (All Ot	her Areas):	9'-0"	(2.74m)
Residence LPH10			
Ceiling height (Master, Great Rm & I	Dining Rm):	11'-0"	(3.35m)
Ceiling height (All Other Areas):		10'-0"	(3.05m)
Living Area: Terrace: Total Area:	3,232 sq. ft 372 sq. ft 3,604 sq. ft	(35 sq.)	m)

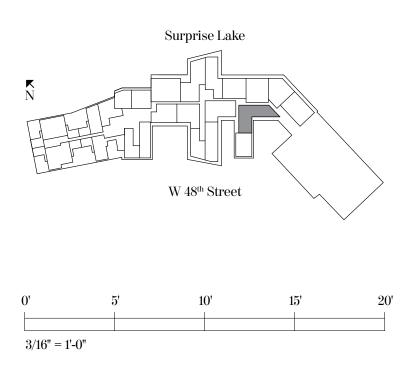


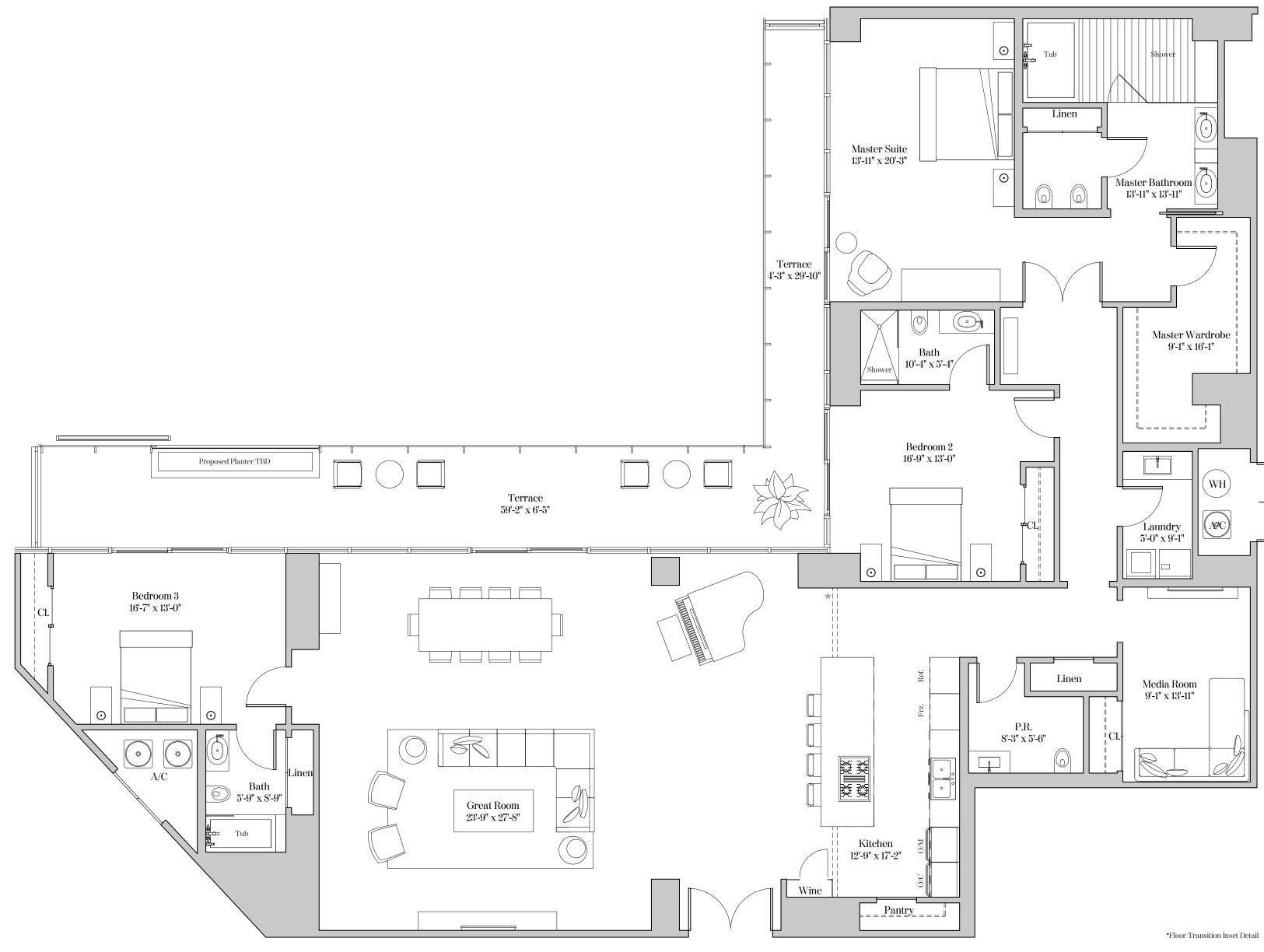




RESIDENCE TYPE E2 3 Bedrooms | 3.5 Bathrooms | Media Room

Residence 309	Ceiling height:	12'-2" (3.7	'1m)
Living Area:	3,193 sq. ft	(297 sq. m)	
Terrace:	407 sq. ft	(38 sq. m)	
Total Area:	3,600 sq. ft	(334 sq. m)	







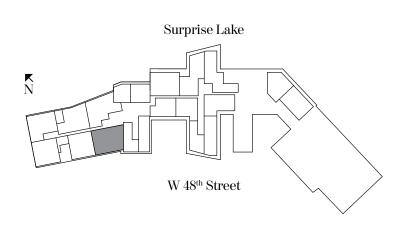


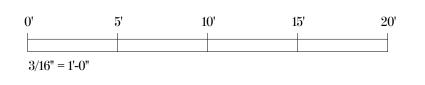
3 Bedrooms	3.5 Bathrooms	Study
------------	---------------	-------

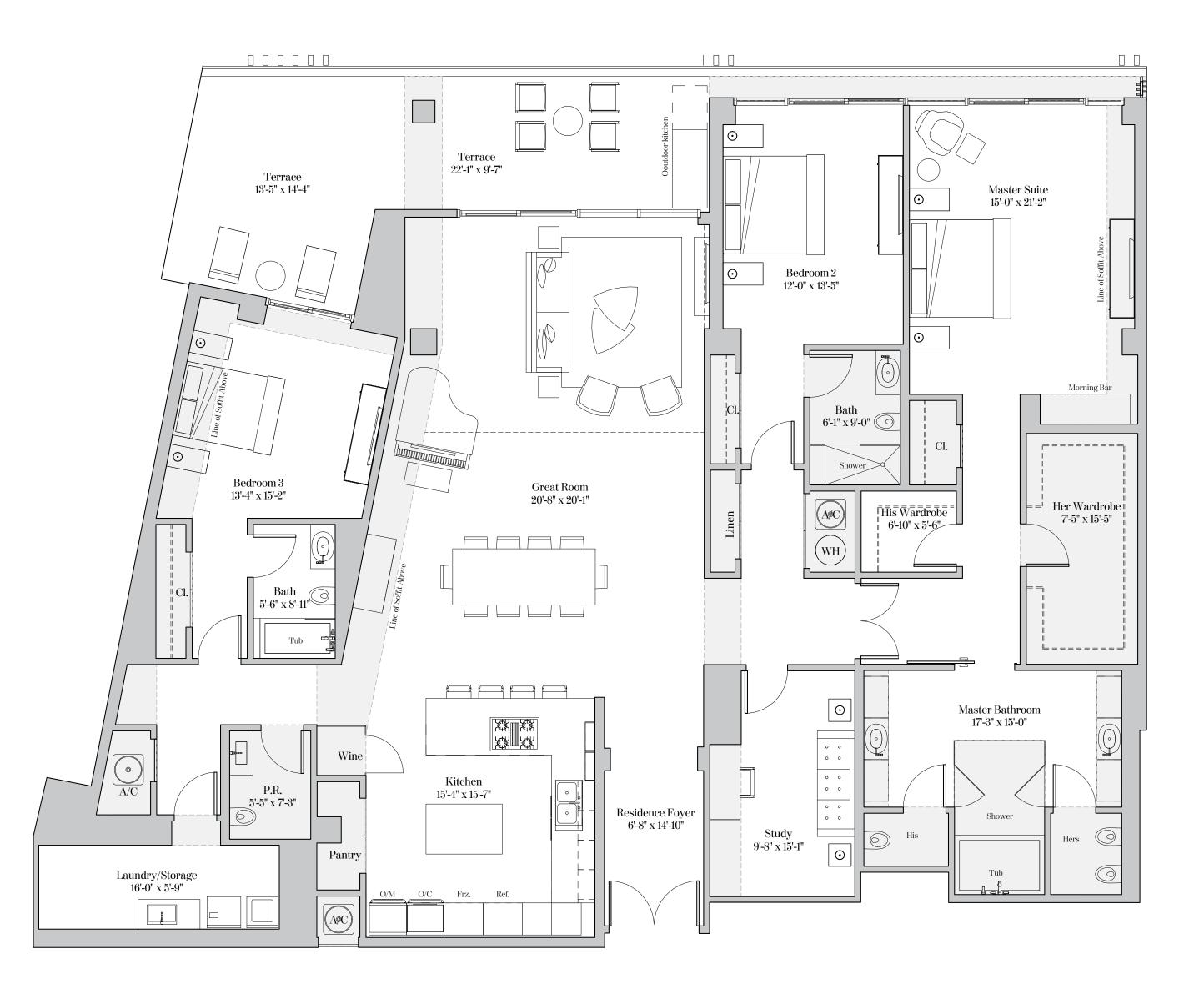
Residence 417

Ceiling height (Great Room):	11'-0"	(3.35m)
Ceiling height (All Other Areas):	8'-0"	(2.44m)
Ceiling/Soffit height ([]):	7'-6"	(2.29m)

Living Area:	3,310 sq. ft	(308 sq.m)
Terrace:	474 sq. ft	(44 sq.m)
Total Area:	3,784 sq. ft	(351 sq.m)





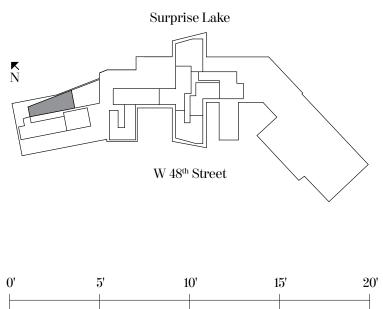





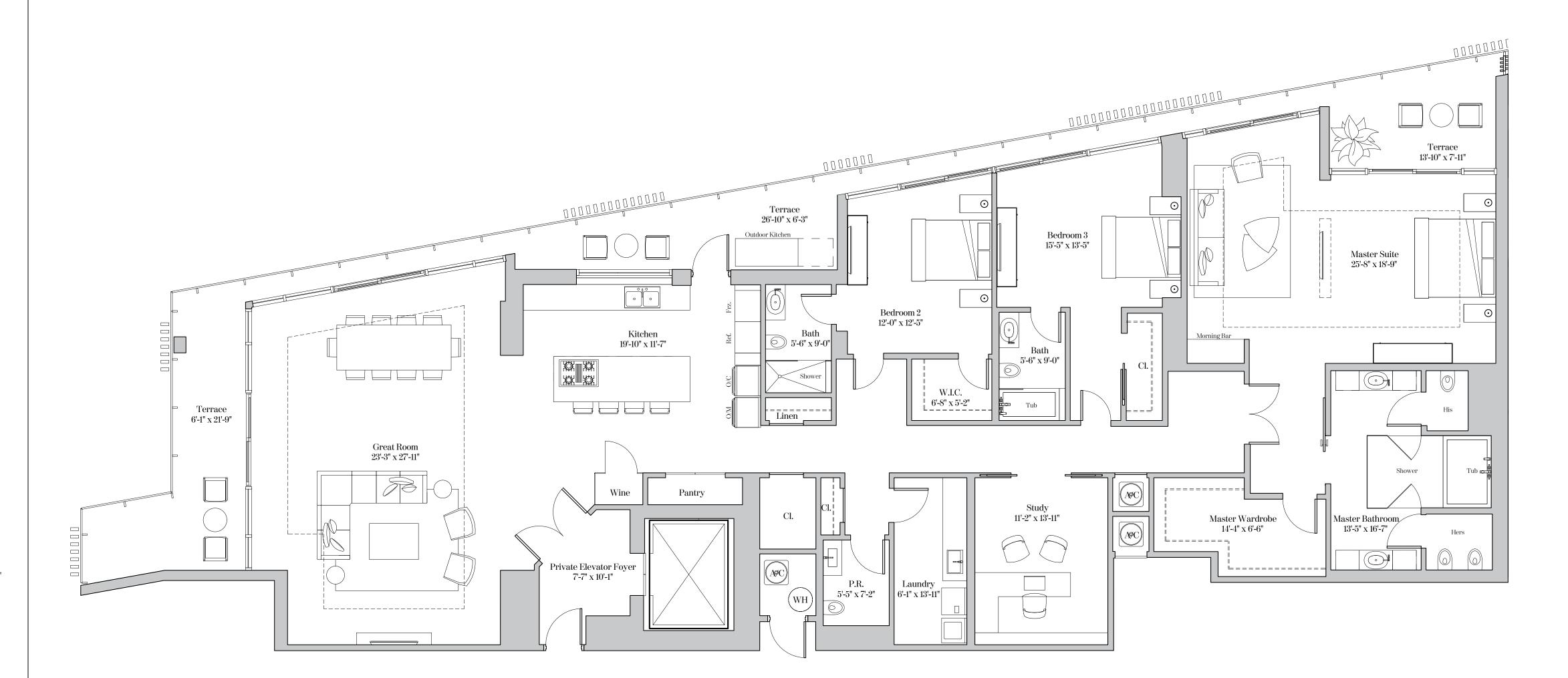
RESIDENCE TYPE E4 3 Bedrooms | 3.5 Bathrooms | Study

Residence 521, 621 & Ceiling height (Master Ceiling height (All Ot	r & Great Rm):	10'-0" 9'-1"	(3.05m) (2.77m)
Residence LPH21			
Ceiling height (Maste	r & Great Rm):	10'-0"	(3.05m)
Ceiling height (All Of	ther Areas):	9'-0"	(2.74m)
Residence 521 Living Area:	3,418 sq. ft	` 1	,
Terrace: Total Area:	1,702 sq. ft 5,120 sq. ft	` 1	,
Residence 621, Living Area: Terrace: Total Area:		(45 sq.	m)







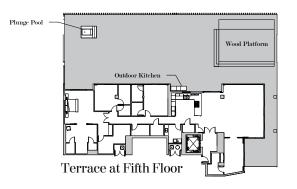


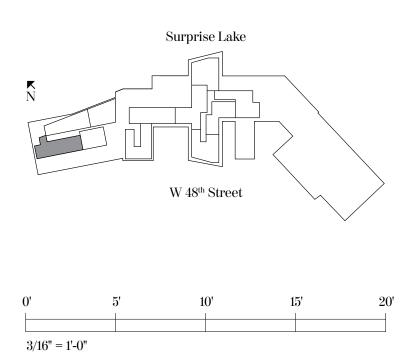


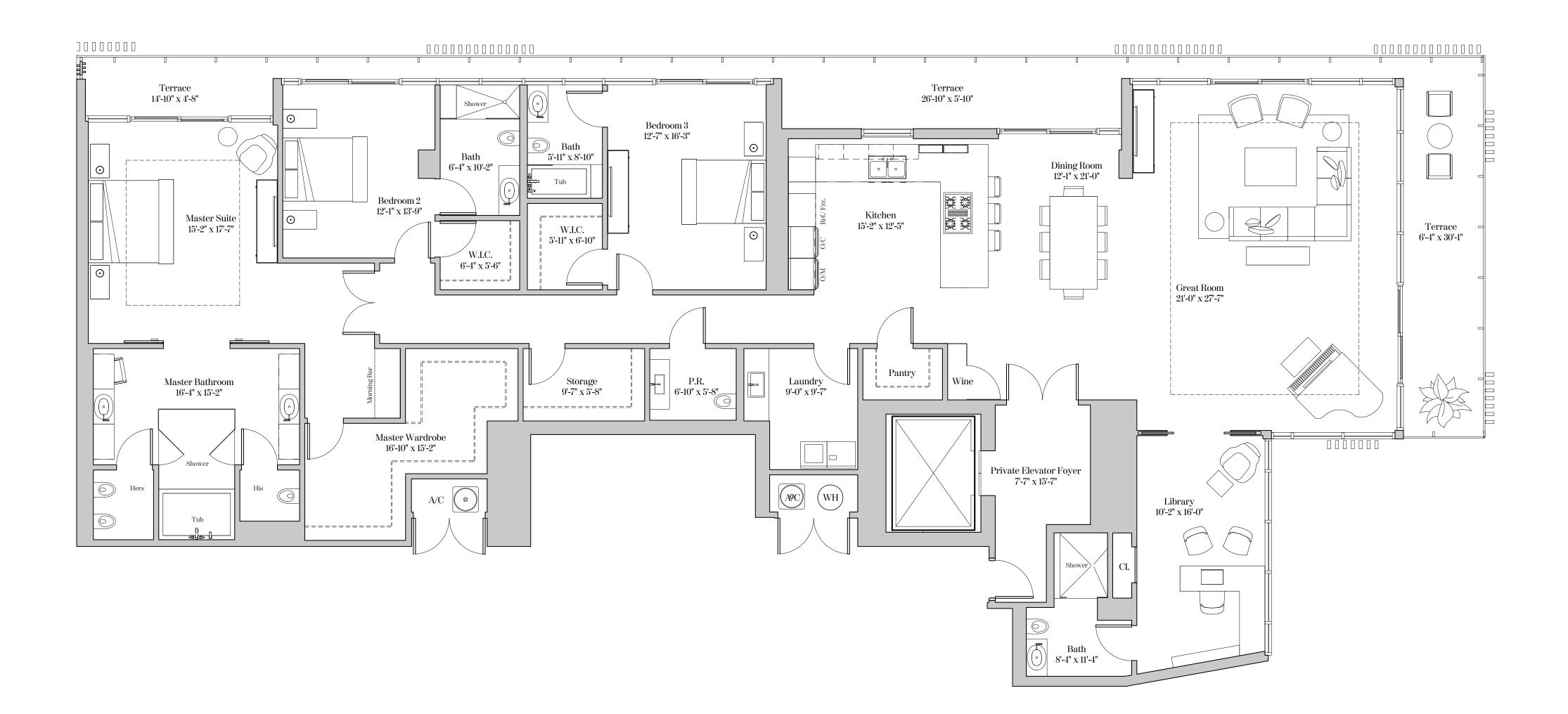
3 Bedrooms | 4.5 Bathrooms | Library

3 Deuroonis	4.5 Datim00III	s Librai	у
Residence 520, 620 &	720		
Ceiling height (Master	• & Great Rm):	10'-0"	(3.05m)
Ceiling height (All Ot	her Areas):	9'-1"	(2.77m)
Residence LPH20			
Ceiling height (Master	• & Great Rm):	10'-0"	(3.05m)
Ceiling height (All Ot	her Areas):	9'-0"	(2.74m)
Residence 520			
Living Area:	3,431 sq. ft	(319 sq.	m)
Terrace:	3,488 sq. ft	(324 sq.	m)
Total Area:	6,919 sq. ft	(643 sq.	m)
Residence 620,	720 & LPH20		
Living Area:		(310 so	m)
Terrace:	· •	` •	<i>,</i>
rerrace:	4ZU SO. H.	159 SO.	((())

Living Area:	3,431 sq. ft	(319 sq.m)
Terrace:	420 sq. ft	(39 sq.m)
Total Area:	3,851 sq. ft	(358 sq.m)



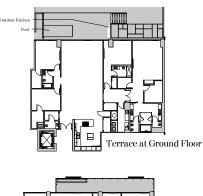




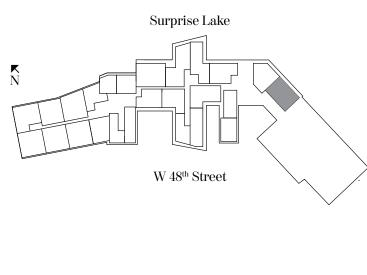


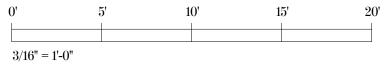
RESIDENCE TYPE E6 3 Bedrooms | 3.5 Bathrooms | Study

Residence 106, 206 & Ceiling height (Master Ceiling height (All Of	r & Great Rm):		(3.35m) (3.05m)
Residence 106			
Living Area:	3,462 sq. ft	(322 sq.	m)
Terrace:	989 sq. ft	(92 sq.	m)
Total Area:	4,451 sq. ft	(414 sq.	m)
Residence 106 does not	t include a private ele	vator lobby.	
Residence 206 Living Area:	3,543 sq. ft	(329 sq.	m)
Terrace:	383 sq. ft	` 1	<i>,</i>
Total Area:	3,926 sq. ft		
Residence 306	2549 ag ft	(220. a a	
Living Area:	· •	` 1	<i>,</i>
Terrace:	1		
Total Area:	3,857 sq. ft	(358 sq.	m)













RESIDENCE TYPE E7 3 Bedrooms | 3.5 Bathrooms | Study

Residence 127	Ceiling height:	12'-2" (3.71m)
Residence 227	Ceiling height:	12'-2" (3.71m)
Residence 327	Ceiling height:	12'-2" (3.71m)

Residence 427

Ceiling height (Master & Great Rm):	9'-5"	(2.87m)
Ceiling height (All Other Areas):	8'-5"	(2.57m)
Dotted lines depict the increased ceiling height on 4th floor only.		

Residence 127

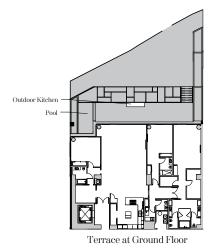
Living Area:	3,392 sq. ft	(315 sq.m)
Terrace:	1,780 sq. ft	(165 sq.m)
Total Area:	5,172 sq. ft	(480 sq.m)
Residence 127 does not include a private elevator.		

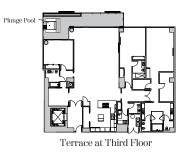
Residence 327

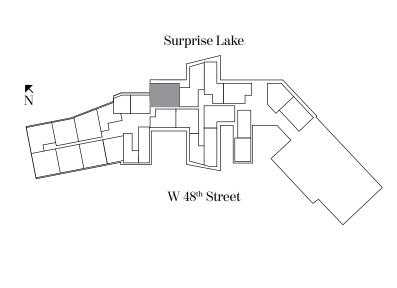
Living Area:	3,546 sq. ft	(329 sq.m)
Terrace:	328 sq. ft	(30 sq.m)
Total Area:	3,874 sq. ft	(360 sq.m)

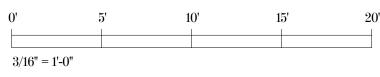
Residence 227 & 427

Living Area:	3,546 sq. ft	(329 sq.m)
Terrace:	437 sq. ft	(41 sq.m)
Total Area:	3,983 sq. ft	(370 sq.m)









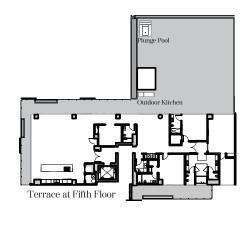




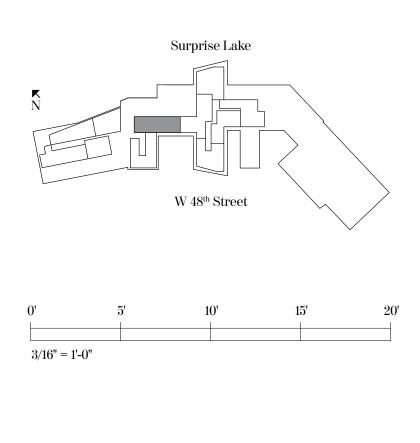
3 Bedrooms | 3.5 Bathrooms | Study & Family

Residence 527 & 627 Ceiling height (Master	• & Great Rm):	10'-0"	(3.05m)
Ceiling height (All Ot	her Areas):	9'-0"	(2.74m)
Residence LPH27			
Ceiling height (Master	• & Great Rm):	11'-0"	(3.35m)
Ceiling height (All Ot	her Areas):	10'-0"	(3.05m)
Residence 527			
Living Area:	3,838 sq. ft	(357 sq.	m)
Terrace:	3,132 sq. ft	(291 sq.	m)
Total Area:	6,970 sq. ft	(648 sq.	m)
Residence 627			
Living Area:	3,835 sq. ft	(356 sq.	m)
Terrace:	708 sq. ft	(66 sq.	m)
Total Area:	4,543 sq. ft	(422 sq.)	m)
Residence LPH	[27		

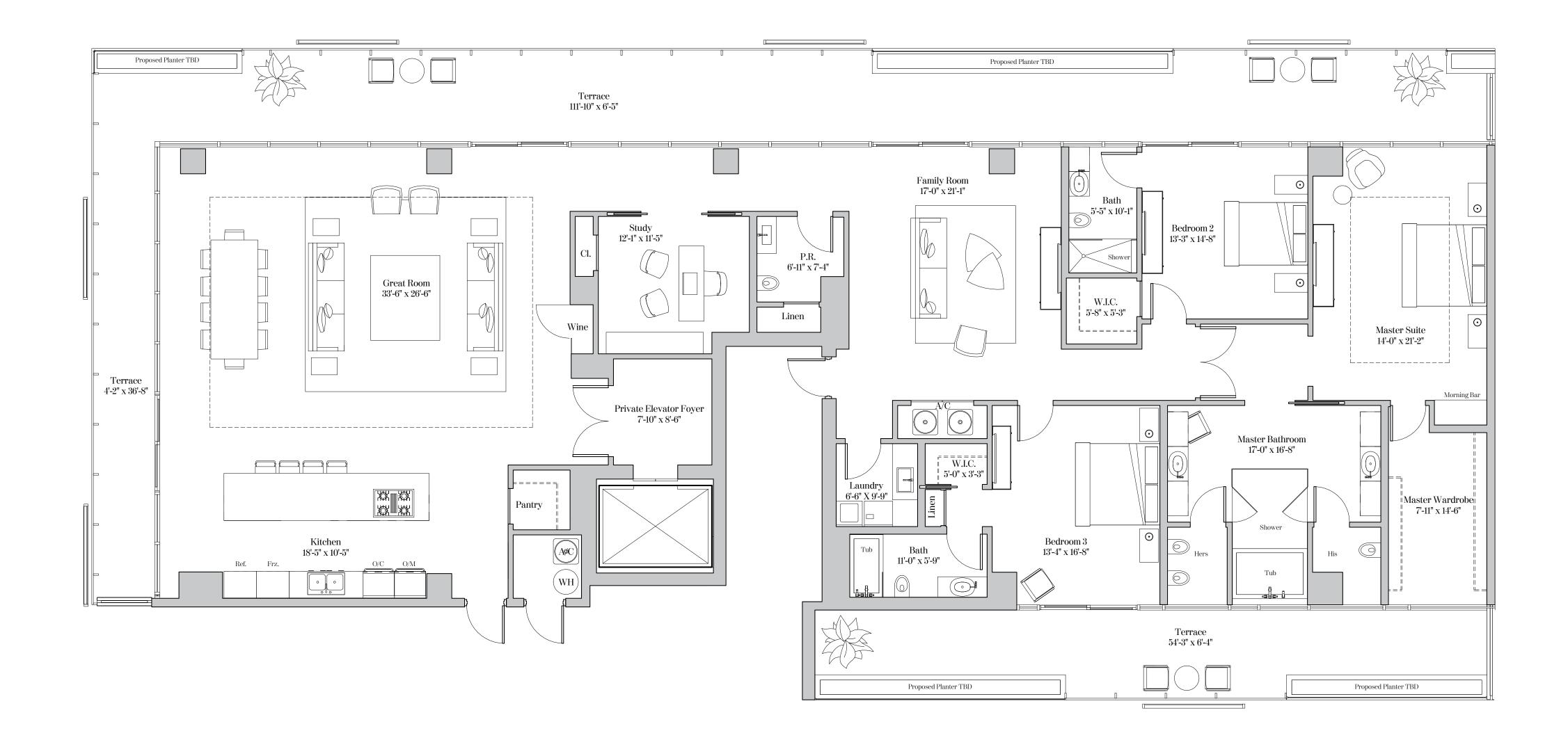
Living Area:	3,817 sq. ft	(355 sq.m)	
Terrace:	1,034 sq. ft	(96 sq.m)	
Total Area:	4,851 sq. ft	(450 sq.m)	







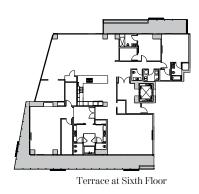


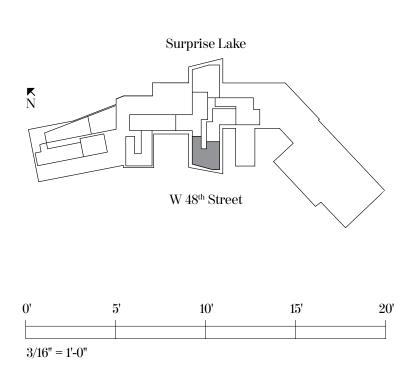


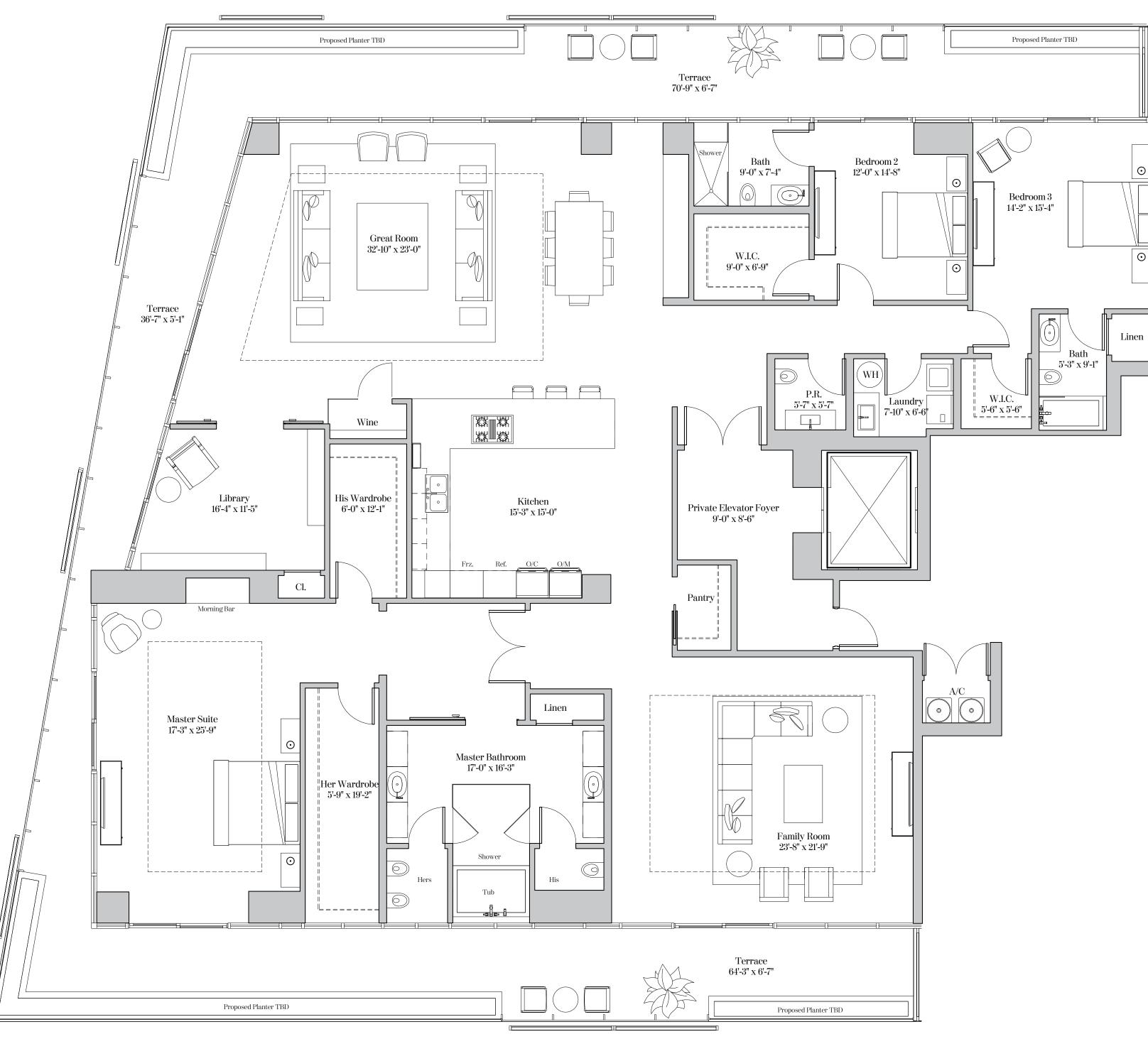


3 Bedrooms 3.5 Bathrooms 1	Library	Family
--------------------------------	---------	--------

Residence 512 & 61 Ceiling height (Master, Great Rm & Ceiling height (All	& Family Rm):		(3.05m) (2.74m)
Residence LPH12			
Ceiling height (Master, Great Rm d	& Family Rm):	11'-0"	(3.35m)
Ceiling height (All Other Areas):		10'-0"	(3.05m)
Residence 512 a	& LPH12		
Living Area:	4,380 sq. ft	(407 sq.	m)
Terrace:	882 sq. ft	(82 sq.	m)
Total Area:	5,262 sq. ft	(488 sq.	m)
Residence 612			
Living Area:	4,347 sq. ft	(404 sq.	m)
Terrace:	755 sq. ft	(54 sq.	m)
Total Area:	5,102 sq. ft	(477 sq.	m)











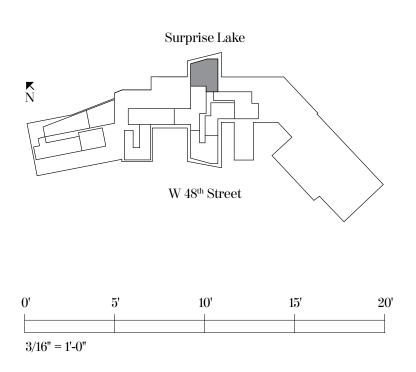
3 Bedrooms	3.5 Bathrooms	Library	Family Room
------------	---------------	---------	-------------

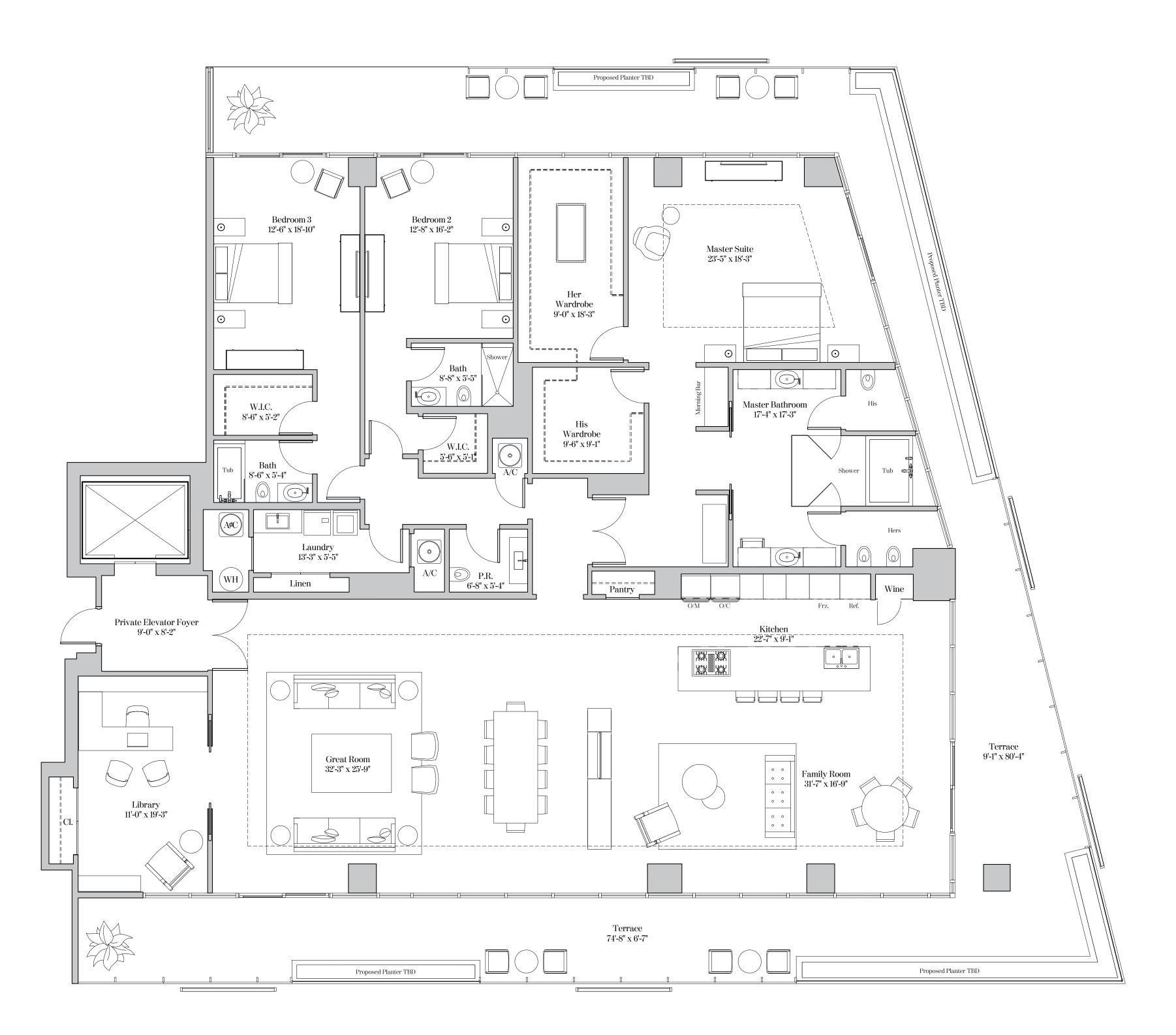
Residence 502 Ceiling height (Master & Great Rm): Ceiling height (All Other Areas):	10'-0" 9'-0"	(3.05m) (2.74m)
Residence 602 Ceiling height (Master & Great Rm): Ceiling height (All Other Areas):	10'-4" 9'-4"	(3.15m) (2.84m)
Residence LPH02 Ceiling height (Master & Great Rm):	11'-0"	(3.35m)

Celling neight (Master & Great Rm):	П-О	(3.35M)
Ceiling height (All Other Areas):	10'-0"	(3.05m)

Residence 502, 602 & LPH02

Living Area:	4,438 sq. ft	(279 sq. m)
Terrace:	1,028 sq. ft	(27 sq.m)
Total Area:	5,466 sq. ft	(507 sq.m)







RESIDENCE TYPE G1 4 Bedrooms | 3.5 Bathrooms | Study

Residence 101	Ceiling height:	12'-2" (3.71m)
Residence 201	Ceiling height:	12'-2" (3.71m)
Residence 301	Ceiling height:	12'-2" (3.71m)

Residence 401

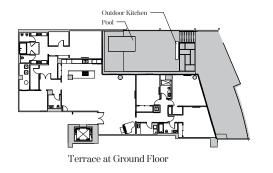
Ceiling height (Master & Great Rm):10'-0"(3.05m)Ceiling height (All Other Areas):9'-0"(2.74m)Dotted lines depict the increased ceiling height on 4th floor only.

Residence 101

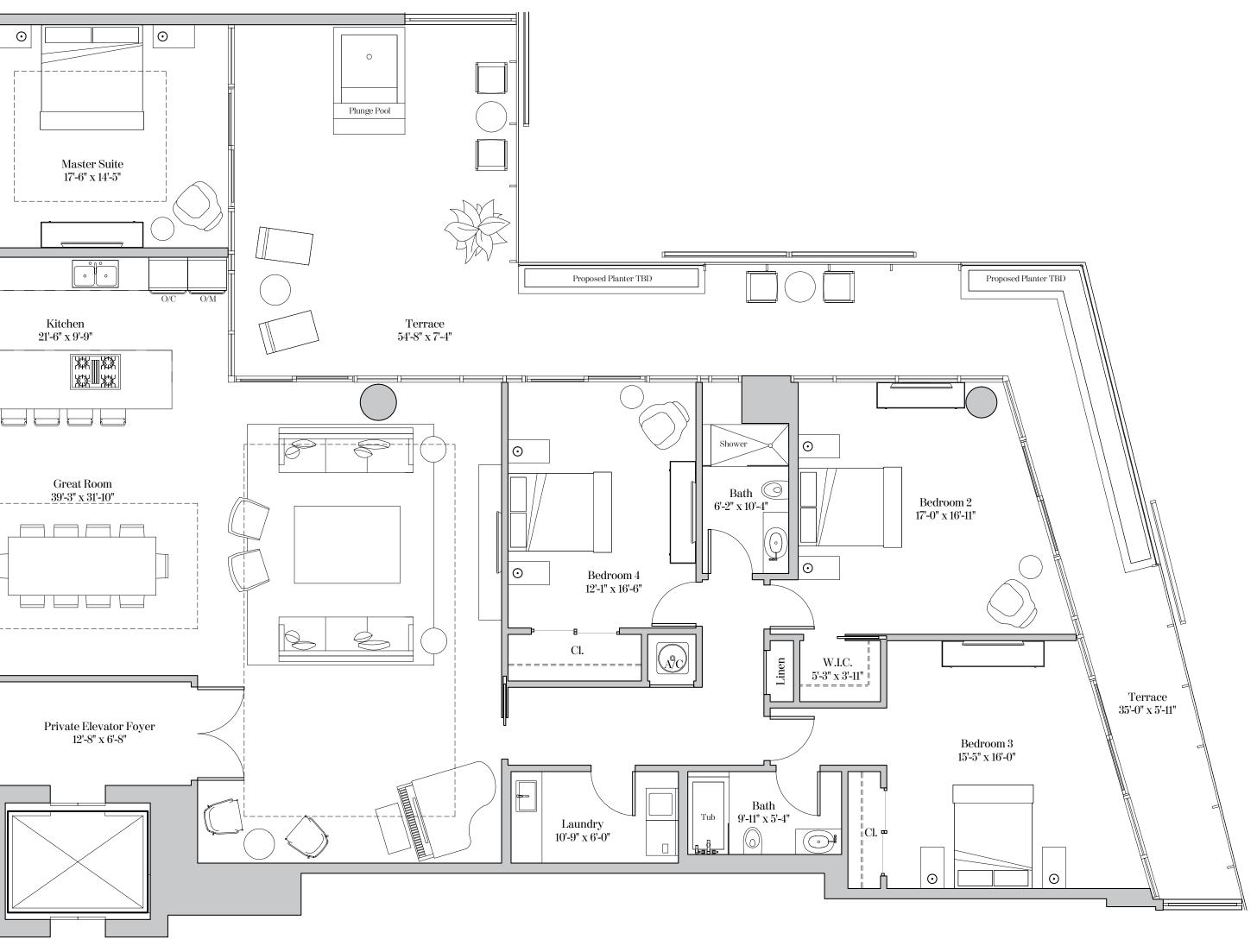
Living Area:	3,767 sq. ft	(355 sq.m)	
Terrace:	1,859 sq. ft	(60 sq.m)	
Total Area:	5,626 sq. ft	(415 sq.m)	
Residence 101 does not include a private elevator lobby.			

Residence 201, 301, & 401

Living Area:	3,820 sq. ft	(355 sq.m)
Terrace:	650 sq. ft	(60 sq.m)
Total Area:	4,470 sq. ft	(415 sq.m)



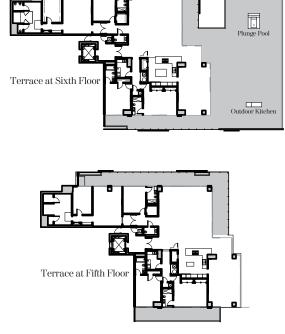
 \odot ______ \bigcirc | \bigcirc His Wardrobe Hers 10'-6" x 7'-4" 🗖 🗘 Tub Show Morning Bar Master Bathroom 15'-0" x 16'-0" His Frz. Ref. ---- \bigcirc A/C () Her Wardrobe 4"-6" x 13'-6" WH \models = = = = = Cl. Study 14'-9" x 11'-3" P.R. 6'-8" x 7'-0" \bigcirc Wine

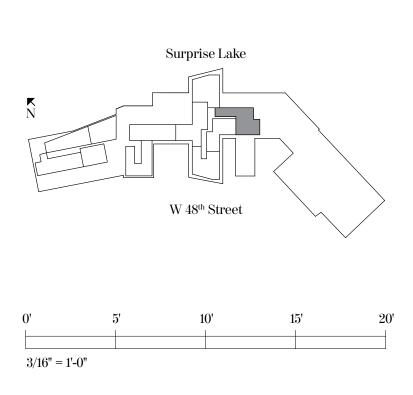


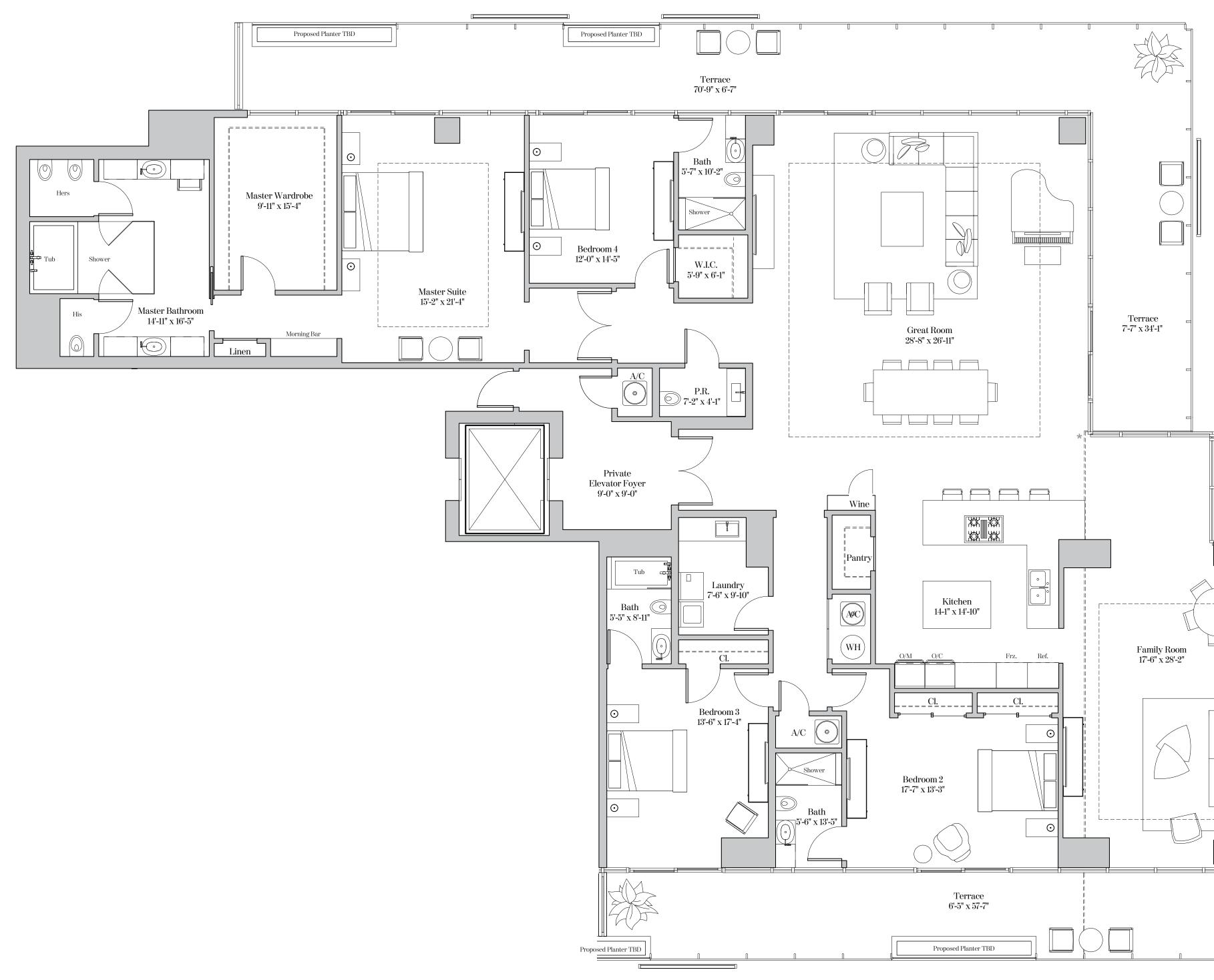


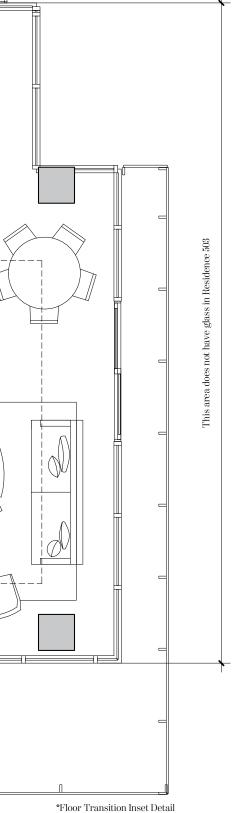
4 Bedrooms | 4.5 Bathrooms | Family Room

Residence 503 & 603 Ceiling height (Master, Great Rm & I Ceiling height (All Ot	Family Rm):		(3.05m) (2.74m)
Residence LPH03			
Ceiling height (Master, Great Rm & Family Rm):		11'-0"	(3.35m)
Ceiling height (All O	ther Areas):	10'-0"	(3.05m)
Residence 503			
Living Area:	4.226 sq. ft	(392 sg.)	n)
Terrace:	893 sq. ft		·
Total Area:	-	· -	
Residence 603			
Living Area:	4,321 sq. ft	(401 sq. 1	n)
Terrace:	3,155 sq. ft	(293 sq. 1	n)
Total Area:	7,476 sq. ft	(694 sq. 1	n)
Residence LPF	103		
Living Area:	4,321 sq. ft	(401 sq. 1	n)
Terrace:	935 sq. ft	(87 sq. 1	n)
Total Area:	5,256 sq. ft	(488 sq. 1	n)
╔╍┯╌┨╺╹┨			







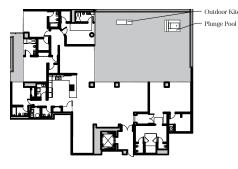




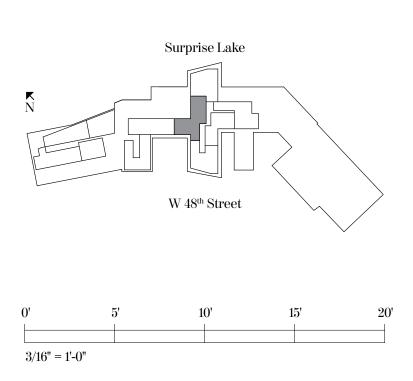
RESIDENCE TYPE H1

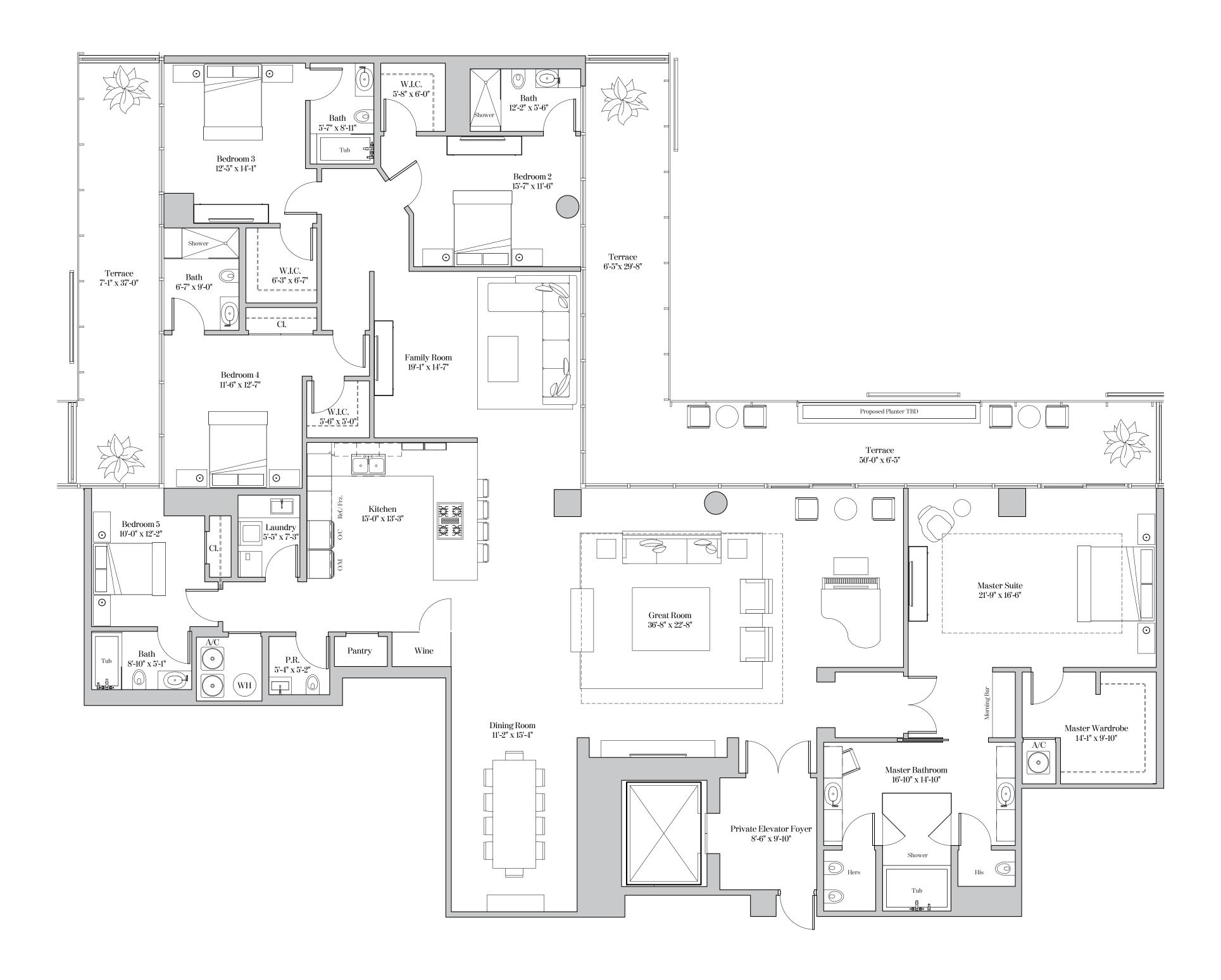
5 Bedrooms | 5.5 Bathrooms | Family Room

Residence 501 & 601			
Ceiling height (Master	• & Great Rm):	10'-0"	(3.05m)
Ceiling height (All Ot	her Areas):	9'-0"	(2.74m)
Residence LPH01			
Ceiling height (Master	• & Great Rm):	11'-0"	(3.35m)
Ceiling height (All Ot	her Areas):	10'-0"	(3.05m)
Residence 501			
Living Area:	4,150 sq. ft	(386 sq.	m)
Terrace:	1,951 sq. ft	(181 sq.	m)
Total Area:	6,101 sq. ft	(567 sq.)	m)
Residence 601 &	& LPH01		
Living Area:	4,151 sq. ft	(386 sq.	m)
Terrace:	655 sq. ft	(61 sq. 1	m)
Total Area:	4,806 sq. ft	(446 sq. 1	m)



Terrace at Fifth Floor

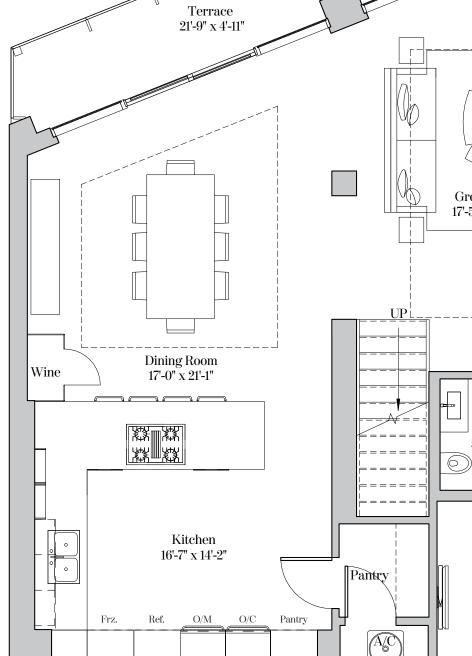






RESIDENCE TYPE L1-B 2 Bedrooms | 2.5 Bathrooms | Study

2 Bedrooms 2.5 Bathrooms Study				
Residence 125				
Ceiling height		10' 9"	(2.00m)	
(Bedrooms, Great Rm	& Dining Rm):	10'-2"	(3.09m)	
Ceiling height (All Ot	her Areas):	9'-2"	(2.79m)	
Residence 325				
Ceiling height First L	ovol			
(Great Rm & Dining F		10'-2"	(3.09m)	
Ceiling height First L (All Other Areas):	evel	9'-2"	(2.79m)	
Ceiling height Second (Master & Bedroom):		8'-9"	(2.67m)	
Ceiling height Second (All Other Areas):	l Level	7'-10"	(2.39m)	
Residence 125:				
Living Area:	2,664 sq. ft	(247 sq.	m)	
Terrace:	720 sq. ft		,	
Total Area:	3,384 sq. ft	(314 sq.	m)	
Residence 325:				
Living Area:	2,686 sq. ft	(249 sq.	m)	
Terrace:	386 sq. ft	(36 sq.	m)	
Total Area:	3,072 sq. ft	(285 sq.	m)	
	ace at First Floor Surprise Lake	Outdoor Kitchen		
Ň				

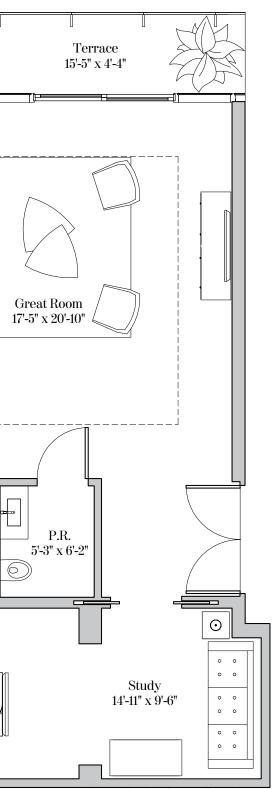


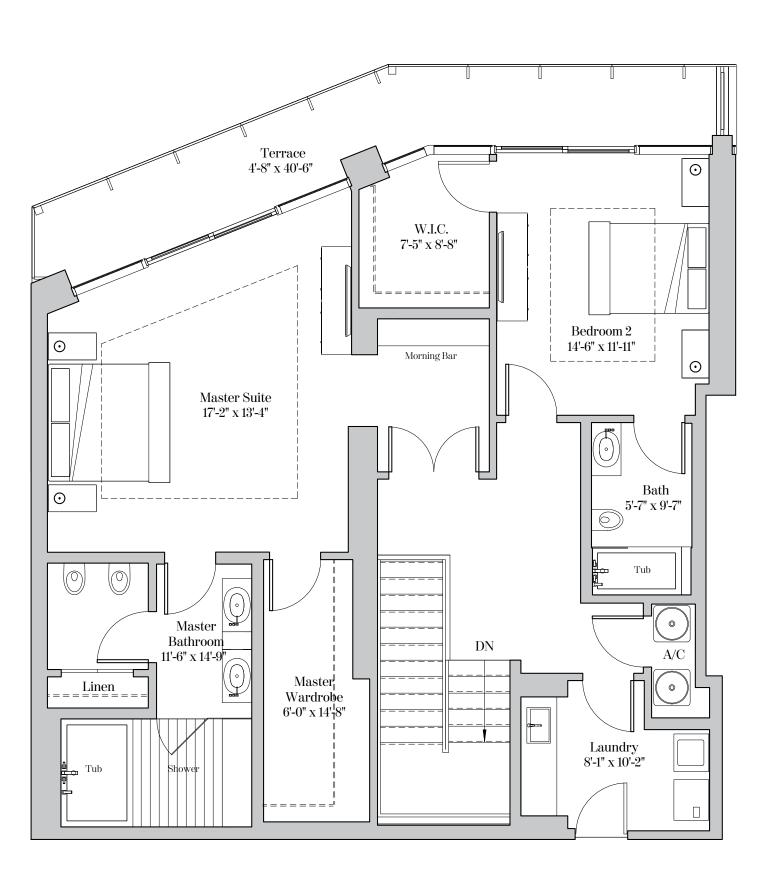
0' 5' 10' 3/16" = 1'-0"

W 48th Street

20'

15'



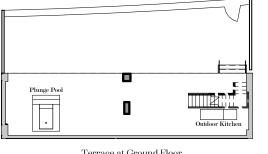




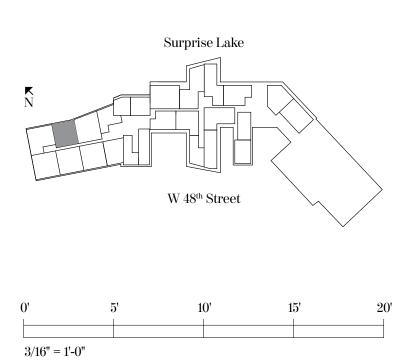
RESIDENCE TYPE L2-A 2 Bedrooms | 2.5 Bathrooms | Loft

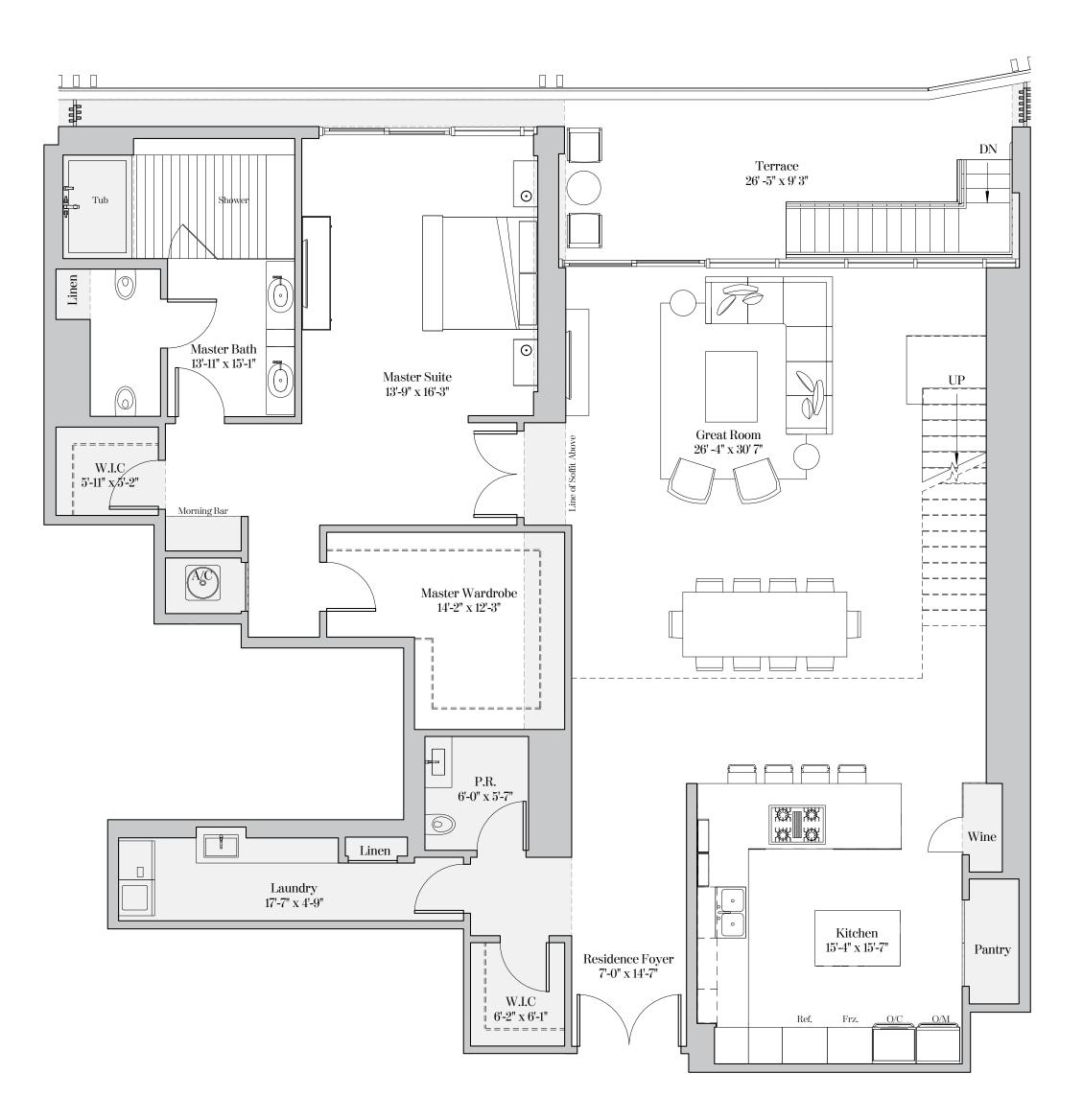
Residence 222			
Ceiling height (Great Room):	16'-0"	(4.88m)	
Ceiling height (All Other Areas):	8'-0"	(2.44m)	
Ceiling/Soffit height ([]):	7'-6"	(2.29m)	
Living Area: 2,878 sq. ft (267 sq. m)			

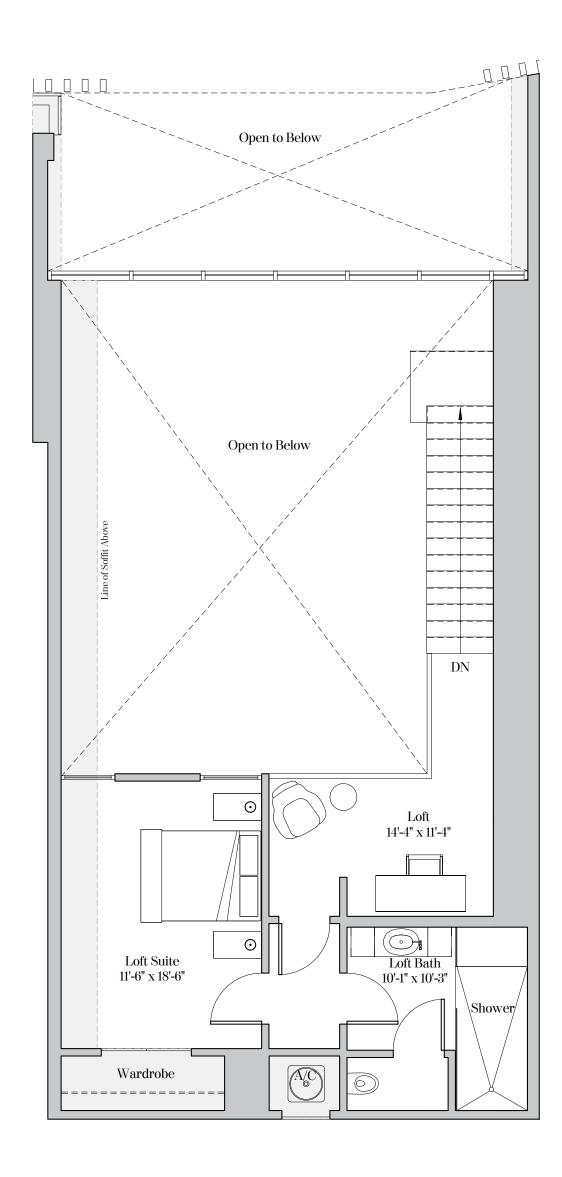
Living in eas	_ ,010 04110	(=0, 54.11)	
Terrace:	1,403 sq. ft	(130 sq.m)	
Total Area:	4,281 sq. ft	(398 sq.m)	



Terrace at Ground Floor (54'-3" x 26'-0")







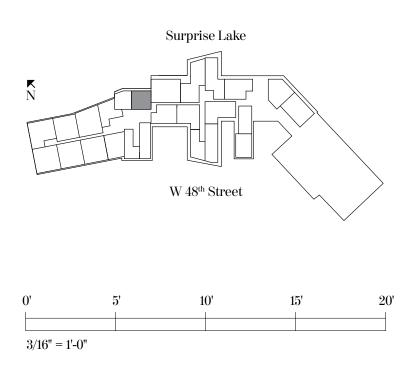


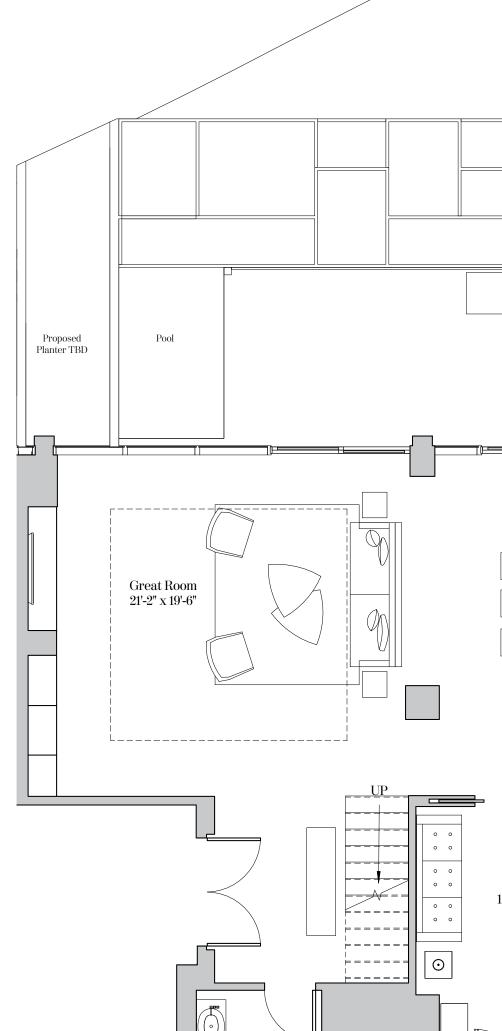
RESIDENCE TYPE L3-B1 3 Bedrooms | 3 Bathrooms | Study

Residence 126

Ceiling height (Master & Great Rm):	10'-2"	(3.09m)
Ceiling height (All Other Areas):	9'-2"	(2.74m)

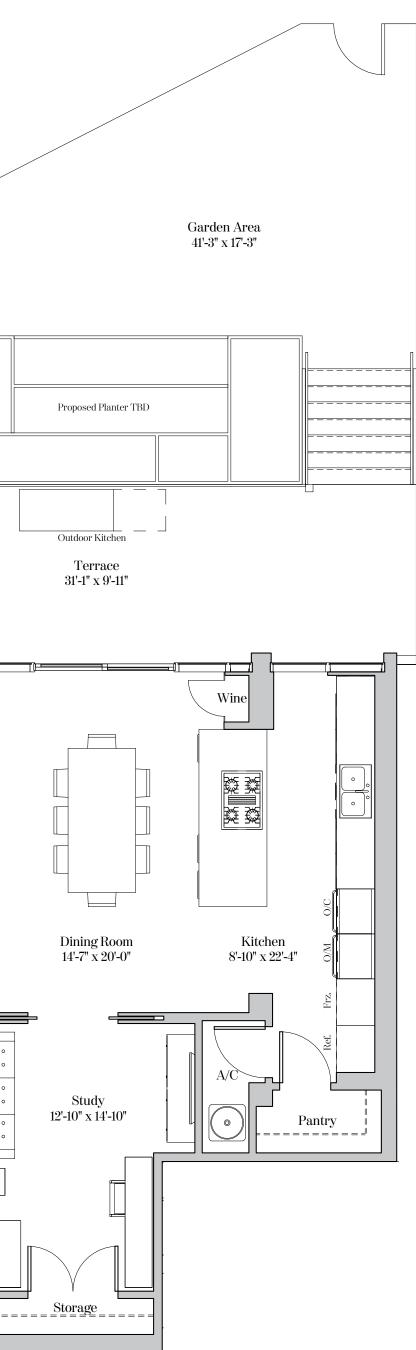
Living Area:	3,084 sq. ft	(287 sq.m)
Terrace:	1,025 sq. ft	(95 sq.m)
Total Area:	4,109 sq. ft	(382 sq.m)

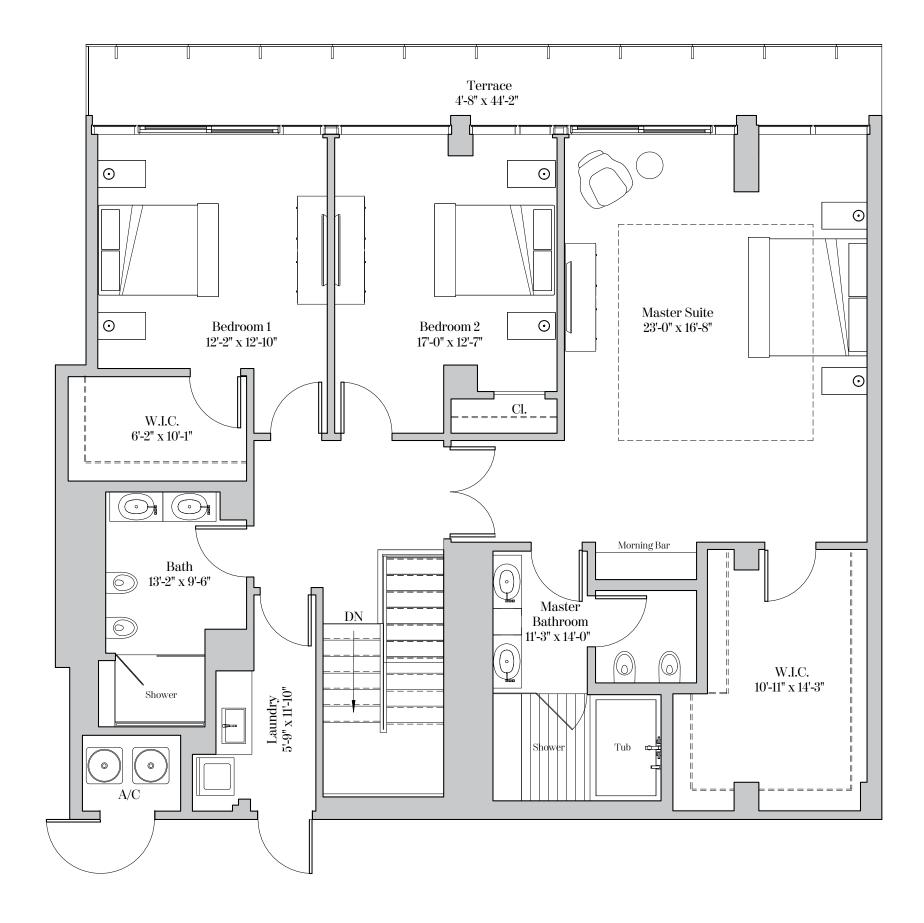




Bath 7'-0" x 13'-0"

Shower



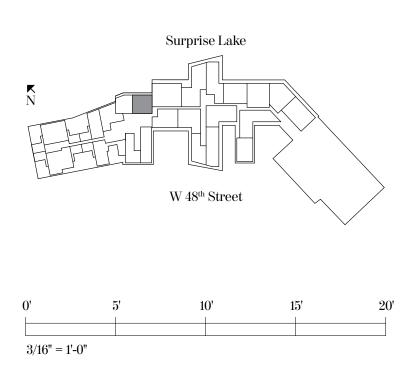


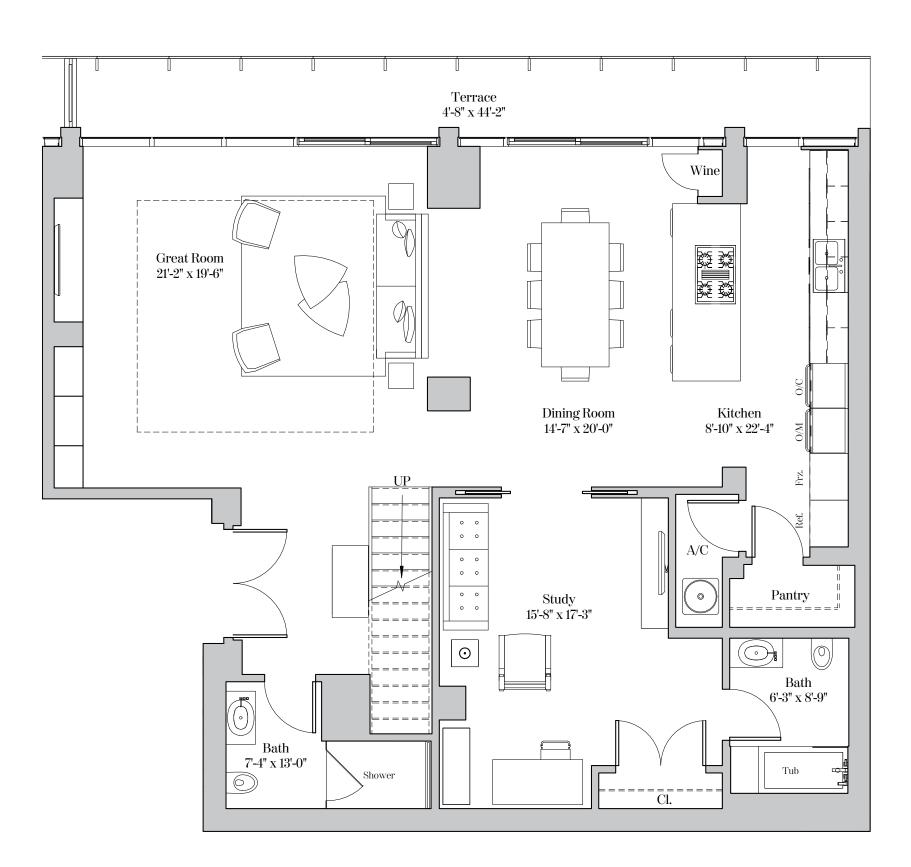


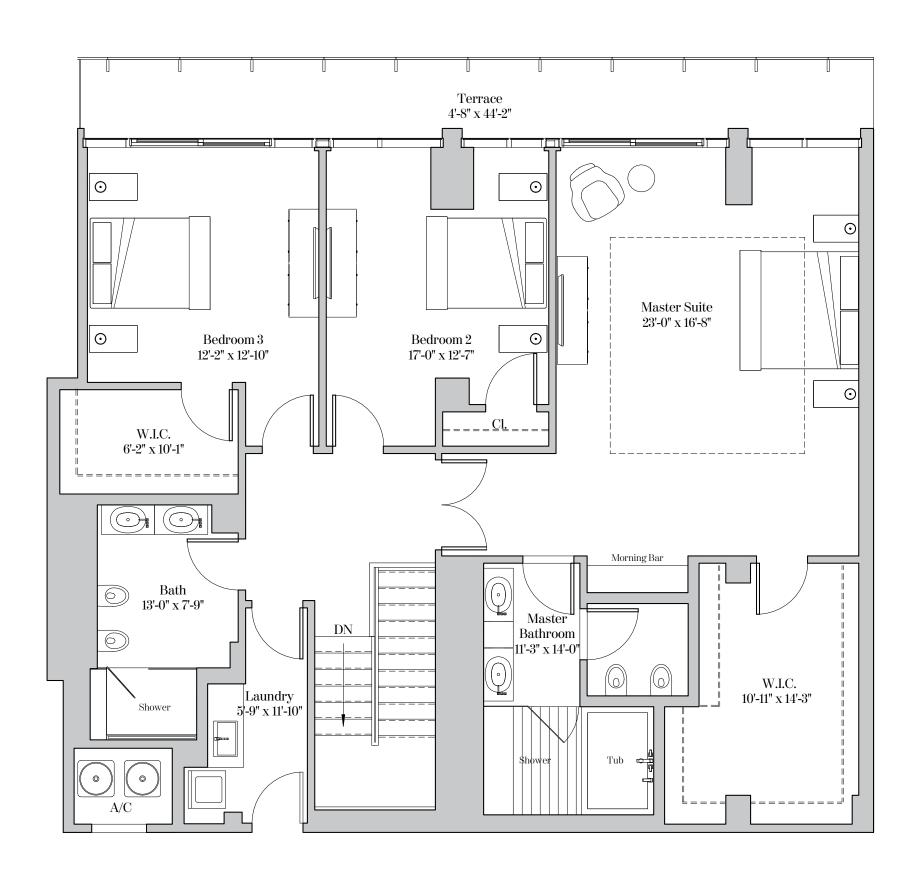
RESIDENCE TYPE L3-B2 3 Bedrooms | 4 Bathrooms | Study

Residence 326		
Ceiling height First Level (Great Rm):	10'-2"	(3.09m)
Ceiling height First Level (All Other Areas):	9'-2"	(2.74m)
Ceiling height Second Level (Master Suite):	8'-9"	(2.67m)
Ceiling height Second Level (All Other Areas):	7'-10"	(2.39m)

Living Area:	3,400 sq. ft	(316 sq.m)
Terrace:	394 sq. ft	(37 sq.m)
Total Area:	3,794 sq. ft	(352 sq.m)





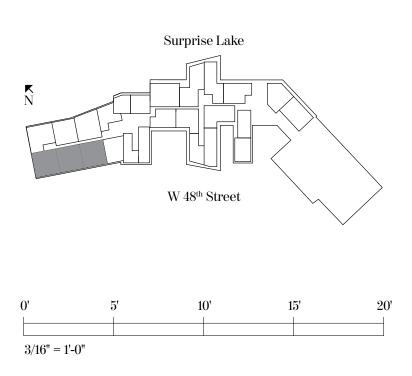




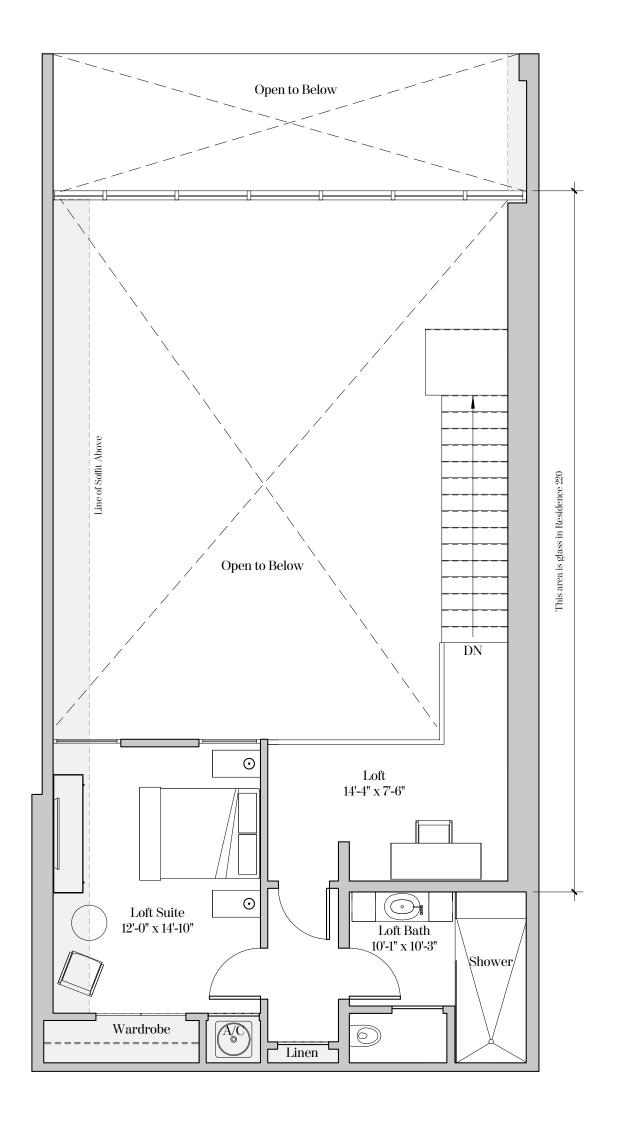
RESIDENCE TYPE L4-B 3 Bedrooms | 35 Bathrooms | Loft

3 Bedrooms	3.5 Bathrooms	Loft

Residence 218, 219, 220 & 319		
Ceiling height (Great Room):	16'-0"	(4.88m)
Ceiling height (All Other Areas):	8'-0"	(2.44m)
Ceiling/Soffit height ([[]]):	7'-6"	(2.29m)
Residence 218		
Living Area: 3,292 sq. ft	(306 sq.	m)
Terrace: 333 sq. ft	(31 sq.	m)
Total Area: 3,625 sq. ft	(337 sq.	m)
Residence 219		
Living Area: 3,275 sq. ft	(304 sq.	m)
Terrace: 264 sq. ft	(25 sq.	m)
Total Area: 3,539 sq. ft	(329 sq.	m)
Residence 220		
Living Area: 3,342 sq. ft	(310 sq.	m)
Terrace: 332 sq. ft	(31 sq.	m)
Total Area: 3,674 sq. ft	(341 sq.	m)
Residence 319		
Living Area: 3,304 sq. ft	(307 sq.	m)
Terrace: 325 sq. ft	(30 sq.	m)
Total Area: 3,629 sq. ft	(337 sq.	m)





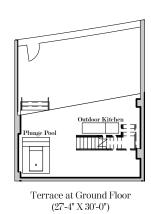


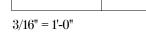


RESIDENCE TYPE L5-B 3 Bedrooms | 3.5 Bathrooms | Loft

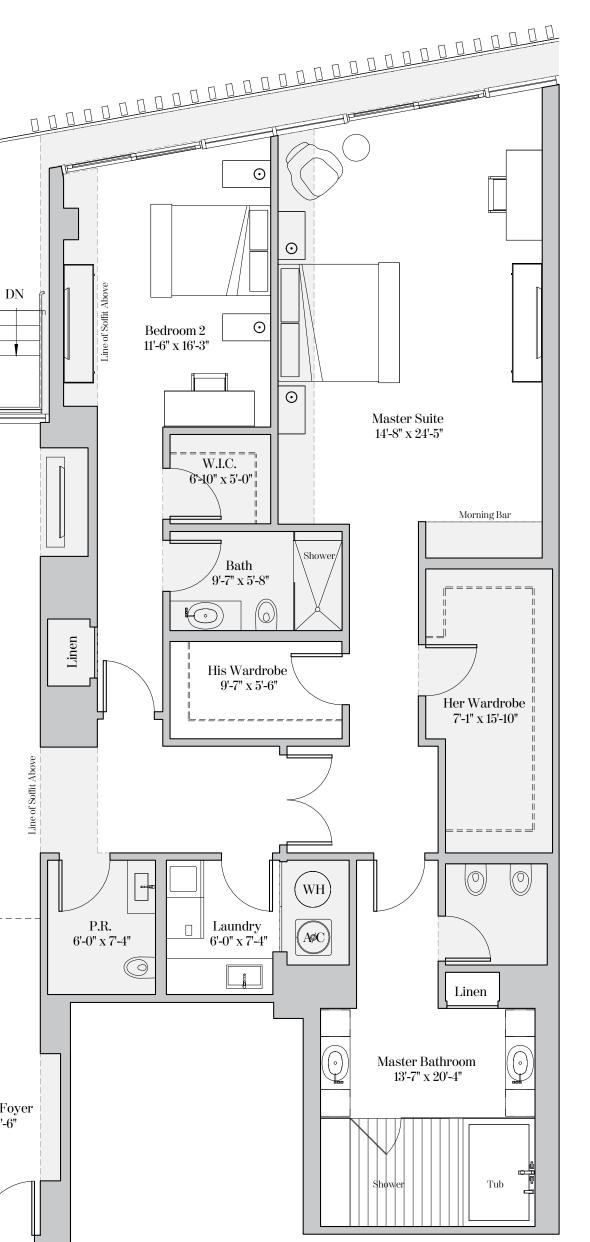
Residence 22316'-0"Ceiling height (Great Room):16'-0"Ceiling height (All Other Areas):8'-0"Ceiling/Soffit height (____):7'-6"(2.29m)

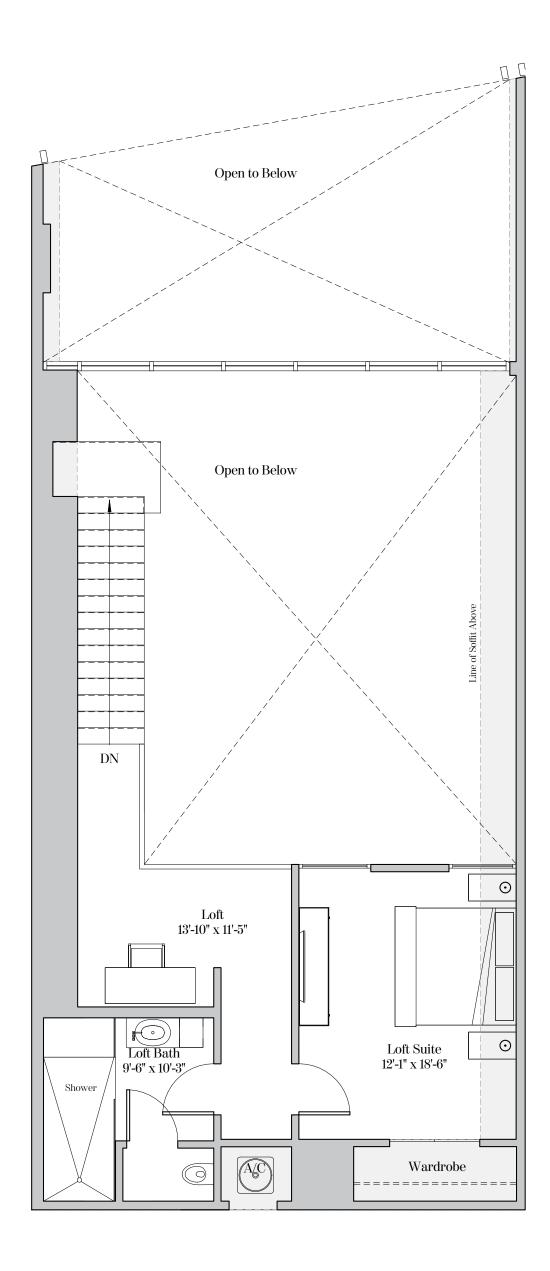
Living Area:	3,295 sq. ft	(306 sq.m)
Terrace:	1,004 sq. ft	(93 sq.m)
Total Area:	4,299 sq. ft	(399 sq.m)





Terrace 26'-6" x 15'-2" _____ -----R UP VO Great Room 20'-4" x 30'-7" . _ _ _ _ _ ------------_____ ------Wine Residence Foyer 7'-0" x 14'-6" Pantry Kitchen 15'-4" x 15'-7" O/M O/C Frz. Ref.










RESIDENCE TYPE E6 3 Bedrooms | 3.5 Bathrooms | Study

Residence 106, 206 & Ceiling height (Master Ceiling height (All Of	r & Great Rm):		(3.35m) (3.05m)
Residence 106			
Living Area:	3,462 sq. ft	(322 sq.	m)
Terrace:	989 sq. ft	(92 sq.	m)
Total Area:	4,451 sq. ft	(414 sq.	m)
Residence 106 does not	t include a private ele	vator lobby.	
Residence 206 Living Area:	3,543 sq. ft	(329 sq.	m)
Terrace:	383 sq. ft	` 1	<i>,</i>
Total Area:	3,926 sq. ft		
Residence 306	2549 ag ft	(220. a a	
Living Area:	· •	` 1	<i>,</i>
Terrace:	1		
Total Area:	3,857 sq. ft	(358 sq.	m)











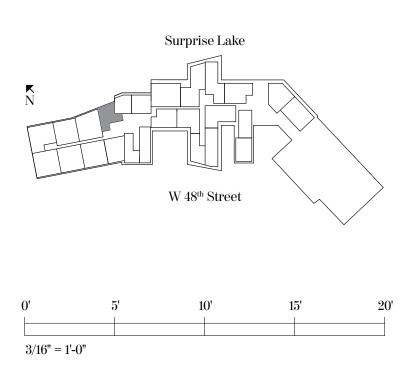


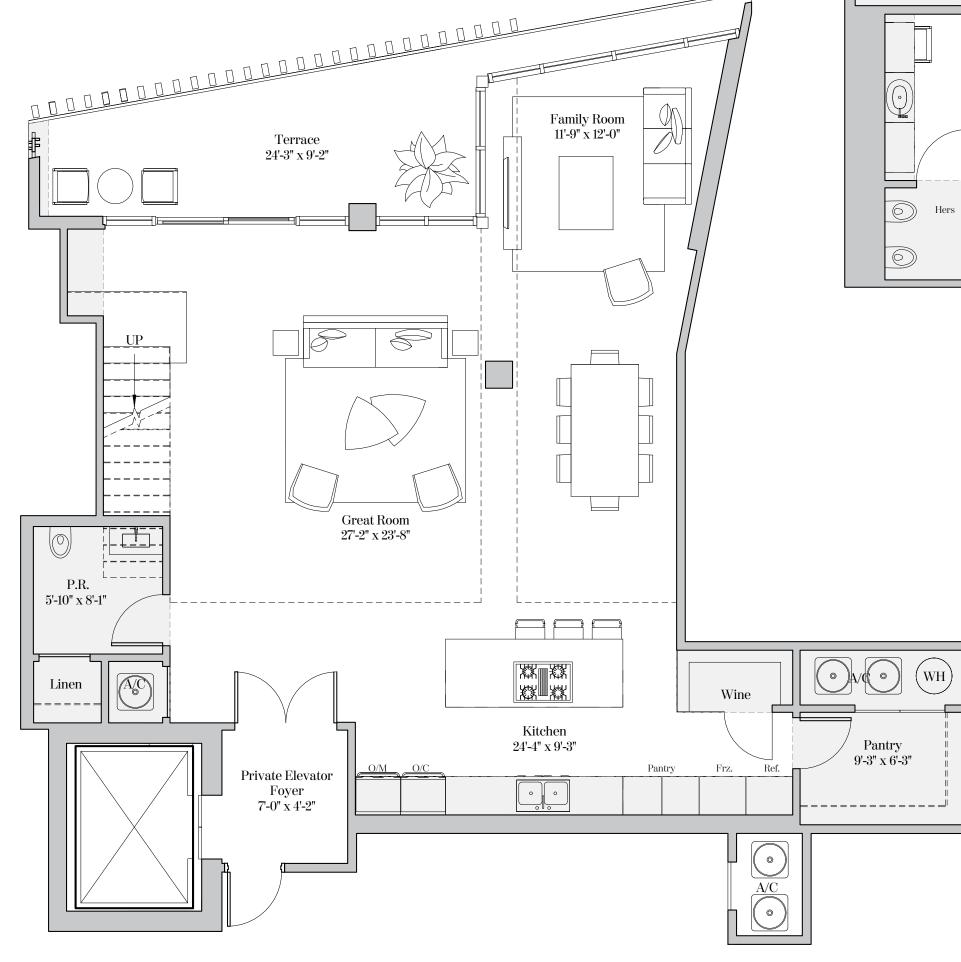
RESIDENCE TYPE L7-B 3 Bedrooms | 3.5 Bathrooms | Family

Residence 224

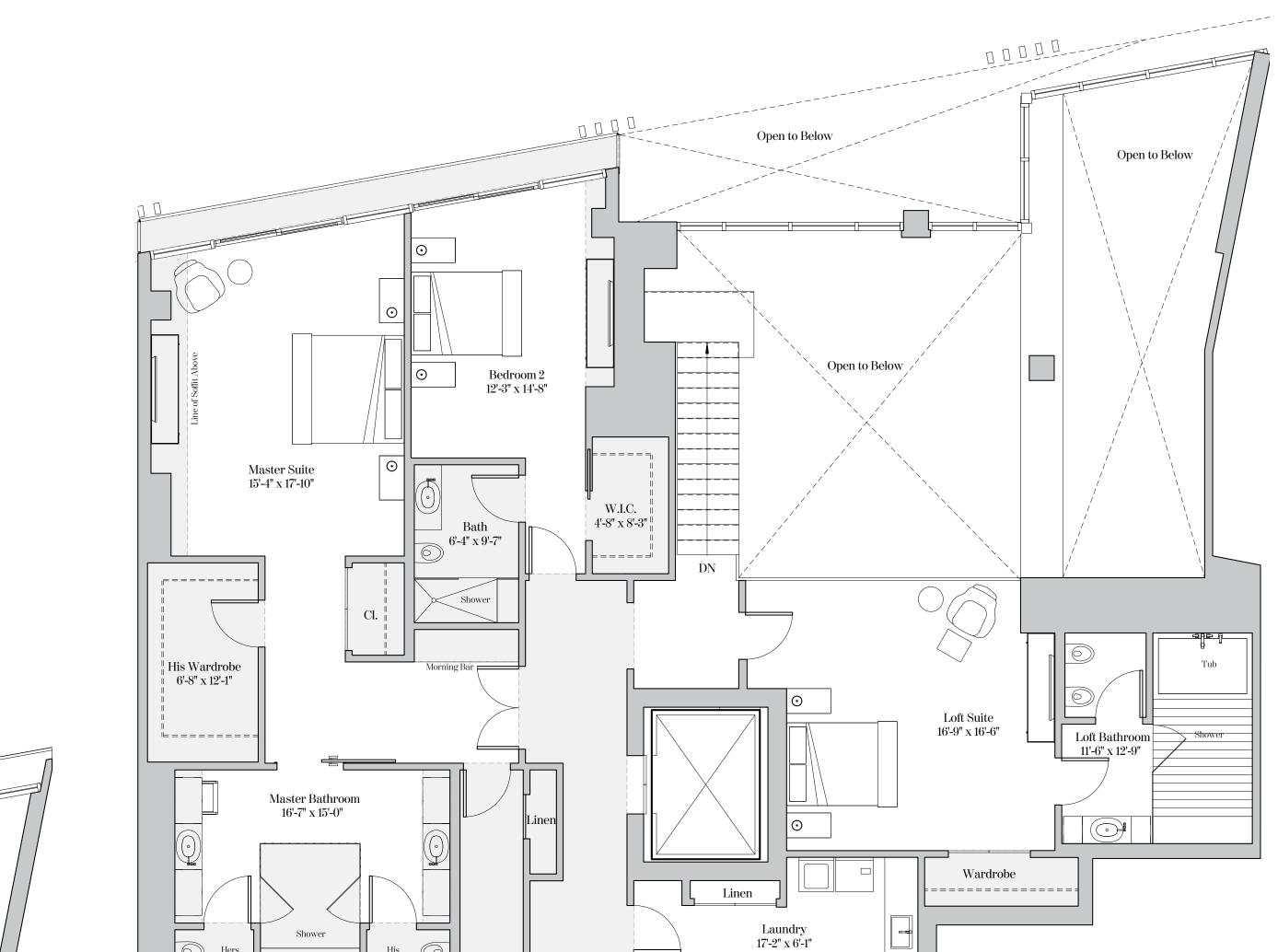
Ceiling height (Great Rm & Family Rm):	16'-0"	(4.88m)
Ceiling height (All Other Areas):	8'-0"	(2.44m)
Ceiling/Soffit height ([]]]):	7'-6"	(2.29m)

Living Area:	3,778 sq. ft	(351 sq.m)
Terrace:	188 sq. ft	(17 sq.m)
Total Area:	3,966 sq. ft	(368 sq.m)





LIONHEART CAPITAL



Shower

Tub

Line of Soffit Above

Her Wardrobe 8'-9" x 16'-6"

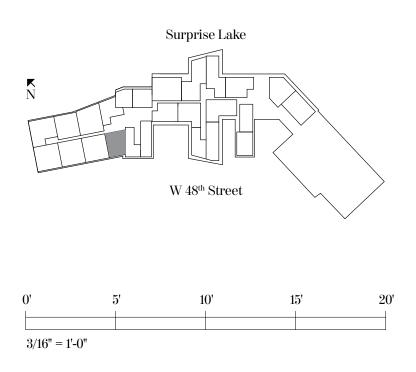
L_____

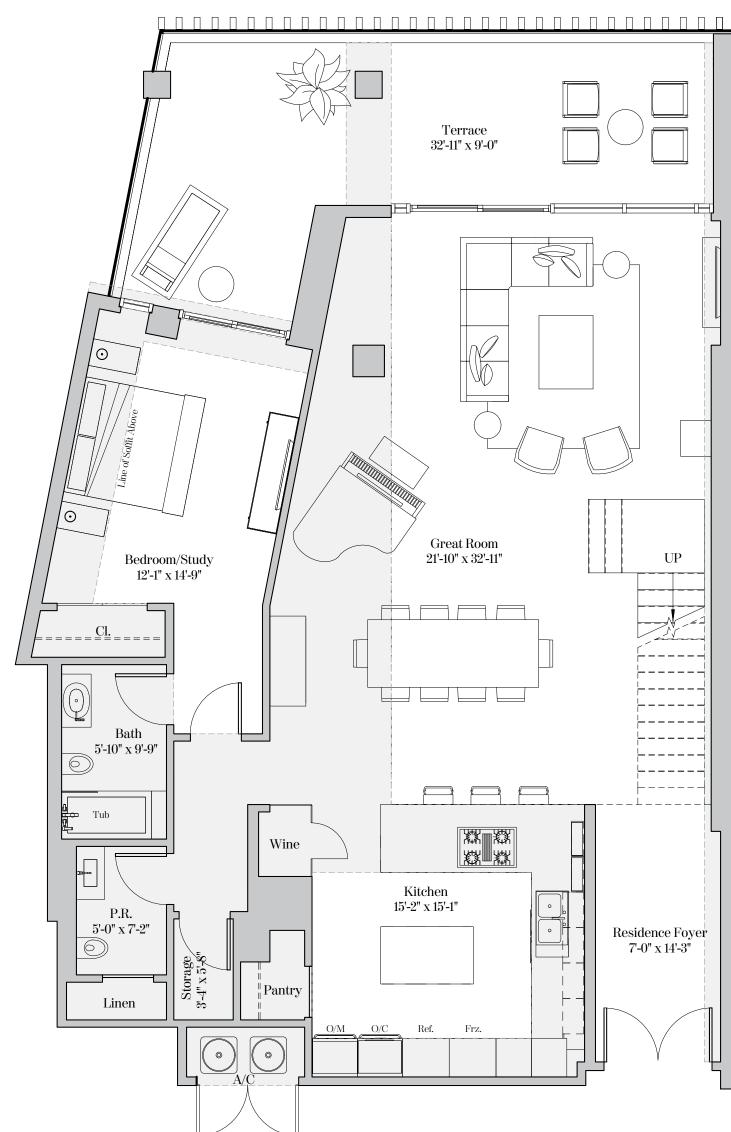


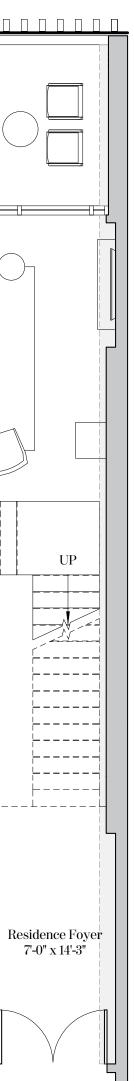
RESIDENCE TYPE L8-C 4 Bedrooms | 4.5 Bathrooms | Family Room

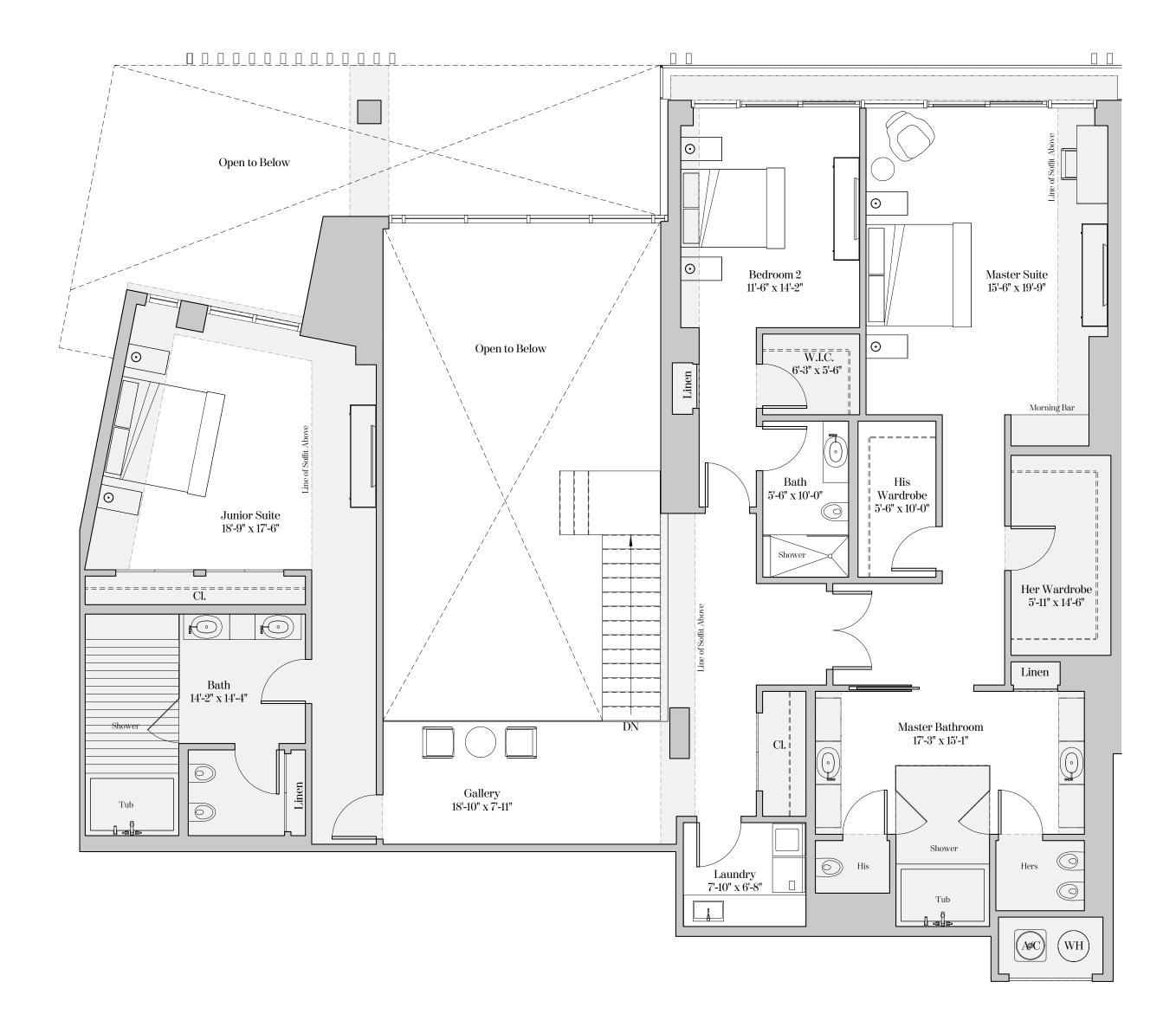
Residence 217		
Ceiling height (Great Room):	16'-0"	(4.88m)
Ceiling height (All Other Areas):	8'-0"	(2.44m)
Ceiling/Soffit height ([]):	7'-6"	(2.29m)
Living Area: 4.033 sq.ft	(375 so)	m)

Living Area.	4,055 SQ. II	(ərə sq. m)
Terrace:	458 sq. ft	(43 sq.m)
Total Area:	4,491 sq. ft	(417 sq.m)









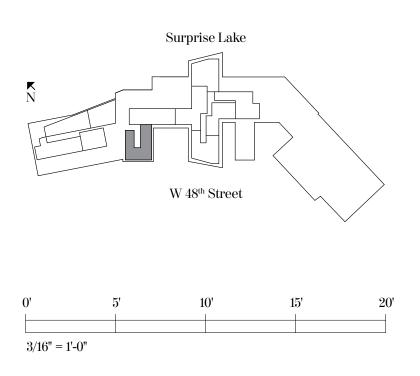


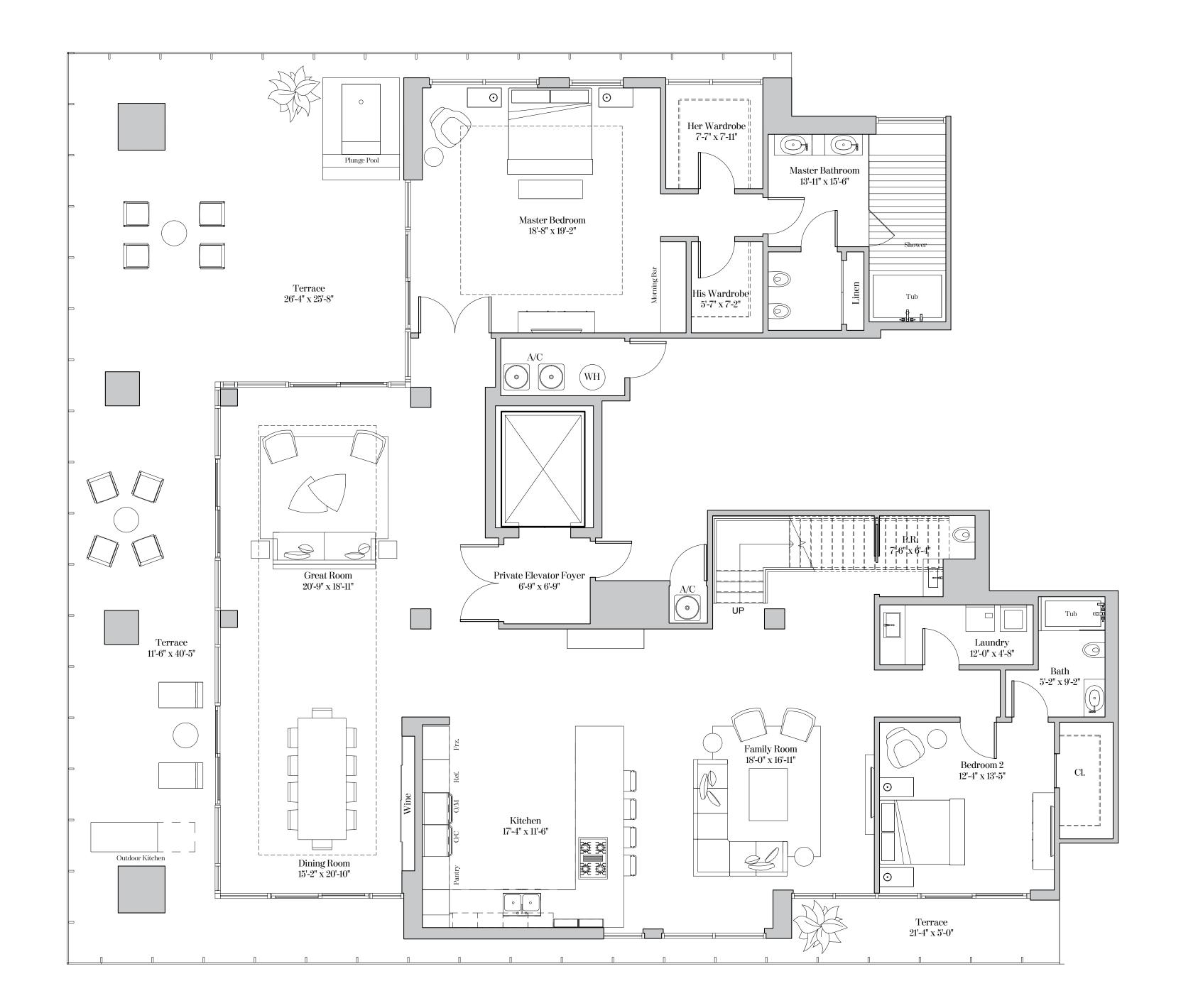
RESIDENCE TYPE PH2 4 Bedrooms | 4.5 Bathrooms | Family Room

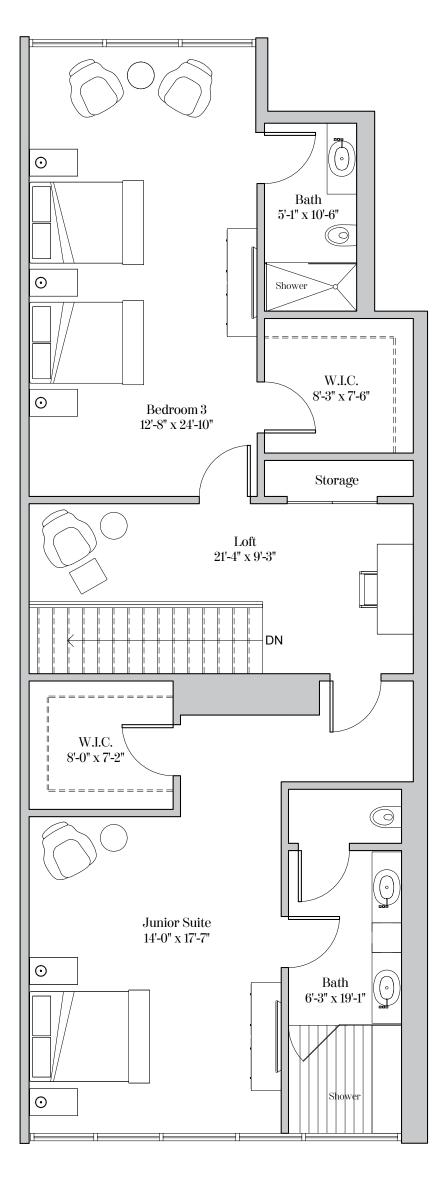
Residence PH16

Ceiling height (Master & Great Rm):	9'-8"	(2.95m)
Ceiling height (All Other Areas):	8'-8"	(2.64m)

Living Area:	4,387 sq. ft	(408 sq.m)
Terrace:	1,475 sq. ft	(137 sq.m)
Total Area:	5,862 sq. ft	(544 sq.m)



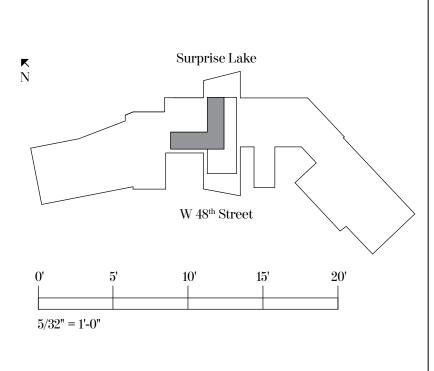




Ê THE RITZ-CARLTON RESIDENCES® Miami Beach

RESIDENCE TYPE PH3 4 Bedrooms | 4.5 Bathrooms | Library | Family Room

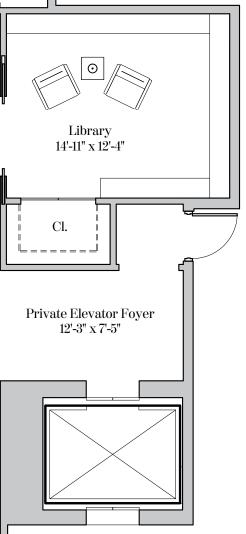
Residence PH01			
Ceiling height:		13'-6"	(4.11m)
Living Area:	5,936 sq. ft	(551 sq	m)
Terrace:	3,930 sq. ft 4,408 sq. ft	(409 sq.	<i>,</i>
Total Area:	4,400 sq. ft 10,344 sq. ft	(961 sq.	<i>,</i>
	10,011 54.10	(001.54)

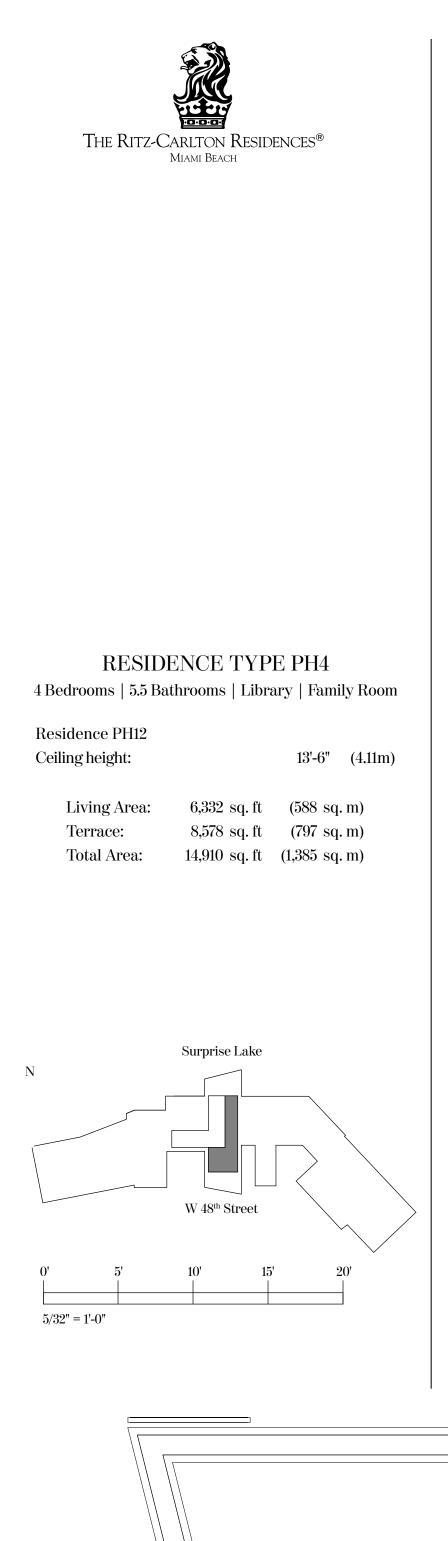


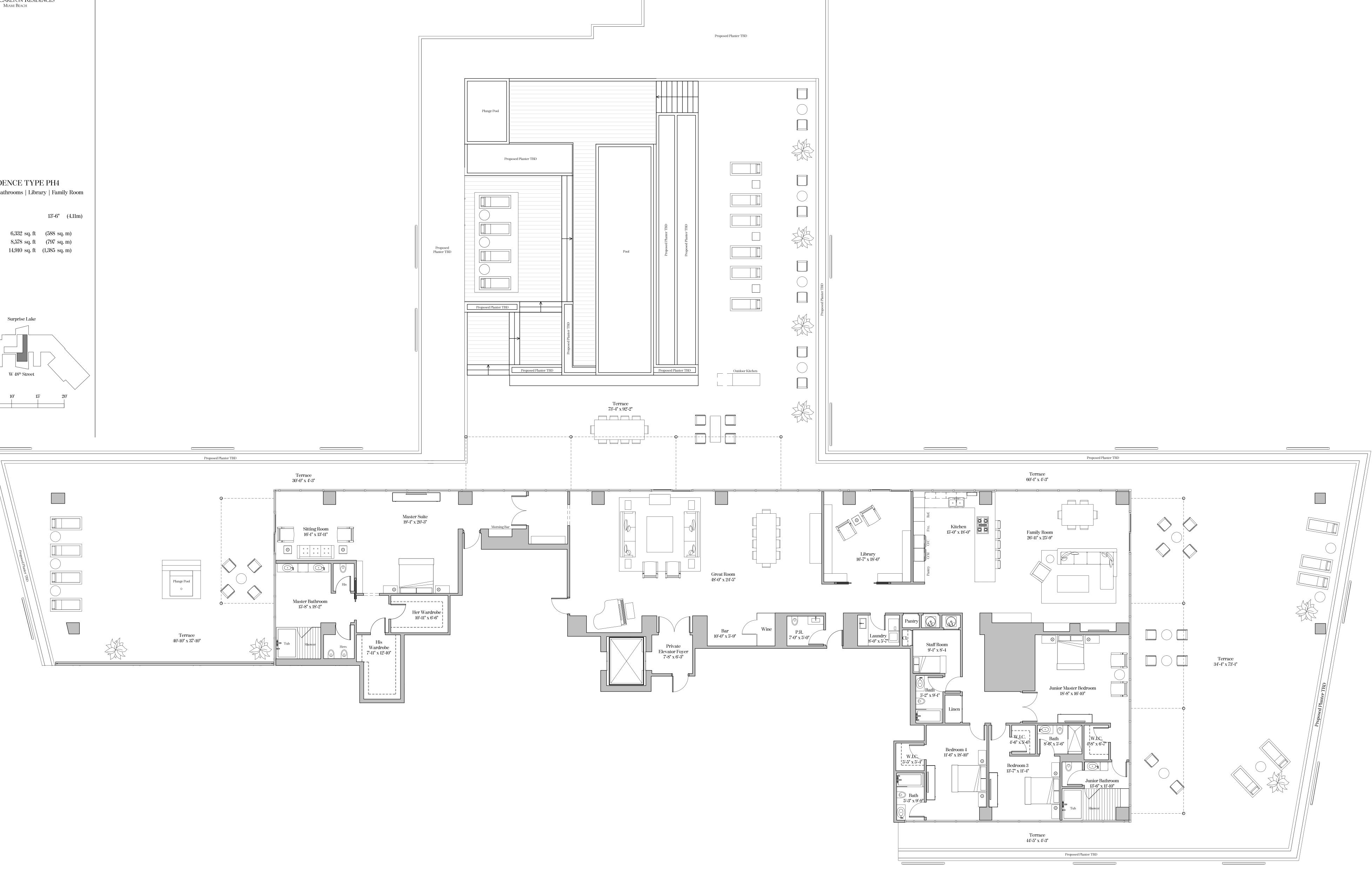










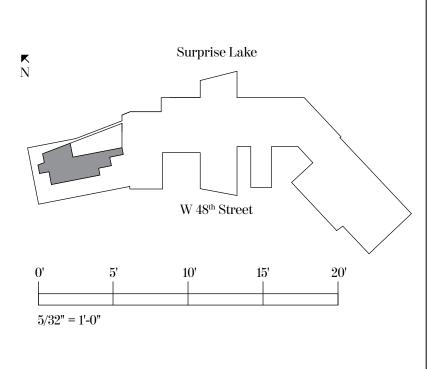


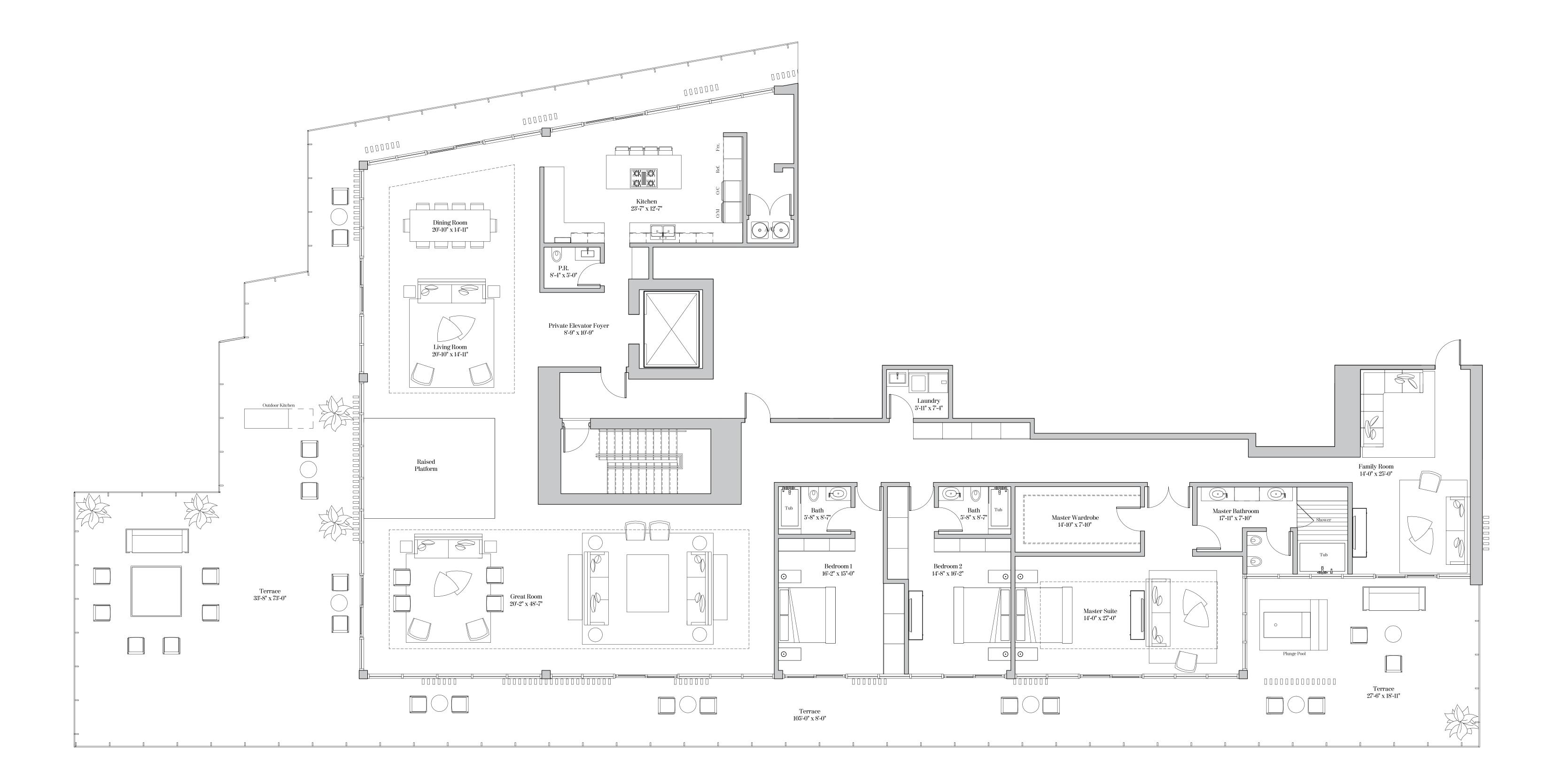


RESIDENCE TYPE PH5 3 Bedrooms | 3.5 Bathrooms | Family Room

Residence PH21		
Ceiling height (Master & Great Rm):	11'-6"	(3.51m)
Ceiling height (All Other Areas):	10'-6"	(3.20m)

Living Area:	4,849 sq. ft	(451 sq.m)
Terrace:	3,198 sq. ft	(297 sq.m)
Total Area:	8,047 sq. ft	(748 sq.m)







RESIDENCE TYPE PH6 3 Bedrooms | 3.5 Bathrooms | Family Room

Residence PH24

Ceiling height (Master	& Great Rm):	11'-6"	(3.51m)
Ceiling height (All Other Areas):		10'-6"	(3.20m)
Living Area	1553 sa ft	(A23 sa	m)

Living Area.	4,000 SQ. II	(420 Sq. III)
Terrace:	1,036 sq. ft	(96 sq.m)
Total Area:	5,589 sq. ft	(519 sq.m)

